

Washington State Ferries 2040 Long Range Plan

Executive Advisory Group

Assistant Secretary Amy Scarton, WSF Stephanie Cirkovich, WSF Community Services and Planning Director Ray Deardorf, WSF Senior Planning Manager

September 13, 2017

Agenda

- Welcome
- Background and Long Range Plan overview
 - System overview
 - Long Range Plan background
 - Progress report
 - 2040 plan requirements
 - Stakeholder engagement
- Review consultant scope of work
- Discussion & next steps

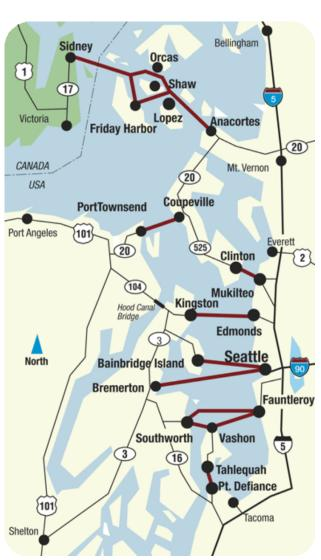
Washington State Ferries Overview

The largest ferry system in the U.S.

 Third largest transit system in Washington State

One of the largest auto ferry systems in the world

- 23 auto-passenger ferries
- 10 routes serving 20 terminals
- 24.2 million annual riders
- 10.5 million annual vehicles
- 450 sailings per day
- 1,800 employees



Long Range Plan Background

WSF Plan Date	Horizon	Emphasis
1999	2015	Expanding the system
2009	2030	 Maximize use of existing resources
2019	2040	Scoping process underway

In 2007, the legislature directed WSF to develop Long Range Plan with emphasis on maximizing existing resources by:

- Identifying adaptive management strategies
- Proposing a capital program for vessel replacement
- Adopting new level of service standards

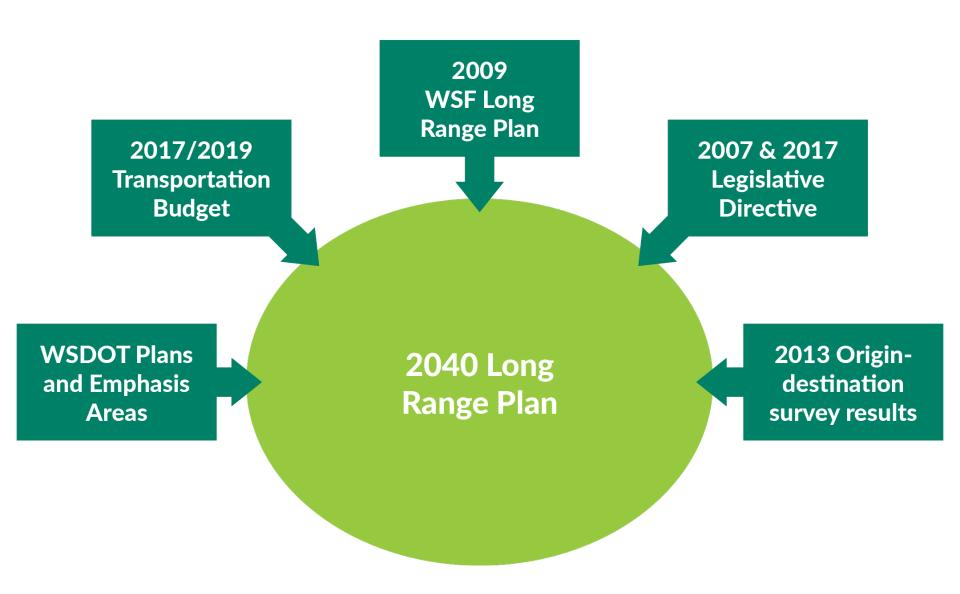
Progress Report

2009 Long Range Plan presented a vision for the future of the ferry system. What we have accomplished:

- Studied and implemented vehicle reservation systems
- Improved customer web experience for easier trip planning
- Building Mukilteo and Colman Dock ferry terminals
- Implemented pricing strategies to maximize use of vehicles space
- Built new vessels



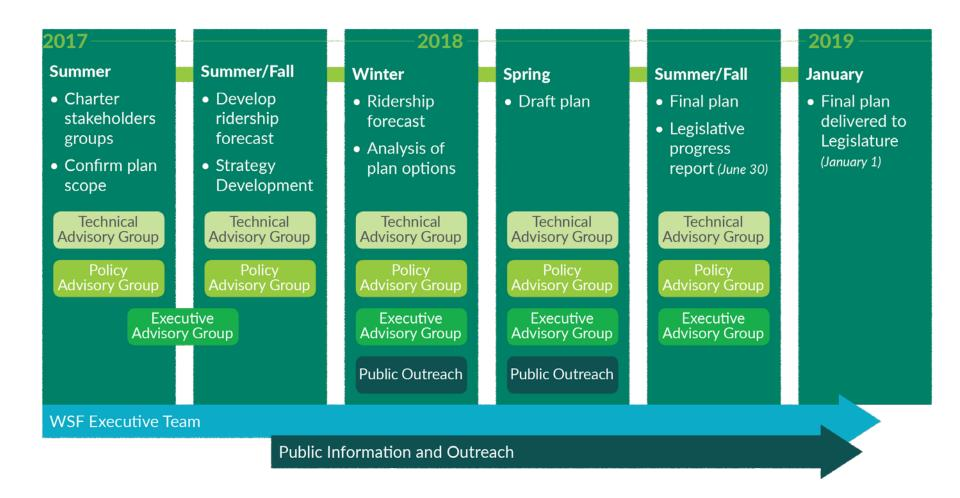
What is required in the 2040 plan?



Stakeholder Engagement



Timeline





Look ahead

- WSF finalizes plan scope and hires consultant
- Next TAG/PAG meetings: September 21
- Next EAG meeting: December