

Publications Transmittal

Transmittal Number	Date
PT 12-035	March 2012
Publication Distribution	
To: Utilities Manual holders	
Publication Title	Publication Number
Utilities Manual – March 2012	M 22-87.03
Originating Organization	
HQ Design Office – Utilities, Railroads, and Agreements Section	

Remarks and Instructions

What's changed in the Utilities Manual for 2012?

The *Utilities Manual* has undergone the following revisions for March 2012:

Chapter 1 – Utility Accommodation

- FHWA environmental requirements have been included.
- A matrix has been added to simplify determination of approval authority.
- Geotech review for trenchless construction over 36 inches has become an added requirement.
- The number of utility marking conventions has increased to reflect the current utility industry standards.
- A separate diagram for trench construction has been included for use when an open cut of the asphalt is not involved.

Chapter 2 – Utility Agreements

Revisions reflect the standard forms now available for region use. The reduction of required transmittal forms, the changes in the way agreement numbers are assigned (i.e., switching to an auto-generated numbering system), and the implementation of the ART system have modified agreement processing, including a streamlined process for amendments to standard form agreements.

Appendix B – Utility Forms and Documents

New or revised forms/documents include: the Agreement Review Transmittal; Utility Permit/Franchise Application, with the General Provisions and the associated Special Provisions; and the Acceptance of Assignment. The Limited Access Encroachment Justification Questionnaire has been redesigned for use with Utilities and Access Breaks, and several Utility Construction Standard Form Agreements have been added. Trench cut diagrams have also been included for use in Permits and Franchise packages.

HQ Design Office Signature

/s/ Ahmer Nizam

Remove/Insert instructions for those who maintain a printed manual:

CHAPTER	REMOVE PAGES	INSERT PAGES
Title page	i – ii	i – ii
Contents	v – viii	v – viii
1 Utility Accommodation	1-1 – 1-100	1-1 – 1-100
2 Utility Agreements	2-1 – 2-24	2-1 – 2-24
Appendix B Utility Forms and Documents	B-1 – B-98	B-1 – B-118

Revision marks

- A new date appears on the footer of each page that has changes.
- Revision marks (underlines/sidebars) are used as a convenience to show what has changed.
- When a chapter is completely rewritten, no revision marks are applied.

Need more information?

Contact the WSDOT HQ Utilities, Railroads, and Agreement Section – Utilities Unit:
*\text{\text{\text{www.wsdot.wa.gov/utilities/}}}

To get the latest information on individual publications, please sign up for e-mail updates at: www.wsdot.wa.gov/publications/manuals/



TECHNICAL MANUAL

Utilities Manual

M 22-87.03

March 2012

Americans with Disabilities Act (ADA) Information

Materials can be provided in alternative formats (large print, Braille, cassette tape, or computer disk) for people with disabilities by calling the Office of Equal Opportunity (OEO) at 360-705-7097. Persons who are deaf or hard of hearing may contact OEO through the Washington Relay Service at 7-1-1.

Title VI Notice to Public

It is Washington State Department of Transportation (WSDOT) policy to ensure that no person shall, on the grounds of race, color, national origin, or sex, as provided by Title VI of the Civil Rights Act of 1964, be excluded from participation in, be denied the benefits of, or be otherwise discriminated against under any of its federally funded programs and activities. Any person who believes his/her Title VI protection has been violated may file a complaint with WSDOT's Office of Equal Opportunity (OEO). For Title VI complaint forms and advice, please contact OEO's Title VI Coordinator at 360-705-7098 or 509-324-6018.

To get the latest information on WSDOT administrative and engineering manuals, sign up for e-mail updates for individual manuals at: www.wsdot.wa.gov/publications/manuals

Washington State Department of Transportation Administrative and Engineering Publications PO Box 47304 Olympia, WA 98504-7304

Phone: 360-705-7430

E-mail: engrpubs@wsdot.wa.gov

Internet: www.wsdot.wa.gov/publications/manuals

Contents

Chapter 1	1 14:1:4.7	Accommodation	1.1
Chapter 1		Accommodationstration and General Information	
100	100.01		
	100.01	Utility Accommodation Program Purpose	
		Types of Utility Accommodation Documents	
	100.03	Installation Categories	
	100.04	Utility Classification Criteria	
	100.05	Accommodation Documents: Management and Administration	
	100.06	Approval Authority	
110	100.07	Accommodation Process and Procedure	
110		Requirements	
	110.01	Accommodation Application Requirements	1-21
	110.02	Franchise Consolidation and Franchise Renewal Process and	1 00
	440.00	Requirements	
	110.03	Fees and Reimbursable Accounts	
	110.04	Sureties	
	110.05	Local, State, or Federal Agencies	
120	-	Installation Requirements	
	120.01	Hearings	
	120.02	City Streets as Part of State Highways	
	120.03	Annexations and Route Jurisdiction Transfers	1-38
	120.04	Pipelines	
	120.05	Storm Drainage and Hydraulics	
	120.06	Open Cuts and Trenching	1-53
	120.07	Bridges and Structures	1-58
	120.08	Scenic Classification Policy	1-68
	120.09	Control Zone	
	120.10	Joint-Use and Future-Use Utilities	
	120.11	Access Control	
	120.12	Environmental Considerations	1-74
	120.13	Utility Maintenance	1-76
	120.14	Variances: Types, Treatment, and Approval	1-77
	120.15	Casing, Conduit, Innerduct, and Encasement	1-82
130	Post-Ap	proval Administration	1-85
	130.01	Addenda to Approved Accommodation Documents	1-85
	130.02	Extension of Installation Time	1-89
	130.03	As-Builts: Record Drawings	1-90
	130.04	Penalties	1-90
	130.05	Utility Transfer of Ownership – Acceptance of Assignment	1-91
	130.06	Abandoned, Deactivated, or Disconnected Utilities	
	130.07	Undocumented Utility Installations	
	130.08	Turnback Areas and Construction Permits	
	130.09	Compliance Reviews	

Chapter 2	Utility Agreements 2-1 200.01 General 2-1				
	200.02	Utility Property Rights			
	200.03	Preliminary Engineering Agreements			
	200.04	Construction Agreements	2-14		
Chapter 3	Railro	ads	3-1		
	300.01	General			
	300.02	Responsibilities			
	300.03	Railroad Requirements			
	300.04	Railroad Crossings	3-4		
Chapter 4	Servic	ce Agreements	4-1		
	400.01	General			
	400.02	Agreement Number	4-2		
	400.03	Agreement Authorization	4-2		
	400.04	Distribution of Agreement	4-2		
Chapter 5	Gover	nment Agencies: State, Federal, Tribal, and			
	Other	Entities	5-1		
	500.01	General	5-1		
	500.02	State Agencies	5-1		
	500.03	Federal Agencies.	5-2		
	500.04	Tribal Authorities	5-8		
	500.05	Railroad Companies	5-9		
Chapter 6	Projec	ct Delivery and Utility Relocation	6-1		
	600.01	General	6-1		
	600.02	Schedules, Goals, and Strategies			
	600.03	Early Utility Identification			
	600.04	Coordination, Cooperation, and Communication	6-3		
	600.05	Roles and Responsibilities			
	600.06	Cost Responsibility and Recovery	6-6		
	600.07	Coordination Milestones			
	600.08	Project Initiation: Project Design Notification			
	600.09	Geometric Review (30%)			
	600.10	Subsurface Utility Engineering (SUE)			
	600.11	Preliminary Engineering Agreements			
	600.12	General Plans Review (60%)			
	600.13	Preliminary Contract Review (90%)			
	600.14	Preadvertisement			
	600.15	Design/Construction Utility Relocation Facilitation			
	600.16	Project Award and Construction			
	600.17	Developer Projects and Utility Relocation	6-29		

Chapter 7	Inspection			
	700.01 General			
	700.02		diction and Authority	
	700.03		fic Control and Safety	
	700.04		ed Facilities	
	700.05		veground Facilities	
	700.06		Bridge Attachments.	
	700.07		ronmental Requirements	
	700.08		munication With Others	
	700.09	Doci	umentation	
Chapter 8	Reimb	urse	ment	
	800.01		eral	
	800.02	Utili	ty Accommodation Reimbursement Policy	8-1
Chapter 9	Control Zone Guidelines			
	900.01	Gene	eral	9 - 1
	900.02	Rule	S	9-2
	900.03	Cont	trol Zone Objectives	9-2
	900.04	Defi	nitions	9-2
	900.05	App	lication	9-3
	900.06	Cont	trol Zone Distance Criteria	9-4
	900.07	Reco	overy Area	9 -7
	900.08	Sam	ple Control Zone Calculations	9-9
	900.09		blemental Utility Design Information	
	900.10	Proje	ect Applications	<mark>9-17</mark>
	900.11	Cost	-Effective Object Relocation	9-19
	900.12		pleting the Utility Object Relocation Record	
	900.13	Varia	ance	9-24
	900.14	Varia	ance Request for Location I Objects	9-24
	900.15		assification Request for Location II Objects	
	900.16		5/15 Rule for Location II Objects	
Appendice	es			
	Append	ix A	Glossary	A-1
	Appendix B		Utility Forms and Documents	B-1
	Append	ix C	Policy Guidance	
	Append	ix D	RCW and WAC References	D-1

- 100 Administration and General Information
- 110 General Requirements
- 120 Specific Installation Requirements
- 130 Post-Approval Administration

100 Administration and General Information

100.01 Utility Accommodation Program Purpose

This chapter provides guidance on the importance of the management and administration of the Washington State Department of Transportation's (WSDOT's) Utility Accommodation Program. The priorities controlling utility accommodation within the highway operating right of way are:

RCW 47.44 WAC 468-34

- The safety of the traveling public.
- The needs, mission, and priorities of the department.
- The needs of utility owners.

The policies and guidelines in this chapter outline the requirements and expectations for installation of utilities within the highway operating right of way. They are intended to illustrate the process, for both WSDOT and the utility owner, to produce an accurate utility accommodation document.

Nothing in this chapter is intended to limit the rights of WSDOT to impose additional restrictions or requirements on a utility installation if deemed appropriate, advisable, or necessary by the department to do so.

(1) Impacts and Requirements

Identify the immediate construction impacts and potential long-term effects of proposed utility installations upon the highway operating right of way, and ensure those installations meet the requirements of WSDOT's *Utilities Accommodation Policy*.

(2) Utility Location

Maintain accurate and up-to-date records of the location of authorized utilities installed within the right of way.

(3) Utility Ownership

Maintain accurate and up-to-date records of utility ownership.

100.02 Types of Utility Accommodation Documents

RCW 47.44.010 RCW 47.56.256 WAC 468-34-110 Utility accommodation documents define utility ownership, type, size, location, construction methods, maintenance frequency and duration, and other information considered necessary by the department. WSDOT processes utility accommodation documents related only to utility installations on operating highway rights of way, toll facilities, and the state ferry system. Utility accommodation documents used for this purpose include the following forms:

• Utility Franchise

- Franchise Amendment
- Franchise Consolidation
- Utility Permit

· Franchise Renewal

Refer to 110.01, Accommodation Application Requirements, for guidance on the use of the above forms.

(1) Utility Franchise

Utility franchises are the primary utility accommodation document used for recording utility installation details authorized within the operating highway right of way and its facilities based on the Utility Classification Criteria (see 100.04). Use DOT Form 224-696, Application for Utility Permit or Franchise (see Appendix B, Utility Forms and Documents).

- (a) **Franchise Use** Use utility franchises to describe utilities installed across, along, or within the operating highway right of way or its facilities.
- (b) Franchise Duration Utility franchises authorize utility occupation within the operating highway right of way for any duration up to, but not exceeding, 25 years. Franchise Renewal (also "Renewal") is required prior to the franchise expiration date for the franchise to remain valid. (See 100.07(1)(c), Consolidations and Renewals for additional information.)

(2) Franchise Amendment

A Franchise Amendment is a utility document that extends, supplements, or modifies an existing utility franchise based on the Utility Classification Criteria. Use DOT Form 224-696, Application for Utility Permit or Franchise (see Appendix B).

(a) **Franchise Amendment Duration and Expiration Date** – Utility Franchise Amendments authorize utility occupation within the operating highway right of way for any duration up to, but not exceeding, 25 years.

Regardless of the amount of time remaining until expiration of the parent franchise, the expiration date of a Franchise Amendment shall be the same as that of the original franchise. When the parent or original franchise expires, so do all amendments to that franchise.

Franchise Renewal is required prior to the franchise expiration date for the franchise to remain valid. (See 100.07(1)(c), Consolidations and Renewals for additional information.)

RCW 47.44.020

(3) Franchise Consolidation

A Franchise Consolidation (also "Consolidation") is a grouping process that combines multiple franchises, Franchise Amendments, previous Consolidations, and utility permits into a single franchise document based on the Utility Classification Criteria. Consolidations are recommended, not required, for continued installation of utilities within the operating highway right of way by utility companies. In order to meet the goals of the Utility Classification Criteria, the Consolidation process should be approached with an attitude of partnership and cooperation with the utility owner. Use DOT Form 224-696, Application for Utility Permit or Franchise (see Appendix B).

- (a) Franchise Consolidation Use To maintain historical records of superseded documents, list all existing accommodation documents superseded by the Consolidation as a separate exhibit.
 - Assign all Franchise Consolidations a new document number. The new number should end with a "C" to differentiate the Consolidation document from non-Consolidation accommodation documents.
- (b) **Franchise Consolidation Duration** Franchise Consolidations authorize utility occupation within the operating highway right of way for any duration up to, but not exceeding, 25 years.

(4) Franchise Renewal

Franchise Renewal is an updating process that renews a previously approved utility franchise prior to the franchise expiration date. In order to be eligible for Renewal, a franchise must meet specific qualifications and must meet the definition of the Utility Classification Criteria (see 100.04). (See 100.07(1)(c), Consolidations and Renewals for additional information.) Use DOT Form 224-696, Application for Utility Permit or Franchise (see Appendix B), when renewing existing utility franchises.

- (a) Utility Franchise Renewal Use Prior to the expiration of a franchise, the utility installation should be field-reviewed and the franchise updated to reflect existing conditions in the field. WSDOT should verify the installation meets current highway safety requirements and utility accommodation policies. To differentiate the Renewal document from other accommodation documents, use the existing utility franchise number, supplemented by an "R" at the end of the franchise number
- (b) **Utility Franchise Renewal Duration** Franchise Renewal duration is the same as for a new franchise, provided that any issues identified during the Renewal review and approval process have been resolved. (See 100.07(1)(c), Consolidations and Renewals for additional information.)

WAC 468-34-170

(5) Utility Permit

RCW 47.44.050

A utility permit is a secondary utility document used to define a utility installation that:

WAC 468-34-130(3)

- Crosses the operating highway right of way normal to centerline or at a skew angle no greater than 45 degrees offset from normal.
- Is longitudinal to the right of way and is no greater than 300 feet in length as measured along the highway centerline.

WAC 468-34-100

(a) Utility Permit Use – Use a permit as a secondary utility accommodation document to define utility ownership, type, size, location, construction methods, maintenance frequency and duration, and other information considered necessary by WSDOT.

Every effort should be made to associate a proposed utility installation with an existing utility franchise based on the Utility Classification Criteria. Conduct thorough research before eliminating a franchise or Franchise Amendment as the method of documenting the proposed utility installation.

Use a permit only when research indicates there is no franchise within the Utility Classification Criteria (see 100.04) that can be amended and that the definition of a franchise or Franchise Amendment cannot be met.

(b) **Utility Permit Duration** – Utility permits have no expiration date. As such, any permits allowing utilities within the operating highway right of way should be thoroughly reviewed for impacts to planned or potential highway improvement projects or other impacts prior to approval.

(6) Informational Accommodation Documents

Informational utility accommodation documents are used to record utilities owned by WSDOT. These installations may include telecommunications, intelligent transportation system (ITS) facilities, power, water, sewer, or other utilities.

Informational utility accommodation documents may also be used to identify utility crossings or installations that have a compensable property right and for which a WSDOT franchise or permit is not appropriate.

Assign accommodation document numbers to informational accommodation documents the same as any other accommodation document. Appropriate reviews should be conducted and as-built information obtained whenever possible. Application fees and reimbursable accounts do not apply. Charge code information may be obtained from project offices by each region, as necessary.

Enter informational accommodation documents into the Utility Franchise Permit (UFP) system when the information document and installation are completed. Hard copy files should be stored similar to other utility-owned utility accommodation documents.

Chapter 1 Utility Accommodation

100.03 Installation Categories

Proposed utility installations within the operating highway right of way are categorized based on the impact the installation will have upon the safety, continued operation, and future improvement of the transportation facility. Impacts due to the construction, maintenance, expansion, connection to, and/or relocation of the utility must all be taken into consideration when reviewing utility accommodation applications. The primary focus of WSDOT's review should be on the safe movement of traffic by requiring that the utility be installed in the least intrusive location and constructed using the least intrusive construction method. Visual quality, engineering principles, and overall economic impacts should also be considered.

RCW 47.44.010

Generally, all longitudinal utility installations should be located as close as possible to the right of way line. Crossings should be placed as normal to the highway centerline as possible. Depth and height requirements must be met as defined in this manual and applicable state/federal codes and publications. WSDOT may restrict the number and method of service connections based on the safety and operation of the highway.

WAC 468-34-130

Utilities installed for a highway purpose, such as for highway illumination, rest areas, telecommunications, or other facilities, shall meet the requirements of this manual and the *Utilities Accommodation Policy*. (See 100.02(6), Informational Accommodation Documents, for further guidance.)

WAC 468-34-130(7) WAC 468-34-110(52)

(1) Applications With Multiple Installation Categories

It is possible the proposed work could meet the definition of more than one category. When this occurs, the most stringent category shall apply to the entire application.

(2) Installation Category Types and Descriptions

The following definitions generally describe each category. Refer to Figures 100-1 through 100-6 for a graphic representation of categories.

(a) **Installation Category 1: Considerable Impact** – Utility installations within this category include any or all of the following situations or conditions:

WAC 468-34-110(53)(a)

- Longitudinal installation located between the centerline and a point 5 feet beyond outside edge of pavement or back of guardrail post.
- Longitudinal installations within any median.
- Longitudinal installations within any limited access controlled highway.
- Aerial installations within Scenic Class A or B.
- Installations requiring open cuts of the paved roadway.
- Aboveground installations for which a Control Zone Reclassification approval is required.
- Installations attached to any bridge or structure.
- Buried installations located within the Zone of Influence of a bridge footing (see Figure 120-6).
- Installations contrary to the requirements of the *Utilities Accommodation Policy*.

WAC 468-34-110(53)(b)

(b) **Installation Category 2: Limited Impact** – Utility installations within this category may include, but are not limited to, any or all of the following situations or conditions:

- Longitudinal installations located **within** an area described as: The horizontal distance 5 feet beyond the outside edge of pavement or back of guardrail post to the bottom of ditch or toe of slope **plus** either 10 feet or the horizontal distance to a point within 5 feet of the right of way line, whichever is less.
- Aboveground installations for which a Control Zone 5/15 reclassification approval is required. (See Chapter 9 for the 5/15 rule.)
- Installations for which an individual bond is required.
- Installations requiring a Notice of Filing.
- Installations requiring environmental permitting or documentation.
- Limited access highway crossings.
- Limited access nonexempt same-side service connections.
- Installations involving storm drainage.

WAC 468-34-110(53)(c)

- (c) **Installation Category 3: Little or No Impact** Utility installations within this category may include, but are not limited to, any or all of the following situations or conditions:
 - Longitudinal installations located **beyond** an area described as: The horizontal distance 5 feet beyond the outside edge of pavement or back of guardrail post to the bottom of ditch or toe of slope **plus** either 10 feet or the horizontal distance to a point within 5 feet of the right of way line, whichever is less.
 - Nonexempt same-side service connections.
 - Non-limited access highway crossings.
 - Aboveground installation complying with WSDOT's Control Zone Policy.
 - Installations involving a change in the size or capacity of existing facilities located within existing conduits or on existing poles.

All construction work and methods necessary for Category 3 installations, such as bore pits, shoring, trenching, staging of equipment or materials, and so on, should occur within the area defined as Category 3, as illustrated in Figures 100-5 and 100-6.

Chapter 1 Utility Accommodation

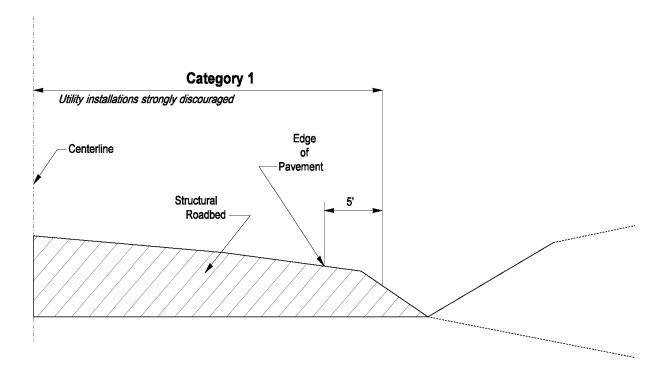
(d) **Installation Category 4: Exempt Same-Side Service Connection** – Utility installations within this category include same-side service connections in non-limited access that meet ALL of the following conditions and requirements:

WAC 468-34-110(53)(d)

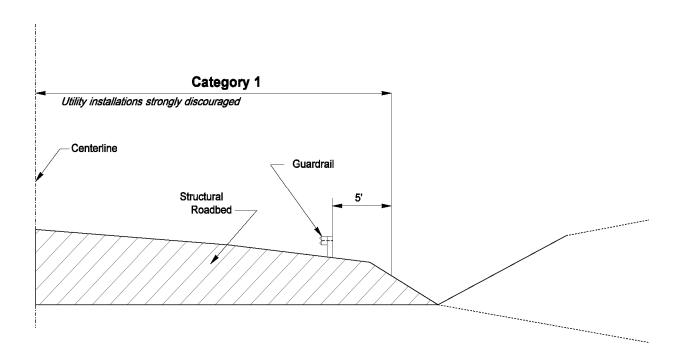
1. The same-side service connection does not exceed the following quantity or capacity:

 Power 	15 kV
• Telephone	25-Pair
• Natural Gas	1 ¹ / ₄ -Inch
• Gravity Sanitary Sewer	4-Inch ID
• Force Sanitary Sewer	2-Inch ID
• Water	1½-Inch ID
• Cable Television	½-Inch ID
 Fiber Optic Cable 	6 Fiber or less

- 2. These installations will not require a permit, provided that:
 - Longitudinal installations do not exceed 26 feet in length.
 - The service originates from an existing current franchise or permit.
- 3. Associated construction activity must occur within the area defined as Category 3, as shown in Figures 100-5 and 100-6.
- 4. WSDOT may restrict the number and method of service connections based on the safety and operation of the highway.
- 5. The utility shall submit for approval a Category 4 form to the region Utilities Office.

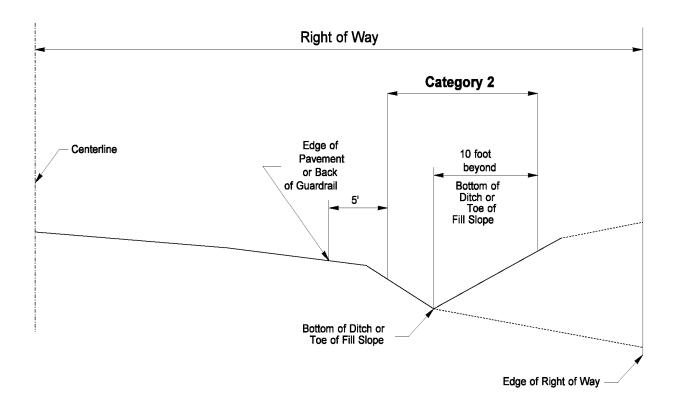


Installation Category 1
Figure 100-1

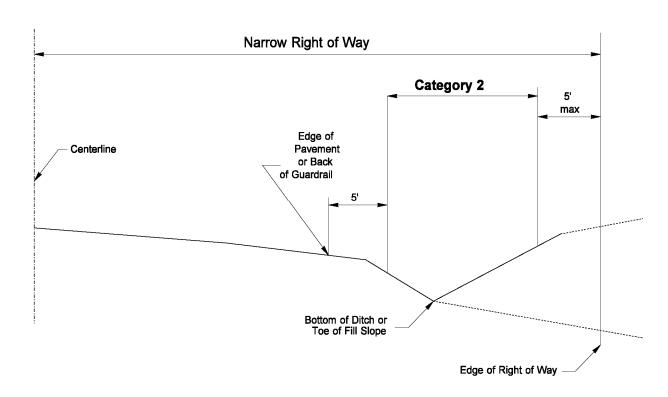


Installation Category 1: With Guardrail Figure 100-2

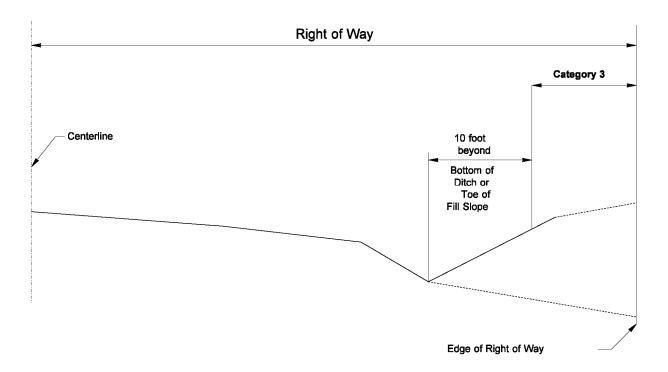
Chapter 1 Utility Accommodation



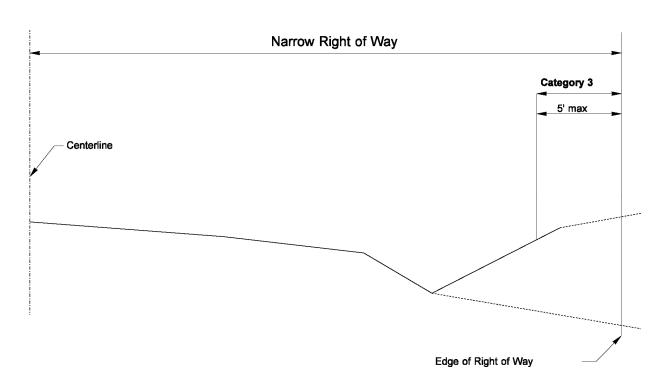
Installation Category 2: Standard Right of Way Figure 100-3



Installation Category 2: Minimal (Narrow) Right of Way Figure 100-4



Installation Category 3: Standard Right of Way Figure 100-5



Installation Category 3: Minimal (Narrow) Right of Way Figure 100-6

100.04 Utility Classification Criteria

The following four elements constitute the Utility Classification Criteria (also Classification Criteria) for all utility accommodation documents:

WSDOT Policy

· Highway Number

Utility Type

County

· Utility Owner

The Utility Classification Criteria recommendation is that only one franchise be issued to each utility owner for each type of utility, within each county or section of county, on each highway. Once a franchise is issued, each additional utility accommodation application will be treated as an amendment to the original franchise based on the Classification Criteria.

(1) Purpose of Classification Criteria

The Utility Classification Criteria has two primary purposes. The first is to reduce the number of existing utility accommodation documents currently being administered by WSDOT through the Franchise Consolidation process. The second purpose is to provide clear and consistent guidance for the administrative processing and management of utility accommodation applications received by the department.

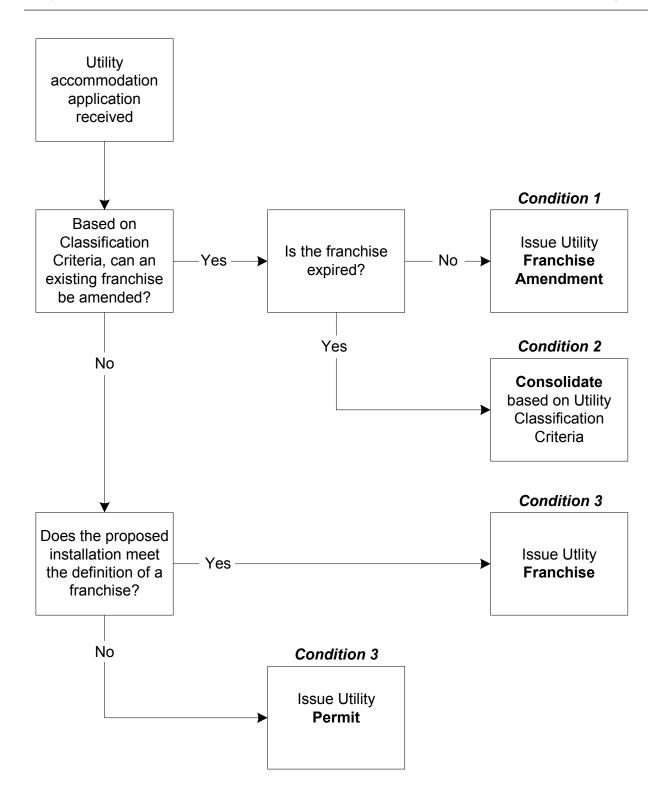
(2) Implementation and Use of Classification Criteria

Each new utility accommodation application shall meet the Classification Criteria. The key to new accommodation applications meeting the Classification Criteria is the status of existing utility franchises. Three conditions dictate the treatment of new and existing accommodation documents.

When a utility accommodation application is received by WSDOT, a determination will be made regarding which of three conditions the application falls under as defined in Figure 100-7, Accommodation Document Classification.

- (a) Condition 1 If a franchise is available as defined by the Classification Criteria and the franchise is current (not expired), the application should be processed as an amendment to that franchise.
- (b) Condition 2 If a franchise exists, but is expired, the Franchise Consolidation process must be completed for approval of the utility accommodation application. This condition will have an effect upon other existing franchises and permits within the Classification Criteria, as described in 110.02, Franchise Consolidation and Franchise Renewal Process and Requirements.
 - Condition 2 Exception If implementing the Classification Criteria under Condition 2 will cause a delay in the delivery of a highway improvement project, WSDOT should work cooperatively with the utility to create a Consolidation Plan that avoids project delays. (See 110.02, Franchise Consolidation and Franchise Renewal Process and Requirements, for detailed guidance.)
- (c) **Condition 3** If no franchise exists, a new franchise should be created using the Utility Classification Criteria. Alternatively, if the proposed utility installation does not meet the definition of a franchise, a utility permit may be issued.¹

¹Permits should be issued only if there is little chance of another application being received that would fall within the area defined by the Utility Classification Criteria. (See 100.02(5) for detailed guidance.)



Accommodation Document Classification Figure 100-7

100.05 Accommodation Documents: Management and Administration

(1) Region Documentation

All regions are responsible for maintaining utility accommodation documentation for every utility installation located within their operating highway right of way. Supporting documentation should include, but is not limited to:

WSDOT Policy

- Approved accommodation documents.
- · Correspondence.
- Variance justification and supporting documentation.
- Appropriate decision-making documentation such as diaries, notes, letters, emails, and so on, that substantiate the decision-making and approval processes.
- Utility plans and details.
- Other plans and details such as Traffic Control Plans (TCP), Stormwater Pollution Prevention Plans (SWPPP), and other plan requirements.
- · Surety information.
- Accounting details such as J-account information, copies of checks or check receipts, reimbursable account agreements, and other documents.
- Inspection information and details such as Inspector's Daily Reports (IDR) and materials reports.
- · Checklists.
- Region and Headquarters (HQ) review approvals.
- Meeting agendas, notes, and action items.
- · Research information.
- Other pertinent information.

(2) General Utility Company Documentation

Regions should also consider maintaining files for individual utility customers. Customer files should be used to track general agreements, letters of clarification or understanding, commitments made with WSDOT or the utility, utility system plans, or other general utility company information or correspondence that may be generated by day-to-day business and that is not specific to a particular accommodation document file.

Best Practice

(3) Headquarters Documentation

The HQ Utilities Unit functions as a statewide coordination office and, as such, generally maintains only limited and temporary accommodation-related files. Headquarters responsibilities include:

- Blanket surety files.
- Utility Transfer of Ownership (Acceptance of Assignment) files of significance.
- · Compliance reviews.
- · Historical records.
- Management of statewide utility-related databases.

100.06 Approval Authority

Approval for all utility accommodation documents and related administrative documents is delegated as defined in this section (see <u>Appendix B</u>, <u>Authority Matrix</u>).

(1) Headquarters Approval

The following documents and conditions require approval by the HQ Utilities, Railroad, and Agreements Manager, as delegated by the State Design Engineer. Further delegation is not allowed.

(a) Headquarters-Executed Administrative Documents

- · Blanket sureties.
- Transfer of Ownership for utilities for which WSDOT holds a blanket surety
 unless the utility is fully within one region; that region has approval, but
 must notify Headquarters. (See 130.05, Utility Transfer of Ownership –
 Acceptance of Assignment, for detailed guidance.)
- (b) **Headquarters-Approved Accommodation Variance Documents: Federal Highway Administration (FHWA) Concurrence** FHWA review and concurrence is required for the following utility installations proposed within interstate rights of way:
 - · Open cuts.
 - Longitudinal installations within any median.
 - Permanent access breaks from property adjacent to freeway right of way.
 - Construction and maintenance site access from freeway ramps or main line.

(c) Headquarters-Approved Accommodation Variance Documents –

All variances within full control limited access rights of way require review and approval by Headquarters. These variances include:

- Uncased installations involving pressurized carrier pipes and carriers
 of transmittants, other than natural gas, that are flammable, corrosive,
 expansive, energized, or unstable.
- Longitudinal utility installations within full control limited access rights of way (as defined in WAC 468-34-130(3)).
- Access breaks <u>for utility accommodation variances</u> from property adjacent to fully controlled access rights of way. (Access break review and approval will be coordinated with the HQ Access and Hearings Section. <u>For access</u> <u>break requests for utilities without variances</u>, an informational copy of the <u>request should be sent to the HQ Utilities Unit.</u>)
- Construction and maintenance site access from main line in fully controlled access rights of way.
- Aerial installations proposed in areas designated as Scenic Class A or B.

Refer to 120.14, Variances: Types, Treatment, and Approval, for detailed guidance and requirements for proposed variance installations.

Regions should contact the HQ Utilities Unit as early as possible in the application review process when any utility application or proposed variance requires Headquarters approval. Discuss the details of the proposed installation and the reason for the variance to verify what information is required to receive approval of the proposed utility installation.

(2) Region Approval

The following documents and conditions require approval by a Regional Administrator or a delegated authority. Delegation of authority is established for the Regional Administrator's direct report staff in writing by each Regional Administrator.

(a) Region-Approved Accommodation Documents

- Crossing installations within full control limited access right of way that do not involve a break in access.
- Any accommodation document within a modified, partial, or non-limited access controlled highway that does not involve a variance to WSDOT's *Utilities Accommodation Policy*. (See 120.14, Variances: Types, Treatment, and Approval, for detailed information on variance types and treatment.)
- Longitudinal installations within any non-limited access highway except those proposed to be installed within any median.
- Aerial installations within Scenic Classes C and D and nonvariance installations as determined by the region within Scenic Classes AX and BX. (See 120.08, Scenic Classification Policy, for detailed guidance.)
- Aboveground installations classified as Location III utility objects.
- Aboveground installations within the Control Zone that are sufficiently justified for compliance with the Control Zone 5/15 Rule. (See Chapter 9, Control Zone, for detailed guidance.)

(b) Region-Approved Variance Accommodation Documents

- Longitudinal utility installations within partial or modified limited access highways.
- Utility installations using open trench construction methods, other than
 interstate, involving uncased pipes transmitting material, other than natural
 gas, that is flammable, corrosive, expansive, energized, or unstable. All other
 uncased installations require Headquarters approval.
- Crossings of fully controlled limited access highways.
- Roadway installations proposing to open cut the existing paved roadway.
- Utilities installed within the area defined as Category 1 (see Figures 100-1 and 100-2).
- Installations that are proposed to be installed at less than the minimum required depth. (See 120.04, Pipelines, for minimum depth requirements.)
- Control Zone Location I and II aboveground objects that cannot be reclassified as Location III objects using the 5/15 Rule (see Chapter 9).

(c) Region-Executed Administrative Documents

- Individual sureties.
- Utility Transfer of Ownership for utilities limited to utility installations within individual regions' boundaries. (See 130.05, Utility Transfer of Ownership – Acceptance of Assignment, for detailed guidance.)
- Notice of Filing required for utility installations that require advertisement of an opportunity for a hearing. (See 120.01, Hearings, for detailed guidance.)
- (d) **Region Approval Requirements** All region-approved documents must meet, as applicable, the following criteria:
 - Installation is in accordance with the *Utilities Accommodation Policy*.
 - No objection to the installation has been filed by a third party.
 - No dispute exists between WSDOT and the applicant with respect to the acceptability of the proposed installation.
 - Access plan revision has been approved for routine maintenance of the utilities facility.
 - A utility service access road will not be constructed.
 - All aboveground utility objects are classified as Location III Objects.

100.07 Accommodation Process and Procedure

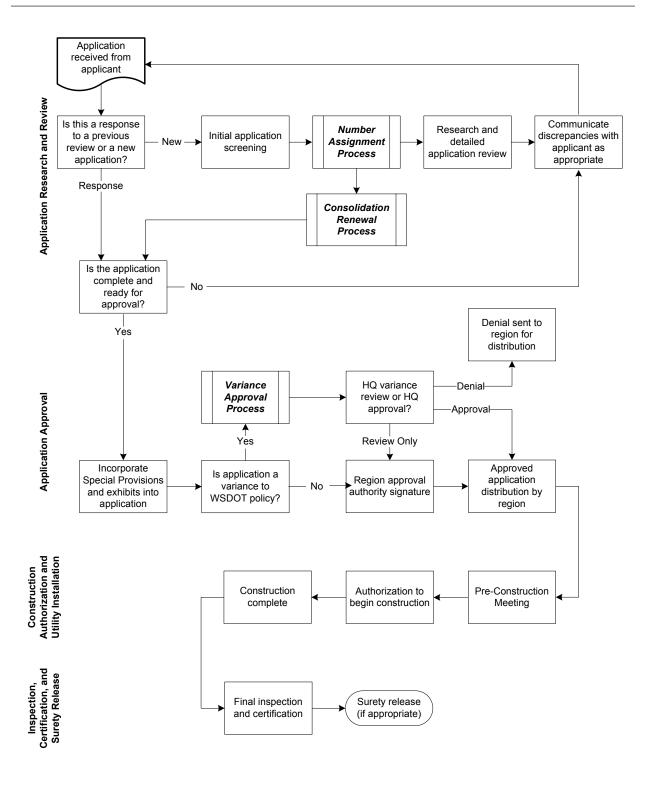
The utility accommodation process varies in duration and complexity depending on the proposed installation's impact to highway facilities and its compliance with WSDOT's utility accommodation requirements. The process described in this section is generic in nature. Differences in application processing will exist between regions and from one application to another.

In general, all applications go through a four-step process between the time the initial application is received and the utility installation certification process is completed. This four-step process can be as short as several weeks for a simple utility service connection or as long as several years, depending on the nature and complexity of the proposed utility installation. The four basic steps in the utility accommodation process are:

- **Step 1** Application Research and Review
- **Step 2** Application Approval
- **Step 3** Construction Authorization and Utility Installation
- **Step 4** Inspection, Certification, and Surety Release

Refer to Figure 100-8, Utility Accommodation Process, for a flow chart outlining this four-step application process.

Chapter 1 Utility Accommodation



Utility Accommodation Process Figure 100-8

(1) Application Research and Review

All applications must be reviewed to ensure they are accurate, complete, and meet WSDOT standards and requirements for utility installations within the highway operating right of way.

- (a) **Initial Application Screening** Initial screening should generally include, but is not limited to, the following:
 - Application and UFD forms are complete and satisfactory (address, contact information, signature, tax ID number, and so on).
 - SR and MP are accurate.
 - · Installation category is correct.
 - Application and UFD information match.
 - Attached plans match information on application and UFD.
 - Appropriate fee is included with application.
 - Does it need a reimbursable account?
 - Surety is included or on file (blanket sureties).
- (b) **Assigning Application Numbers: Utility Classification Criteria** Assigning an application number requires that the application be reviewed to determine compliance with the Utility Classification Criteria (see 100.04). Compliance with the Utility Classification Criteria dictates how an application number will be assigned to the application.

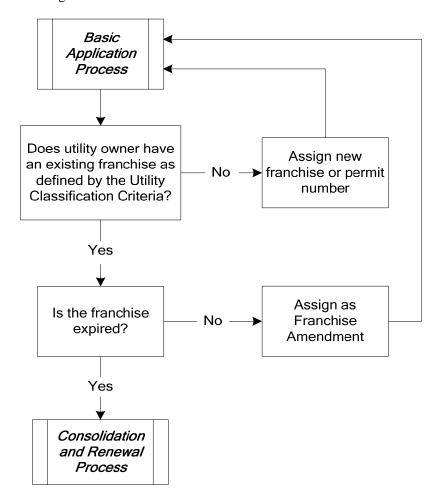
The following questions must be answered to determine an application's compliance with the Utility Classification Criteria (see Figure 100-9, Assigning Document Numbers).

- 1. Does the utility owner have an existing franchise within the boundaries as defined by the Utility Classification Criteria?
 - If no, issue a new utility franchise or permit number as described in 100.02, Types of Utility Accommodation Documents.
- 2. If yes, is the franchise current or expired?
 - If the franchise is current, assign a Franchise Amendment to the proposed utility installation.
 - If the franchise is expired, the Consolidation or Renewal process must be started.
- (c) Consolidations and Renewals Consolidations and Renewals are fixed processes that accomplish specific WSDOT utility accommodation goals. Both are required processes if a situation dictates either is necessary (as described previously). Utilities can also enter into the Consolidation process voluntarily. The process is essentially the same, whether it is required by the department or requested by the utility.

The amount of effort for a Consolidation will vary depending on a variety of circumstances. (See 110.02, Franchise Consolidation and Franchise Renewal Process and Requirements, for detailed guidance.)

Chapter 1 Utility Accommodation

A key goal of the Consolidation process is roadside hazard elimination. Refer to Chapter 9 for a detailed description of the purpose and goals of Control Zone management.



Assigning Document Numbers Figure 100-9

- (d) **Research and Detailed Review** Once the initial screening is complete and an appropriate application number has been assigned, the application must be reviewed in detail. Depending on the category and complexity of the application, these reviews can be quick and routine. Others may require significant effort from a variety of region functional support offices, including:
 - Maintenance
 - Bridge Maintenance
 - Bridge Preservation
 - Traffic
 - Environmental

- Landscape
- Hydraulics
- Design
- Project
- · Materials Lab

Any variance proposals should also be reviewed at this time to ensure the variance is sufficiently justified, as discussed in 120.14, Variances: Types, Treatment, and Approval.

(e) Communicate With Applicant – Once a detailed review has been completed, any identified discrepancies, inconsistencies, errors, unjustified variance proposals, or other issues should be communicated to the applicant. This discrepancy communication process may vary between applications. It can be an informal phone call or e-mail, a formal letter to the applicant, or a scheduled meeting to go over any identified issues in detail. It may also be appropriate to communicate minor issues to the applicant prior to an internal region review.

(f) Variances to Policy – Variance approvals require additional justification and a more rigorous approval process than nonvariance installation proposals. If an application proposes a variance to WSDOT policy, the applicant should be made aware of the type of variance and the associated justification process as soon as possible. Discuss installation alternatives to the proposed variance with the applicant. The utility owner should be provided an opportunity to revise installation location or methods to avoid the variance process and any negative impacts it may have on highway facilities or the utility's construction schedule. (See 120.14, Variances: Types, Treatment, and Approval, for detailed information.)

(2) Application Approval

Prior to approval, all applications should have undergone a comprehensive review process that verifies the application meets WSDOT's utility accommodation policies and guidelines. The final step in the application process is to put together a utility franchise or permit package for approval. Documentation necessary for accommodation documents varies. (See 100.02, Types of Utility Accommodation Documents, for detailed information on accommodation documentation.)

Any approved utility franchise or permit should be detailed and specific enough for a utility inspector or maintenance employee to determine whether a utility contractor is installing the utility as approved.

- (a) **Types of Accommodation Approvals** Approval of an accommodation application will vary depending on the nature and complexity of the installation proposal. For specific signature approval authorities for various types of utility accommodation documents, refer to 100.06, Approval Authority.
 - 1. **Nonvariance Approvals** Applications that meet WSDOT's policies and guidelines are approved within the region by either the Region Utilities Engineer or the Regional Administrator or designee.
 - 2. **Variance Approvals** Variance approvals vary by the type of variance being proposed and generally require Headquarters or higher approval.

110 General Requirements

110.01 Accommodation Application Requirements

Utility installations shall be authorized only if it can be shown the proposed installation will not have a negative impact upon, nor in any way inhibit, the continued operation, maintenance, structural integrity, or future improvement of highway transportation facilities. In all cases, the needs of WSDOT shall take precedence over the needs of the utility.

(1) Utility Accommodation: Requirements

Utilities must obtain written approval from WSDOT prior to occupation by any materials, equipment, or personnel within the operating highway right of way. The department may grant approval only after appropriate review of the proposed work. Companies installing utilities without WSDOT's express written consent are guilty of a misdemeanor and may be liable for monetary and other penalties, as allowed by law. (See 130.04, Penalties, for additional information on unauthorized utility installations.)

RCW 47.44 WAC 468-34-160

Applications should include sufficient information to allow WSDOT to clearly determine the nature and extent of the utility installation with regard to highway plans and facilities.

Utilities are required to pay for all costs associated with the review and approval of utility accommodation requests, including related direct and indirect overhead expenses. (See 110.03, Fees and Reimbursable Accounts, for additional guidance on cost recovery.)

WAC 468-34-020(1)

(2) Accommodation Documents: Evaluation for Impacts

The purpose of operating right of way is to provide the safe, economic, and efficient transport of people and goods across the state and beyond. Utilities may be installed within the operating right of way provided the installation does not negatively impact these transportation purposes.

Utility accommodation applications received by WSDOT should be evaluated for any impact the installation may have on existing, planned, or potential transportation facilities. To meet the necessary requirements, proposed installations must:

- Be designed to be safely constructed and maintained.
- Have no adverse effect on the efficient operation of the highway right of way or its facilities.
- Be placed in a location that will avoid interference with highway operations, maintenance, and future highway improvement(s).
- Minimize the need for future utility adjustment to accommodate highway improvements or other transportation work.
- Be placed as near the outside edge of the right of way line as possible for longitudinal installations.
- Not deviate from the *Utilities Accommodation Policy*, WSDOT policy, applicable laws, or industry codes, standards, or regulations.

WAC 468-34-130(2)

WAC 468-34-130(1)

WAC 468-34-130(2)

 Meet or exceed the same legal and regulatory requirements as those required of WSDOT.

Amendment 18 to the Washington State Constitution (Section 40 – Highway Funds) • Impart, by law, no monetary cost to the taxpayer or in any way use funds set aside for transportation purposes during the life of the installation.

(3) Other Documentation: Standard Forms and Exhibits

The following forms and documents (see Appendix B for examples) are required for all Category 1, 2, and 3 utility installation applications within the operating highway right of way:

- DOT Form 224-030, Special Provisions for Permits and Franchises, Exhibit A
- DOT Form 224-696, Application for Utility Permit or Franchise
- DOT Form 224-697, Utility Facility Description, Exhibit B

WAC 468-34-010(1)

All applications must be submitted on forms provided by WSDOT. Construction plans and details must show the exact location of the proposed utility in relation to highway features in the vicinity of the proposed installation, including the centerline, fog line, top and bottom of ditch or toe of slope, existing structures, and other highway features.

(4) Required Documentation: Nonstandard Exhibits

WAC 468-34-010

The documents that may also be required with an approved application package, as determined by WSDOT on a case-by-case basis, include:

- WSDOT Right of Way Plan sheet for the installation area.
- Utility-submitted plans, sketches, cross sections, profiles, or details.
- WSDOT installation requirements such as typical crossing details.
- WSDOT-approved Traffic Control Plan.
- Approved Temporary Erosion and Sediment Control (TESC) Plan.
- Approved Dewatering Plan.
- Approved Bridge Attachment Plan and details.
- · Consolidation or Renewal Plan.
- · Corrective Action Plan.
- Miscellaneous/other plans or details.

(5) Required Documentation: Category 4 Applications

WAC 468-34-110(53)(d)

Category 4 franchise applications must be submitted to WSDOT on Category 4 Confirmation of Compliance forms (see Appendix B, Utility Forms and Documents).

(6) Additional Submittal Requirements: All Applications

WAC 468-34-020(1) WAC 468-34-020(3) In addition to category-specific standard and nonstandard form requirements, all applications, regardless of category, require that an appropriate application fee and performance surety be submitted prior to approval of an application. (See 110.03, Fees and Reimbursable Accounts, and 110.04, Sureties, for detailed guidance.)

Page 1-22

WSDOT Utilities Manual M 22-87.03 March 2012

(7) Utility Installation Plan Requirements

The level of detail necessary for plan submittal is dependent on various factors, including the application category and type of right of way and the circumstances relative to each installation. The following guidelines should be used when considering proposed installation plan requirements.

(a) **Installation Plan Guidelines** – Utility plans should:

- Have sufficient detail to illustrate the intent of the installation.
- Match the Utility Facility Description.
- Clearly define issues such as pavement cuts, horizontal and vertical location, environmental issues, and other data determined necessary by WSDOT.
- Allow utility inspectors to confidently determine whether a utility is installed in the manner and at the location approved by the department.

Plans that do not show sufficient detail to verify factors surrounding a proposed installation may require additional information for WSDOT approval.

110.02 Franchise Consolidation and Franchise Renewal Process and Requirements

Both the Franchise Consolidation and Franchise Renewal processes often require significant research and effort by both the department and the utility for the process to be accomplished thoroughly and correctly. This research should include field verification, review of existing accommodation documents, and other information before a Franchise Consolidation/Renewal can be completed and approved (see Figure 110-1). This research effort is necessary to: ensure existing surface utilities meet current *Utilities Accommodation Policy* standards; verify utility location and ownership; comply with Control Zone requirements; and meet highway safety standards. As much as is reasonable and feasible, all utility information must describe the utility and its appurtenances in their entirety. This is also an opportunity to clean up old files.

Partial Consolidation or Renewal of an existing franchise is discouraged and should be avoided. Franchise Amendments that meet the Utility Classification Criteria do not require Consolidation. Franchise Consolidations and Renewals should include any utilities that have been disconnected/deactivated² on the Utility Facility Description form.

At a minimum, research during the Consolidation/Renewal process should be to review, verify, and correct any issues identified during the process. A Consolidation/Renewal Plan can be developed at the discretion of each region and in cooperation with the utility for any noncompliant utility objects. This plan shall be attached to the Franchise Renewal or Consolidation document as an exhibit.

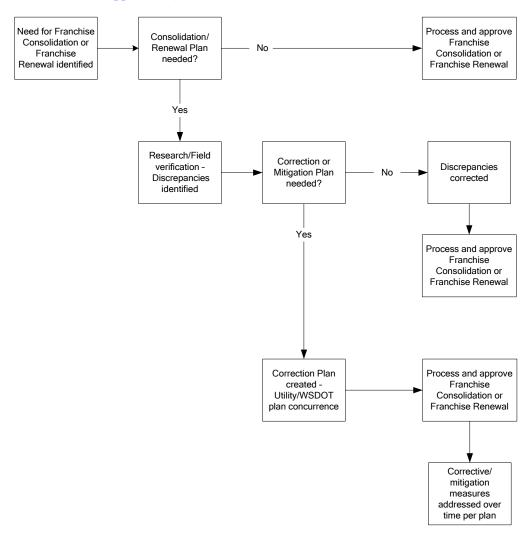
²Disconnected/deactivated utilities must be tracked due to potential impacts to highway improvement projects and for potential use by other utilities or the department.

(1) Consolidation/Renewal Plan

When necessary, the department should meet with the utility to develop a Consolidation/Renewal Plan. At a minimum, this plan should outline the:

- Roles and expectations between the utility and WSDOT.
- Time frames and milestones for research and field surveys.
- Deficiencies correction needed.
- Target dates for mitigation and correction.
- Approval of interim service connections.
- Target Consolidation/Renewal submittal date.

As a best practice, the department may provide to the utility any information available regarding known utility locations from internal sources such as hard copy files and databases. Consolidations and Renewals should include disconnected/deactivated in-place utilities on DOT Form 224-697, Utility Facility Description, Exhibit B (see Appendix B).



Franchise Consolidation/Renewal Process
Figure 110-1

Chapter 1 Utility Accommodation

(2) Research

Franchise Consolidation and Franchise Renewal applications should be reviewed to discover opportunities for utility/WSDOT partnerships for mitigation of deficiencies, as well as to update current conditions. Research information may include the following:

- Utility Classification Criteria
- Planned highway improvement projects
- Planned utility improvement projects
- Annexations
- Access control designation changes
- Category 4 installations

- Undocumented utilities
- · New installations being proposed
- · Ownership changes
- · Traffic safety
- · Control Zone
- · Scenic Classification

In order to identify deficiencies that may need to be addressed during the Consolidation/Renewal process, it is also necessary to gather field data specific to the method of utility installation in order to accurately verify existing conditions. The following information must be submitted to WSDOT by the utility with the Consolidation or Franchise Renewal application.

- (a) Field Data: Surface and Aerial Utility Installations DOT Form 224-697, Utility Facility Description, Exhibit B, and the Utility Object Relocation Record (UORR) form (see Appendix B) should be completed and submitted to the department. Both documents should contain the:
 - Milepost location of each utility object being described.
 - Utility offset from the highway centerline and edge of traveled way (fog line).
 - Slope characteristics (such as fill slopes, foreslopes and backslopes, ditch depths and widths, and so on) between the centerline and the utility; extend to right of way whenever possible.

This information should be gathered for any surface and aerial utility objects, including, but not limited to, the following:

- Individual utility and guy poles
- Down guys
- Hydrants
- Telephone pedestals
- Ground-mounted transformers
- Disconnected/deactivated facilities

- Hydrants
- Gas or casing vents
- Conduits, both vacant and occupied
- Other aboveground utilities or appurtenances
- Cabinets

Submit the above-mentioned forms, along with DOT Form 224-696, Application for Utility Permit or Franchise (see Appendix B), to start the Consolidation or Renewal process.

(b) **Field Data: Subsurface Utility Installations** – DOT Form 224-697, Utility Facility Description, Exhibit B (see Appendix B) must be completed and submitted to the department. Utility owners must locate subsurface utilities to verify the location, size, and other attributes of the utility. Information should be gathered for all subsurface utilities, including, but not limited to, the following:

- Waterlines
- Valves
- Pressure relief valves
- · Blow-offs
- Vents
- Pumps
- Cables

- · Hand-holds
- Drainage facilities
- Casings
- Conduit
- Vaults
- Manholes
- Disconnected/deactivated facilities

(3) Undocumented Utility Installations and Improvements

Utilities should be encouraged to provide information regarding undocumented utility installations and improvements during the Consolidation/Renewal process. Generally, there should be no penalty or consequence for providing this information. It is to the benefit of both the department and the utility to document as much information as possible about utilities within the operating highway right of way.³ Approach the Consolidation/Renewal process as an opportunity to collaborate with the utility to locate and identify as many undocumented utilities as possible.

- (a) **Planned Highway Improvements** The department should inform utilities early and often of any planned or programmed highway improvements that may offer an opportunity for correction of identified utility deficiencies or improvements. Frequent communication with the utility industry by region Utilities Offices is strongly encouraged.
- (b) **Planned Utility Improvements** Utilities should be encouraged to share planned improvements with WSDOT that may offer opportunities to enhance the safety and visual quality of highway corridors.
- (c) **Annexations** Franchise Consolidations and Franchise Renewals should exclude those portions of the previous franchises and permits now located within city limits. The current State Highway Log should be reviewed for changes in the milepost limits of city boundaries. Local agencies should also be contacted to determine recent annexations that may not be included in the current State Highway Log. Limited access highways are exempt from this rule. (See 120.03, Annexations and Route Jurisdiction Transfers, for additional guidance.)

To avoid confusion and to maintain a historical record of changes between successive accommodation documents, changes in jurisdiction should be noted in the accommodation document.

Best Practice

Best Practice

³ Accurately documenting utilities avoids utility damage during highway maintenance work and costly impacts to highway improvement projects due to delays caused by unidentified utilities.

- (d) Access Control Designation Changes Right of way designations should be reviewed for changes in access levels. Generally, this only affects jurisdiction issues relating to utilities located within city limits (see Annexations above). WSDOT retains jurisdiction and control of utilities installed within limited access right of way.
 - If a local agency has annexed an area of the highway since the last franchise was issued, but part or all of this area is within limited access, this condition should be noted in the Special Provisions.
- (e) Scenic Classification Aboveground utilities should be reviewed for changes in scenic classification designations as well as the need for existing utilities to be installed underground within Scenic Class A or B or areas designated as Subclass X.
- (f) Safety As part of the Consolidation/Renewal process, research should be conducted to determine the location of any highway safety issues, such as documented utility pole hits, clear zone inventories, and other data, to identify any known or potential deficiencies along a highway corridor. Provide this information to the utility company and compare with data provided by the utility to assist in developing a Mitigation or Corrective Action Plan. Corrective measures should be created in partnership with the utility to remove or mitigate the unsafe utility object and protect the traveling public. The plan should identify what measures will be taken to resolve the safety issues as well as the agreed time frame for making improvements.

Safety issues that may need to be addressed when considering Consolidation/ Renewal efforts include:

- Areas with potential for improvement.
- Facilities within the Control Zone.
- · Highway and utility maintenance issues.
- Highway improvement or preservation projects.
- Utility improvement projects.

The Consolidation/Renewal process should include review of utility-related accidents within the area of the proposed Consolidation or Renewal. Obtain an accident report from the region Traffic Safety Office (TSO) for the highway and milepost limits of the Consolidation/Renewal under consideration. Areas with potential for improvement identified by the TSO that involve utilities should be mitigated or, preferably, corrected by the utility as soon as possible, with high priority.

- (g) **Highway Maintenance** Consult local highway maintenance areas to identify any utility installations that may be troublesome for highway maintenance crews. Include corrections to issues identified in the Corrective Action Plan.
- (h) Corrective Action Plan When significant discrepancies are identified whose correction may place a significant financial or operational burden upon a utility, a Corrective Action Plan or Mitigation Plan should be created jointly between WSDOT and the utility. Both the utility owner and the department should approach the Consolidation/Renewal process in a cooperative manner in order to develop a plan for addressing any deficiencies identified during the Consolidation/Renewal process.

When deficiencies are identified, WSDOT should work cooperatively with the utility to develop a Corrective Action Plan. This plan should outline the:

- Expectations of the utility.
- Constraints limiting immediate deficiency correction.
- Plan for overcoming identified constraints.
- Time frames and milestones for correction of specific deficiencies.
- Target completion date.

Once deficiencies have been identified, both organizations should work together to develop a workable plan to mitigate deficiency issues. Corrective Action Plans should identify and prioritize the correction of deficiencies. For example, documented safety issues such as utility pole hits should be a top priority, and a plan for immediate correction should be developed. Identified clear zone infractions without a documented history of accidents may be corrected systematically over time as part of planned highway improvement project utility relocation efforts or during planned utility upgrades.

Regardless of the manner in which deficiencies are addressed, it is important to take proactive, systematic, and cooperative steps toward making corrections. Creation of a Corrective Action Plan holds the utility responsible and accountable, identifies reasons for delay of immediate corrective actions, and creates expectations of the utility.

When used, Corrective Action Plans should be attached to the Franchise Consolidation/Renewal application as an exhibit.

(4) New Utility Installations Included in Consolidations/Renewals

New utility installations may be included in Consolidations or Renewals. However, the Consolidation or Renewal process is mainly an inventory and administrative procedure and does not provide the same level of review and approval as a new utility installation. Issues related to new utility construction, such as traffic control, construction impacts to highway facilities and maintenance, and related issues need to be addressed when new utility installations are proposed to be included as part of the Consolidation/Renewal document.

Circumstances vary with each situation. However, it may be better to process an amendment separately from to the Consolidation/Renewal being developed, rather than issue the amendment at the same time as the Consolidation/Renewal document.

(5) Consolidation/Renewal Administration

Administratively, Consolidations and Renewals provide opportunities to clean up old files.

For Consolidations, use the Utility Classification Criteria to combine franchises, amendments, permits, and Category 4 permits into a new document. Assign a new franchise number and cross reference the old documents into the new document both in the Special Provisions and the Utility Franchise and Permit (UFP) database. Document retention rules require that documents superseded by the Consolidation be kept in the region Utilities Office for six years, after which they should be destroyed.

A Franchise Renewal is used to cover facilities that were issued under a franchise that was at, or near, its expiration date. The Renewal should include all amendments to the initial franchise. Permits, Category 4 facilities, and <u>unrecorded</u> facilities may be included in the Franchise Renewal if they are within the limits of the initial franchise and its amendments. Facilities covered by other franchises cannot be included in the Franchise Renewal.

(6) Utility Responsibility

By signing the Application for Utility Permit or Franchise form, the applicant agrees to meet the terms and conditions of the application and any exhibits or attachments issued with the approved application. Those requirements include maintaining a valid and active utility accommodation document. Although WSDOT may inform a utility of expired utility franchises, it is ultimately the responsibility of the utility to ensure it has sufficient resources to meet the requirements contained herein.

WSDOT acknowledges this may require resource expenditures by utilities in order to meet this obligation. It is the department's expectation that, by allowing utilities to occupy the operating highway right of way, all requirements of the *Utilities Accommodation Policy* will be met, including maintaining an active accommodation document, and that the utility will plan for such contingencies accordingly.

By signing a utility accommodation document, the utility agrees to meet its obligations to WSDOT in a timely and satisfactory manner.

(a) **Delay by Utility** – Upon notification by WSDOT of an expired or soon-to-expire utility franchise, it is expected that the utility will make a reasonable and timely effort to obtain a utility accommodation document that meets the requirements of the Utility Classification Criteria. If a utility fails to reasonably meet this obligation, notification should be given to the State Utilities Engineer.

Upon review, the State Utilities Engineer may take action up to and including placing a regional or statewide moratorium on further approval of accommodation documents submitted by the utility until such time as the utility is in full compliance with the state Utilities Accommodation Policies.

WAC 468-34-100

110.03 Fees and Reimbursable Accounts

This section describes accommodation documents' fees and reimbursable charges for WSDOT expenses in dealing with utilities' requests for installations within WSDOT right of way.

(1) Accommodation Fee Expenses

Fees collected cover the basic overhead charges related to the processing of accommodation applications. This work includes, but is not limited to, administrative services such as photo copying, accounting, and release of individual sureties. Fees also include work associated with receiving and reviewing applications for overall completeness and minor revisions to the application needed to meet WSDOT submittal requirements.

WAC 468-34-020(1)

(2) Accommodation Fees

WAC 468-34-020(1)

Accommodation fees for various types of applications or processes are shown in Figure 110-2.

Application/Process	Fee
Category 1 Installation	\$500
Category 2 Installation	\$300
Category 3 Installation	\$150
Category 4 Installation	No Charge
Franchise Consolidation	\$300
Franchise Renewal	\$250
Transfer of Ownership	\$50

Fee Schedule Figure 110-2

(3) Reimbursable Charges

Reimbursable engineering costs beyond the application fee will be charged for:

WAC 468-34-020(2)

WAC 468-34-020(2)

- Both internal and external meetings related to the proposed utility installation.
- Detailed engineering review of accommodation requests such as clear zone calculations; scenic classification; Utility Facility Description (UFD) and installation plan review; Variance Justification review; diary entries and internal correspondence (written as needed for application approval).
- Preapplication approval field review by WSDOT personnel as necessary.
- Review of utility relocation plans related to highway improvement project utility relocation needs, to ensure compliance with the *Utilities Accommodation Policy*.

Reimbursable costs will also be charged for postapplication approval field inspection necessary to ensure utility facilities are installed as reviewed and approved by WSDOT. (See Chapter 7, Inspection, for additional details.) Costs for inspection may include, but are not limited to:

- Preconstruction meetings.
- Construction inspection to verify it is installed according to the accommodation document.
- · Travel time to and from worksite.
- Oversight of traffic control.

(4) Reimbursable Accounts

Regions should establish a single dedicated "J" Account for each utility customer. Subsequent accommodation applications should be assigned a separate Group number under the utility's "J" Account that references the proposed installation's:

· Application number.

• Milepost limits.

State route number.

 Utility Work Order number (if available).

For further guidance on reimbursable accounts, see Chapter 8, Reimbursement.

(5) Accountability

It is WSDOT's policy that signature by the utility on the Application for Utility Permit or Franchise authorizes the department to charge for all costs associated with processing the utility's application. Language on the application states that the customer agrees to this policy by signature.

When WSDOT experiences difficulties recovering costs from a utility, the utility may be subject to more stringent recovery policies. Consult with region accounting personnel or the State Utilities Engineer if cost recovery becomes an issue with a particular utility.

110.04 Sureties

Sureties provide WSDOT with a means of recovering costs in the event the utility does not meet its obligations with the department. Sureties are required for all utility installations to offset the cost of repair to the highway operating right of way caused by faulty, unsafe, negligent, or other impacts caused by a utility installation. All sureties must indemnify WSDOT as to contractual liability and must provide the department with a means of recovering costs in the event the utility does not meet its obligations to WSDOT.

WAC 468-34-020(3)

(1) Surety Classes

There are two Surety Classes used in conjunction with utility installations within the highway operating right of way.

- (a) **Individual Surety** An individual surety is a one-time surety attached to a single utility installation project. The surety is released upon satisfactory completion of that utility installation. For additional guidance, see Surety Release (below).
- (b) **Blanket Surety** A blanket surety is acceptable for multiple utility installations by a single utility owner and is valid throughout the state of Washington as long as the surety remains in effect. Depending upon the circumstances of a specific utility installation project, a blanket surety may be supplemented by an individual surety if deemed necessary by WSDOT.

(2) Types of Sureties

There are three types of sureties that can be used within each Surety Class. Utilities have the option to choose which surety to use, provided they are eligible to use the surety type.

(a) Individual Surety

- 1. **Individual Bond** An Individual Class surety obtained from a licensed bonding agent. Use DOT Form 224-048, Individual Bond for Franchise or Permit (see Appendix B).
- 2. **Individual Assignment of Escrow Account (see Appendix B)** An Individual Class surety obtained from a licensed banking institution, which must be notarized.
- 3. **Individual Governmental Entity Pool** An Individual Class surety obtained from an approved entity pool program.

(b) Blanket Surety

- 1. **Blanket Bond** A Blanket Class surety obtained from a licensed bonding agent. Use DOT Form 224-012, Blanket Bond for Franchises and Permits (see Appendix B).
- 2. **Blanket Assignment of Escrow Account** A Blanket Class surety obtained from a licensed banking institution, which must be notarized.
- 3. **Blanket Governmental Entity Pool** A Blanket Class surety obtained from an approved entity pool program.

WSDOT recognizes that surety bonding may be difficult for some smaller local agencies. Recommend Assignment of Escrow Accounts to smaller agencies with limited resources. Escrow accounts have no cost and they gain interest while held in the bank.

WSDOT should also work closely with local agencies to ensure understanding of surety requirements and how those requirements could affect agency construction schedules. Local agencies should also be made aware of the department's bonding release requirements. If the local agency releases its contractor's bond before WSDOT inspects and releases the local agency's surety with the department, the agency will be liable for repairs to the highway if the contractor's work is substandard and requires attention.

(3) Governmental Entity Pools

A Governmental Entity Pool is an alternative surety for local agencies and public utilities. For-profit utilities are not eligible for Entity Pool coverage.

Generally, an Entity Pool only provides liability coverage for Participating Members' third-party damages, such as bodily injury or property damage, resulting from members' negligent acts. Coverage is not normally provided for performance. In order for a utility to use an Entity Pool as a surety for highway utility installation purposes, the Entity Pool must be willing to provide, by Resolution, performance coverage in lieu of a performance bond on behalf of its Participating Members. Contact the HQ Utilities Unit for a current list of Governmental Entity Pools that have provided approved Resolutions.

- (a) **Entity Pool Eligibility** To meet WSDOT's entity pool surety requirements, an organization must:
 - Be a local agency, such as a city or county, or a public utility.
 - Be a participating member in a joint self-insured local government property/liability program.
 - Have the approval and oversight of the State Risk Manager in the Office of Financial Management (OFM), as provided in RCW 48.62.
 - Operate under the rules of WAC 82-60.
 - Be listed on the OFM Risk Management Division Local Government Self-Insurance Program.

(4) Sureties for Other State Agencies

Sureties are not required for utility accommodations involving other state agencies.

(5) Sureties for U.S. Government Agencies

Sureties are not required for federal agency utility accommodations.

(6) Surety Requirements

The following are minimum requirements for all sureties submitted:

- Must be an original surety document.
- Assignments of Escrow Account forms must be from a legally licensed banking institution.
- Assignment of Escrow Account forms must be stamped, signed, and notarized by a valid Notary Public licensed to do business in the state of Washington.
- Bonds must be issued from a bonding agent licensed within the state of
 Washington. State forms may be used by the bonding agent, or bonding agents
 may use their own forms, provided all information contained on the state form
 is contained in the agent form.
- Entity Pool sureties must be self-insured local government property/liability programs that have the approval and oversight of the State Risk Manager in the Office of Financial Management as provided in RCW 48.62 and operate under the rules of WAC 82-60.

(7) Surety Approval

The Region Utilities Engineer approves and maintains individual sureties. The HQ Utilities, Railroad, and Agreements Manager approves and maintains blanket sureties. The HQ Utilities Unit also maintains a Holder List of approved blanket sureties that is updated and published regularly.

(8) Surety Amounts

- (a) Individual Surety Minimum Amounts Individual bonds and Assignment of Escrow Accounts shall be a minimum of \$1000. Surety amounts may be higher if deemed necessary or prudent by WSDOT to enable recovery of foreseeable expenses.
- (b) Blanket Surety Minimum Amounts Blanket Bonds shall be a minimum of \$10,000. However, an individual surety may be used to supplement a blanket surety on a case-by-case basis for individual utility installations if deemed necessary or prudent by WSDOT.
- (c) **Additional Surety** The Region Utilities Engineer should use individual discretion when considering requiring increased or additional surety amounts beyond the minimum. Reasons or conditions for requiring increased amounts include, but are not limited to:
 - · Open cuts of the paved roadway.
 - Other Category 1 installations.
 - Demonstrated poor work performance issues.

WAC 468-34-020(3)

WAC 468-34-020(3)

- Scope of work, such as large or high-impact projects.
- Roadway crossings other than open cuts.
- Bridge attachment installations.

WSDOT may increase surety amounts for any reasonable situation deemed high risk to the continued safety or operation of department facilities.

(9) Surety Duration

To ensure authorized utility work has been done to WSDOT's satisfaction, all sureties remain in effect until Completion of Construction, as follows:

WAC 468-34-020(3)

(a) **Installations Outside the Roadway** – Sureties for work outside the roadway prism shall be maintained for a minimum period of one year after the date of completion of construction. Drainage, reestablishment of vegetation, or other issues may extend this time period on a case-by-case basis (see below).

WAC 468-34-020(3)

(b) **Open Cuts of Traveled Lanes or Shoulders** – Sureties for work involving disturbance of the roadway prism shall be maintained for a minimum period of two years after the date of Completion of Construction. This is to ensure no settling or other secondary damage has occurred as a result of the installation.

WAC 468-34-020(3)

(c) **Drainage, Vegetation Reestablishment, or Other Special Situations** – Sureties for special situations shall be held as needed for the situation until Completion of Construction. For example, sureties for utility work requiring revegetation may be held until revegetation has taken hold to WSDOT's satisfaction. Specific conditions and expectations defining when a surety may be released should be clearly identified in the accommodation document provisions. Identify contact persons in Special Provision No. 1, when used.

(10) Surety Release

- (a) **Individual Sureties** The surety holder or surety agent must request a surety release in writing from WSDOT. Upon satisfactory review, a letter authorizing the release of the surety must be sent to the bonding agent or banking institution where the surety is held. A copy of the letter should also be sent to the surety holder.
- (b) Blanket Sureties Requests for release of blanket sureties must be made in writing to the State Utilities Engineer. A Notice of Request for Release of Blanket Surety must be distributed to each Region Utilities Engineer for review of installations within their regions. All utility installations installed by the Surety Holder must be reviewed to ensure the Surety Duration has been satisfied.

(11) Changing Blanket Surety

Unless authorized by WSDOT, utilities making a change in surety agents are required to maintain a surety at all times during the surety transition.

(12) Surety for Utility Maintenance Plans

A surety is required for all Utility Maintenance Plans. If the utility has a current blanket surety on file, the Maintenance Plan surety requirement may be considered satisfied. If no blanket surety is on file, an Individual Surety must be obtained before a utility can be allowed access to the highway operating right of way to conduct maintenance, regardless of whether an approved Maintenance Plan is on file.

(13) Contractor Sureties

Performance bonds or any other sureties between utility owners and their contractors do not satisfy WSDOT's utility surety requirements. The department does not have a business relationship with the utility owner's contractor. It is WSDOT's expectation that utility owners will manage their own contractors when hired to work within the highway right of way on behalf of the utility.

110.05 Local, State, or Federal Agencies

All utility installations proposed within the operating highway right of way require submittal of an Application for Utility Permit or Franchise, including all local, state, or federal agencies.

(1) State and Local Agencies

Some state and local agencies from which WSDOT may receive utility accommodation applications include, but are not limited to, the following:

City municipalities

• Department of Natural Resources (DNR)

County governments

• Department of Fish and Wildlife (DFW)

· Public school districts

State Parks and Recreation Commission

State-funded colleges and universities

Submit applications for utility installation proposals from local agencies and other state agencies on DOT Form 224-696, Application for Utility Permit or Franchise (see Appendix B). These applications are subject to the same requirements as other applications. Additional documentation may be required as defined elsewhere in this manual or as determined by the Region Utilities Engineer.

(2) Coordination With Other State Agencies

Some state agencies have Memorandums of Understanding (MOUs) with WSDOT. These MOUs may specify that the department and the state agency work together in a certain manner or may outline specific expectations regarding utility accommodation. Currently WSDOT has established MOUs with the following state agency:

(a) **Department of Natural Resources (DNR)** – WSDOT utility franchises authorize utility companies to install utility facilities within state right of way, but do not authorize utility companies to occupy DNR-managed aquatic lands. DNR also owns and manages upland areas where WSDOT occupies right of way by easement for roadway purposes only.

The DNR maintains authority for management of the state's aquatic lands and issues proprietary easements for activities that occur on them,⁴ including utility easements. In addition to obtaining a utility franchise or permit from WSDOT, utility companies whose facilities are installed upon WSDOT rights of way or highway facilities that cross over DNR-managed aquatic lands and upland ownership must also obtain an easement from DNR.

⁴ These include tidelands and bedlands in the Puget Sound, Willapa Bay, and Grays Harbor; bedlands along the outer coastal shelf; and shorelands and bedlands within navigable freshwater lakes and rivers throughout the state.

(3) Federal Agencies

WSDOT has standing agreements with the following two federal agencies that obligate the department to specific rights, obligations, and coordination efforts relative to utility installations or relocations on state highways.

Agency	Agreement
U.S. Bureau of Reclamation (USBR)	GC-1020-B
U.S. Department of Agriculture, Forest Service	NFS 00-MU-11060000-040 (MOU)

Other federal agencies that may submit utility accommodation applications to WSDOT include, but are not limited to, the following:

- Department of Homeland Security
- Bonneville Power Administration (BPA)
- U.S. Army Corps of Engineers (Corps)
- NOAA USGS
- U.S. Fish and Wildlife Service
- U.S. Department of Energy

Utility installation proposals received from federal agencies must be processed using DOT Form 224-699, Application for Utility Permit or Franchise for U.S. Government Agencies (see Appendix B). This form contains General Provisions that differ from those of other utilities. Verify that the correct General Provisions are attached to the application prior to issuing the approved document. Use necessary Special Provisions the same as any utility installation application.

Refer to Chapter 5, Government Agencies: State, Federal, Tribal, and Other Entities, for additional information regarding coordination and requirements relating to specific federal agencies.

WAC 468-34-020(1)

(a) **Federal Agency Fees** – Applications received from the federal government are exempt from application fees. However, the region may still require the federal agency to pay for any additional costs incurred by WSDOT for the review and approval of the agency's accommodation application. Other than application fees, all other application requirements apply to federal applications.

(4) Utility Installation Application Requirements

All utility installations within the operating highway right of way, including those from other government agencies, require submittal of the appropriate accommodation application for review and approval by WSDOT prior to occupation of construction personnel, equipment, or materials on the highway right of way or installation of the utility. Refer to 110.01, Accommodation Application Requirements, for detailed submittal requirements.

120 Specific Installation Requirements

120.01 Hearings

(1) Determining the Need for a Franchise Hearing

WSDOT is required to determine whether an opportunity for public hearing is necessary for certain utility installations. When determining the need, factors such as traffic flow, residential and public use area access, and business and environmental impacts should be considered.

RCW 47.44.010 RCW 47.44.020 WAC 468-34-030(1)

Hearing opportunities will normally be required for proposed utility installations that involve:

WAC 468-34-030(2)

- Overhead transmission lines in excess of 35 Kv.
- Facilities involving the installation of carrier pipe larger than 18 inches nominal diameter.
- Facilities requiring an excavation wider than 3 feet.
- Pipelines carrying transmittants that are flammable, corrosive, expansive, energized, or unstable and that are larger than 4 inches nominal diameter.
- Pressurized carrier pipes larger than 12 inches nominal diameter.
- Underground installations of any size that require excavation through landscaped areas authorized by permit and that are maintained by owners of abutting property.

WSDOT may approve, without advertisement, all other franchise applications.

(2) Hearing Requirements Met Under a Related Process

WSDOT may determine that hearing requirements have been met if the planned facility has already been or will be the subject of environmental land use or other hearings, such as the SEPA process or where the applicant presents evidence of a direct contact with owners of abutting property. However, any comments received from the public Notice of Opportunity for a Hearing must be addressed to the satisfaction of the department by the applicant prior to approval of the franchise.

WAC 468-34-030(3)

(3) Franchise Hearings

Those franchise applications that WSDOT determines warrant a hearing or hearing opportunity shall be processed in accordance with WAC 468-34-040 – 468-34-090.

120.02 City Streets as Part of State Highways

A city is responsible for utility permitting on non-limited access highways within its city's limits. WSDOT is responsible for maintaining the pavement on the highway within the city limits. Even though cities can allow open cuts of the highway, the restoration must meet department requirements. All efforts should be made by the region Utilities Office to coordinate review of any proposed utility installation within the city.

RCW 47.24.020(4)(5)

Work Zone Traffic Control for utility installations must meet MUTCD requirements. The region must work closely with the city to ensure the use of proper Work Zone Traffic Control.

RCW 47.24 RCW 47.24.020(13)

120.03 Annexations and Route Jurisdiction Transfers

(1) Annexations

Cities often annex areas along or near existing city boundaries that include state highways. This annexation process effects jurisdiction as it relates to utility accommodation. (See 120.02, City Streets as Part of State Highways, for information on jurisdictional issues relating to utility accommodation.) Annexations that include non-limited access highways transfer jurisdiction of utility permitting authority to the city. City limits are noted on the latest edition of the State Highway Log. Annexation information is the responsibility of the local cities and counties.

(a) **Processing Existing Accommodation Documents** – Existing accommodation documents approved by WSDOT should be sent to the local agency. Entries should be made in the UFP and the accommodation document file indicating the date of transfer and other pertinent data such as local agency contact information and annexation resolution number. A letter or other assignment document must be sent to the local agency indicating the assignment of the utility accommodation authority.

(2) Route Jurisdiction Transfers

Route Jurisdiction Transfers (RJTs) are the transfer of ownership of a specific roadway from WSDOT to a local agency or vice versa. Upon formal transfer, operation and maintenance responsibilities are transferred to the receiving agency.

(a) Transfer to WSDOT by a Local Agency – When WSDOT accepts responsibility for a roadway, every effort should be made to obtain all available utility accommodation information from the local agency. Any companies known or suspected of having utilities along the route should also be contacted and informed of the change in route ownership. Existing accommodation documents obtained from the local agency are automatically canceled. All utilities must obtain an approved accommodation document from the department. Refer to Undocumented Utilities (below) for information on obtaining an accommodation document for existing utilities.

Other considerations include:

- City limits and jurisdiction issues
- · Access control levels
- Control Zone issues

- Property rights (easements)
- Urban growth and associated utility issues
- Ownership Transfer to WSDOT: Acceptance Process The region Utilities Office should make every effort to become involved as early as possible in the transfer process to ensure utility accommodation issues are properly coordinated. Routes being transferred to WSDOT should be screened to estimate the level of effort needed by the region Utilities Office to bring the proposed route up to department standards before the transfer process is completed and to inventory obvious utilities. Make every effort to obtain existing accommodation documents from the local agency and incorporate them into WSDOT records.

RCW 47.24.020

Review existing permits or franchises issued by the local agency for contract terms. If there is a termination clause, WSDOT should decide whether to terminate the agreement pursuant to the termination language and issue its own franchise or maintain the existing agreement. If no termination clause exists, regions should contact the HQ Utilities Unit for legal assistance if necessary.

- 2. **Reviewing Existing Accommodation Documents** After obtaining existing accommodation documents from the local agency, they should be reviewed for language that may bind WSDOT or the utility to specific actions or conditions.
- 3. **Processing Existing Accommodation Documents** New franchises or permits must be issued using standard WSDOT forms and provisions. Copies of existing documents received from the local agency should be kept in the file until a new WSDOT-issued accommodation document is issued. Copies of the new franchises shall be sent to the utility owner.
- 4. **Resolving Existing Safety and Variance Issues** Existing accommodation agreements between the local agency and the utility cannot be contrary to WSDOT utilities accommodation policies. Resolution of issues such as Control Zone encroachments relating to existing aboveground utilities should be approached in a programmed manner that accounts for budgetary and other constraints associated with the utility owner. At the same time, it should provide a method of resolving safety or other issues on the newly acquired roadway in a timely fashion.
- 5. **Undocumented Utilities** Undocumented utilities are often identified when a service connection or extension of an existing utility is needed on an RJT highway. Undocumented utilities should be provided a reasonable opportunity to become properly documented with WSDOT. Every effort should be made to work cooperatively with the utility to document the existing utility infrastructure while subsequently accommodating the installation of the newly proposed utility facility. (See 130.07, Undocumented Utility Installations, for detailed guidance.) Treat unsafe conditions such as utilities within the Control Zone with a Corrective Action Plan (see Chapter 9).
- (b) **Transfer from WSDOT to a Local Agency** When a route is transferred to a local agency, existing accommodation documents must be part of the transfer. Existing accommodation documents held by WSDOT are canceled. Original accommodation documents identifying existing utilities must be sent to the local agency. Entries are to be made in the UFP revising the status of transferred documents to Inactive. Entries should explain where the documents were transferred, the date of the transfer, and the resolution or certification number.
 - 1. **Processing Existing Accommodation Documents** Existing accommodation documents approved by WSDOT should be forwarded to the receiving agency. Entries should be made in the UFP indicating the date of transfer and other pertinent data such as local agency contact information.

RCW 35A.14.900

(3) Fees

WAC 468-34-020

All costs associated with processing accommodation documents that resolve existing safety or variance issues are to be paid by the utility as defined in Chapter 8, Reimbursement. Existing but undocumented utilities are subject to all fees and costs associated with documentation of the existing utility. (See 130.07, Undocumented Utility Installations, for additional guidance.)

120.04 Pipelines

Pipelines and casing installed within the operating right of way must meet the requirements of this manual, the WSDOT *Utilities Accommodation Policy*, and the references. References to pipe in this section are inclusive of all types of pipe, including carrier pipe, casing, galleries, conduit, innerduct, or any other enclosure that may convey or contain a utility.

(1) New Installations

WAC 468-34-240(1)

Applications for proposed pipeline installations must specify:

- Capacity, count, class of transmittants, or other quantitative data.
- Maximum working, test, and/or design pressures.
- Industry design standards for the class of carrier.

(2) Changes in Existing Facilities

WAC 468-34-240(2)

Pipeline use is restricted to that which was originally approved. Changes in the use of an existing pipeline require advance approval by WSDOT. A new application could be required for any change in the originally approved facility, which may include:

WAC 468-34-240(1)

- Ownership (see 130.05, Utility Transfer of Ownership Acceptance of Assignment).
- Capacity, count, class of transmittants, or other quantitative data.
- Increase or decrease in maximum working, test, and/or design pressures.
- Change in capacity.

Any changes made to previously approved installations should be documented appropriately.

(3) Abandoned, Deactivated, or Disconnected Pipeline

WAC 468-34-250(3)(d)

When it is determined a pipeline is no longer needed, the first consideration should be removal. If removal is determined to be infeasible, an abandoned pipeline may remain within the operating highway right of way provided doing so would not negatively affect the roadway structure or continued maintenance and operation of the highway facility. Abandoned pipe shall be backfilled with pressure grout or other suitable material as directed by WSDOT. (See 130.06, Abandoned, Deactivated, or Disconnected Utilities, for additional guidance.)

Best Practice

(a) **Documentation of Abandoned, Deactivated, or Disconnected Pipelines** – To aid project design and delivery efforts within WSDOT, an accommodation document should be maintained on file for the abandoned in-place pipe defining the status, location, and ownership of the abandoned pipe.

Page 1-40

(b) **Hazardous Piping Material** – Ownership of any abandoned, deactivated, or disconnected pipelines composed of hazardous materials such as asbestos cement should remain the property of the utility until such time as the pipe is removed from the right of way and properly disposed of. Maintain an accommodation document for the utility and list the pipe as abandoned in the UFP database.

Best Practice

(c) **Pipes Carrying Hazardous Material** – Abandoned, deactivated, or disconnected pipelines that may have transmitted hazardous substances such as petroleum or other products can remain in the right of way as long as the pipe has been flushed or otherwise decontaminated. The abandoned utility may be used for a subsurface conduit or casing if a future need arises in the area.

Best Practice

(4) Existing Pipelines: Adjustment

Adjustment of pipe location, depth, size, or capacity is often necessary due to utility needs, construction conflicts, existing shallow installation depth, damage, or other situations and/or conditions. When adjustment becomes necessary, all governmental and regulatory codes, industry standards and specifications, and WSDOT requirements shall be met. A new application is required for any change in the facility that was originally approved.

WAC 468-34-260

In general, utility installations and adjustments are to be made with due consideration to highway and utility costs and in a manner that will provide maximum safety to the highway users; will cause the least possible interference with the highway facility and its operation; and will not increase the difficulty or cost of maintenance of the highway.

See AASHTO's "A Policy on the Accommodation of Utilities Within Freeway Right-of-Way"

Where highway construction or alterations are considered, utility companies should be involved early in the design process. This will permit joint and parallel activities to be coordinated throughout the life of the highway project. Where utilities exist within the right of way of a highway to be widened or improved and a utility relocation is likely, consideration should be given to again accommodate those existing utilities within the highway right of way.

(5) Pipelines in Existence Prior to Highway Construction or Designation

Carrier pipelines in existence prior to highway construction or highway designation (such as an RJT), located within the operating right of way, may remain in place without protective measures provided the following requirements are met:

Best Practice

- Depth and existing location do not or will not conflict with highway improvements.
- The design and/or depth of the pipe are adequate to protect the pipe from loading as described in (7) below.
- Maintenance of the pipeline does not conflict with access limitations or the operational needs of the highway.
- The pipeline does not conflict with highway maintenance operations.
- The pipeline is installed to current industry and governmental standards, codes, and specifications.

(6) Pipeline Requirements: Location and Alignment

WAC 468-34-190

- (a) **Crossings** Generally, all highway utility crossings should meet the following conditions and requirements:
 - Utilize subsurface construction techniques.
 - Avoid impacting the roadway prism or highway drainage or other systems.
 - Be located at a point that will, as much as practicable, avoid conflicts with planned highway improvements and ongoing operation and maintenance.

WAC 468-34-190(1)

- Avoid installations within interchange areas. Freeway crossings should be made at locations where the chance of interference with future interchange access improvements will be minimized or avoided.
- Pipeline installation should be as normal to the centerline of the roadway as possible.
- Pipeline crossings should avoid deep cuts.

is the only feasible location for installation.

WAC 468-34-190(2)

• Bridge footings, retaining walls, or other structures should be avoided whenever possible. (See 120.07, Bridges and Structures, for additional guidance.)

WAC 468-34-190(2)

• Perpetually wet areas, rocky terrain, or areas that may negatively affect highway drainage should be avoided and alternative locations considered. Alternative route analysis may be required from the utility to show that the proposed location

Best Practice

• Wetlands or other environmentally sensitive areas should not be considered for utility installations and should be avoided whenever possible.

WAC 468-34-190(3)

(b) **Longitudinal Installations** – When considering a proposed longitudinal utility installation, issues such as the general character of the surrounding area (rural or urbanized); the potential for local land development and subsequent increase in traffic volumes; the potential or planned highway improvements; and the right of way classification should be considered. The potential for utility relocation that may result from a highway improvement project should also be examined. When installation is necessary, all longitudinal utilities should be installed parallel to the highway centerline and as near the right of way line as possible.

WAC 468-34-190(3)

Longitudinal Installations Within a Roadway or Median – Longitudinal installations within any roadway prism or median area are a variance to WSDOT policy. Encasement requirements typically do not apply to all longitudinal installations within these areas, regardless of length of installation. (See 120.15, Casing, Conduit, Innerduct, and Encasement, for detailed guidance on encasement requirements, and 120.14, Variances: Types, Treatment, and Approval, for guidance on variance justification procedures.)

AASHTO

Longitudinal Installations Within Limited Access Right of Way –
 Longitudinal installations within limited access right of way are a variance to WSDOT policy. (See 120.14, Variances: Types, Treatment, and Approval, for guidance on variance justification procedures.)

(7) Pipeline Requirements: Materials and Construction

(a) **Pipe Material** – All pipes shall meet the following specific material and design requirements:

WAC 468-34-210(6) WAC 468-34-230 WAC 468-34-250

- Industry standards
- Regulatory codes and specifications
- End user product specifications

In general, WSDOT does not provide design oversight relating to utility adherence to regulatory codes. The focus of the department should be on the effects of construction, installation, and ongoing maintenance and operation of subsurface utilities upon the safety and long-term operation of the highway facility. However, this should not preclude WSDOT from identifying substandard designs or materials that may pose potentially negative or hazardous conditions upon the highway.

1. Uncased Carrier Pipe – Uncased carrier pipe shall be designed to support any highway construction or maintenance operation; the superimposed load of the highway structure itself; and any superimposed loads the roadway may be expected to withstand, including overweight loads. It is the responsibility of the utility to ensure pipe design takes into consideration how highway loading may affect the pipe under all operating ranges. Pressurized pipe must meet encasement requirements as defined in 120.15, Casing, Conduit, Innerduct, and Encasement.

WAC 468-34-230

(8) Trenched Construction

All trenched construction must meet the requirements of the current edition of WSDOT's *Standard Specifications for Road*, *Bridge*, *and Municipal Construction* (*Standard Specifications*). When trenching and/or excavation impact the roadway prism, utility inspection oversight of the trenching work is required. The goal of trench restoration includes:

WAC 468-34-250

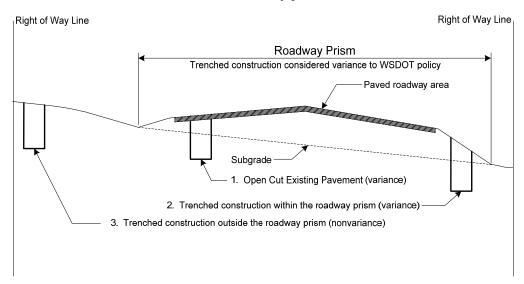
- Preserving the structural integrity of the roadway prism and other highway facilities.
- Securing piping material from deformation that may cause leakage.
- Avoiding the creation of drainage channels or blockage of existing subsurface drainage by placement of impervious backfill material such as may be encountered with the use of Controlled Density Fill (CDF) backfill in longitudinal trenches. The Region Materials Engineer and Maintenance Engineer, along with other region specialty groups, should review and approve longitudinal installations proposing CDF as a backfill material.

(9) Types of Trenched Construction

WAC 468-34-190

There are three basic types of trenches as they apply to utility accommodation. These are defined below and illustrated in Figure 120-1, Types of Trenched Construction.

- Open cut construction: Requires cutting of existing paved roadways or shoulders, which includes both crossing and longitudinal installations as well as window cuts to accommodate bore pits or service connections.
- Trenched construction within the roadway prism: Includes longitudinal installations and window cuts to accommodate bore pits or service connections.
- Trenched construction outside the roadway prism.



Types of Trenched Construction Figure 120-1

(10) Excavation in Roadway Prism

WAC 468-34-190(4)

Excavation such as bore pits, longitudinal trenched construction, and other types of excavation within the roadway prism that is adjacent to the edge of pavement requires shoring to avoid undermining the pavement. Shoring plans should be included as part of the approved Application for Utility Permit or Franchise.

WAC 468-34-190(4)

(a) **Open Cuts** – Open cutting the existing paved roadway or shoulder to accommodate utility construction is a variance from WSDOT policy. Open cutting should only be considered as an installation method of last resort and only after a thorough review and justification process has been completed. Other route alternatives and subsurface utility construction methods must be justifiably eliminated as viable construction alternatives before an open cut proposal will be considered. (See 120.04(14), Trenchless Construction, for additional guidance.)

Approval of utility installations proposing an open cut requires a significant effort by both the utility and WSDOT. As such, all costs associated with the review and approval of such a proposal shall be borne exclusively by the utility.

Supporting information for the variance approval should be maintained in the franchise/permit file documenting the review and approval process. (See 120.14, Variances: Types, Treatment, and Approval, for detailed guidance on justification procedures for open cut proposals.)

1. **Open Cuts on Private Road Approaches** – WSDOT does not consider open cuts on private road approaches a variance. However the needs and desires of the permitted road approach owner should be considered when a utility installation proposes an open cut of a private road approach. The utility must give prior reasonable notice to the approach user to ensure landowner access needs are met.

Best Practice

All open cuts of private road approaches shall be restored to WSDOT standards. Regions should use individual judgment when considering road approach open cut proposals. Nothing in these guidelines shall prevent the region from denying an open cut request of a private approach upon the operating highway right of way.

WAC 468-34-190(4)

2. **Open Cuts on Local Agency Roadways** – Generally, open cuts of public roads such as county road intersections are discouraged. Consideration should be given to traffic volumes and disruption to local traffic when an open cut is proposed on a local agency connecting roadway within the operating highway right of way.

(11) Trenched Crossings in Advance of Highway Construction

Open trench construction proposed in advance of highway improvement projects involving the placement of new Hot Mix Asphalt at the location of the open cut may be considered without variance approval. However, this should not be considered as blanket approval for all open cut proposals in advance of construction. Factors such as traffic disruption, construction schedule, and other factors should be considered before approval is granted.

Best Practice

Information describing the highway improvement project should be placed in the application file documenting the decision and approval process. Detailed inspection efforts should be undertaken while the utility is being installed to ensure pipe bedding and trench backfill material is placed in accordance with WSDOT standards.

(12) Pipe Bedding and Trench Backfill Considerations

When pipe trenching is proposed, the items that should be essential considerations include:

WAC 468-34-250(1)

- Restoration of the structural integrity of the roadway prism.
- Security of the pipe during placement and backfill operations against deformation that might cause leakage.

WAC 468-34-250(1)(a) WAC 468-34-250(1)(b) WAC 468-34-250(1)(c)

- Assurance against the trench becoming a drainage channel.
- Assurance against blocking historic or intended subsurface drainage through porous materials by placement of impervious fill materials such as CDF within longitudinal trenches.
- (a) **Pipe Bedding and Trench Backfill Requirements** The following items are required for all trenched construction or as directed by WSDOT:

d

• All trenches shall be cut with vertical faces as much as may be permitted by soil and depth conditions.

WAC 468-34-250(2)(a) WAC 468-34-250(2)(b) WAC 468-34-250(2)(c)

WAC 468-34-250(2)

• Maximum trench width shall be no more than the outside diameter of the pipe plus 2 feet.

- Shoring must meet the current Department of Labor and Industries minimum standards and as directed by WSDOT if increased shoring is needed to protect the paved roadway and/or the roadway prism.
- Unstable native materials shall be subexcavated from the trench and replaced with suitable material.
- Trench bottoms shall provide a uniform grade throughout the length of the installation.
- Pipe bedding shall be 6 inches deep or half the diameter of the pipe, whichever is less.
- Pipe bedding and backfill material and construction shall meet the requirements of the current edition of the *Standard Specifications*.
- Backfill methods shall be done to achieve prompt restoration of traffic.
- Roadway base and surfacing materials shall be cut back from the trench in a manner that eliminates roadway undermining. Base and surfacing material shall be replaced with like material as directed or defined by WSDOT.

(13) Pipe Cover

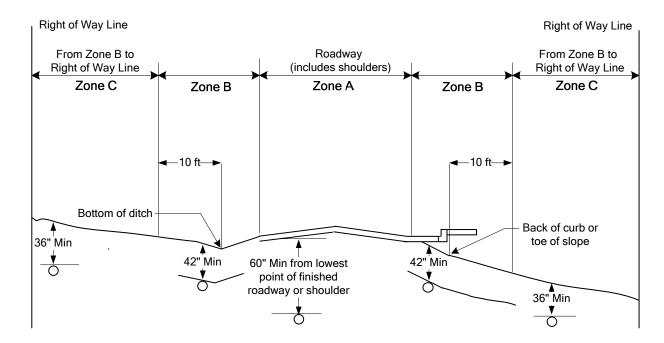
WAC 468-34-200

Pipeline cover, which is defined as the distance from the finish grade of the roadway or the existing grade line to the top of carrier pipe or top of casing, if used, shall be installed at the minimum depths shown in Figure 120-2, Construction Zone Cover Description, and Figure 120-3, Minimum Cover Detail. Utility accommodation applications proposing to install utilities at depths less than those listed below are a variance to WSDOT policy. (See 120.14, Variances: Types, Treatment, and Approval, for guidance on justification requirements for shallow depth proposals.)

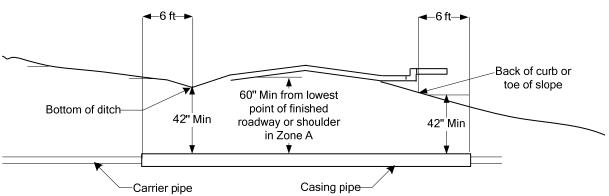
Zone Description	Min. Depth
Zone A – The roadway structure, consisting of the area from top of shoulder to top of shoulder. Includes medians of less than 16 feet in width.	60 inches
Zone B – The area 10 feet beyond the bottom of ditch, toe of slope, or back of curb, or 15 feet beyond the top of shoulder, whichever is farther.	42 inches
Zone C – The area beyond Zone B to operating highway right of way line.	36 inches

Construction Zone Cover Description Figure 120-2

If rerouting is not possible, the pipe should be protected appropriately. (See 120.04(13)(a), Shallow Pipe Installation, for additional guidance.) Utility depths should also consider variations in topography for longitudinal installations. Likewise, the minimum depth when crossing should be measured from the lowest point of the entire roadway prism.



Longitudinal Coverage Detail



Note:

Casing pipes shall extend a minimum of 6 feet beyond the toe of fill slopes, or bottom of ditch line, or outside curb.

Crossing Coverage Detail

Minimum Cover for Pipe Installation Figure 120-3

WAC 468-34-200(1) WAC 468-34-200(2) WAC 468-34-200(3) (a) Shallow Pipe Installation – Utility accommodation applications proposing to install utilities at depths less than those in Figure 120-3, Minimum Cover for Pipe Installation, are a variance to WSDOT policy. Where unavoidable obstacles do not allow minimum cover to be attained, a new route must first be considered for placement of the pipe. In the event shallow pipe installation cannot be avoided, bridging, reinforced concrete slabs, or other suitable means approved by the department should be used to protect the pipe from operational loading, construction, or maintenance operations. (See 120.14, Variances: Types, Treatment, and Approval, for guidance on justification requirements for shallow depth proposals.)

WAC 468-34-200(3)

(b) **Pipe Cover for Combustible or Unstable Transmittants** – Pipelines carrying material that is flammable, corrosive, expansive, energized, or unstable shall not be considered for reduced cover variance approval. In all cases, such pipelines must meet applicable industry and government codes, standards, and specifications.

(14) Trenchless Construction

WAC 468-34-250(3)

Trenchless construction should be encouraged whenever possible. The benefits include:

- Lower construction costs verses trenched construction.
- Shorter construction duration.
- Improves highway safety when compared to open cutting and trenching.
- Minimizes or eliminates traffic control costs, detours, and road closures.
- Avoids costly trench backfill and pavement repairs and associated long-term highway maintenance issues.

The requirements for trenchless construction are as follows:

Best Practice

(a) Trenchless Construction: Full Control Limited Access Right of Way – Jack or bore pits necessary for trenchless construction within fully controlled limited access right of way must be placed outside the access control limits of the highway. Bore pits located within full control limited access are a variance and require appropriate justification explaining why work operations cannot be conducted from outside the limited access right of way. (See 120.14, Variances: Types, Treatment, and Approval, for detailed guidance on justification procedures.)

Casing is required the full width of the full control limited access right of way where required in 120.15, Casing, Conduit, Innerduct, and Encasement. Installations proposing other than full width casing when required are a variance from WSDOT policy. (See 120.14, Variances: Types, Treatment, and Approval, for detailed guidance on justification procedures.)

Best Practice

(b) Trenchless Construction: Partial and Modified Limited Access Right of Way – Jack or bore pits or other construction methods necessary for trenchless construction within partial or modified limited access right of way may be allowed without a variance.

Casing is required the full width of the partial or modified control limited access right of way where required in 120.15, Casing, Conduit, Innerduct, and Encasement. Installations proposing other than full width casing, when required, are a variance from WSDOT policy. (See 120.14, Variances: Types, Treatment, and Approval, for detailed guidance on justification procedures.)

(c) **Trenchless Construction: Non-Limited Access Right of Way** – Jack or bore pits or other construction methods necessary for trenchless construction within non-limited access right of way may be allowed without a variance.

Best Practice

(d) **General Trenchless Construction Requirements** – When trenchless installation techniques are used, the following requirements must be met:

WAC 468-34-250(3)

• Trenchless construction method shall be reviewed and approved by WSDOT before work begins.

WAC 468-34-250(3)(a)
Best Practice

 Trenchless pipe installation where the casing or carrier pipe diameter is 36 inches or greater shall require a review by the State Geotechnical Engineer.

> WAC 468-34-250(3)(c) WAC 468-34-250(3)(d)

- Casing shall extend 6 feet beyond the edge of the roadway prism or back of curb. (See 120.15, Casing, Conduit, Innerduct, and Encasement, and Figure 120-3, Minimum Cover Detail, for additional guidance.)
- Limits of bore pit excavation should not extend into any portion of the roadway prism. Pit excavation work encroaching within highway drainage systems should have preapproved protective measures in place at all times during construction. Bore pits that encroach within the roadway prism shall be preapproved by WSDOT. Shoring plans for approval shall adequately present the method of shoring. Utility work that fails to follow the shoring plan should be stopped until the shoring plan is adhered to.
- The size of the bore opening shall not exceed 5% oversize in diameter. Backfill of voids in a manner approved by WSDOT, such as pressure grouting, is required for all pipes 12 inches in diameter or greater.
- Unused or abandoned holes or casings shall be backfilled as directed by WSDOT using standard methods. (See 130.06, Abandoned, Deactivated, or Disconnected Utilities, for detailed guidance.)

(15) Pipeline Appurtenances

Pipeline appurtenances shall meet the requirements outlined below.

WAC 468-34-220

(a) Manholes – Whenever possible, manholes should be located outside the roadway prism and as close to the edge of right of way as possible. Placement of manholes should be at locations that minimize interruptions to highway operation and maintenance efforts during utility maintenance work. Manholes shall not be located within any limited access highway pavement or shoulder.

WAC 468-34-220(4)

(b) Automatic and Emergency Shut-Off Valves – Automatic and emergency shut-off valves shall be located near the structure ends if attached to a structure and as may be required by WSDOT, industry standards, or governmental codes and regulations. Valves should be located in such a manner as to allow isolation of pipeline segments in the event of a hazardous condition. Shut-off valves shall not be located within any limited access highway pavement or shoulder.

WAC 468-34-220(5)

(16) Pipeline Identification and Detection

WAC 468-34-220(3)

- (a) Markers Post-type markers are required for all subsurface utility installations. Markers should be installed using conspicuous colors and contain the following relevant information:
 - Pipeline identification and utility station location.
 - · Owner of the pipeline.
 - Contact phone number and other contact information with a local utility office.
 - Utility size and/or capacity.
 - · Pipe contents.
 - Warnings that may be necessary for individual utilities.
 - Double markers at subsurface vaults.

Marker Locations – Markers shall be located:

- At both ends of a roadway crossing.
- At 500-foot intervals on longitudinal installations, or greater if sight distance allows.
- At all angle points.

Best Practice

WAC 468-34-220(3)

(b) **Locate Wire** – All subsurface installations shall be detectable by a Locate Service by way of a locate wire or other means approved by WSDOT, to be installed at the time of installation or by wire integrated into the pipe itself during manufacture.

Best Practice

(c) **Detection Tape** – Detection tape should be used for all open trench pipeline installations. The detection tape should be placed in the pipe trench 12 to 18 inches above the pipe to avoid unintentional excavation of the pipe during highway maintenance or construction operations.

120.05 Storm Drainage and Hydraulics

Utility permits and franchises are utilized to regulate constructed facilities that discharge stormwater onto state right of way and into a highway drainage system. WSDOT will consider issuing permits or franchises for constructed facilities such as pipes, ditches, storm sewers, or other drainage facilities intended to discharge stormwater into the highway drainage system, provided that the surface runoff naturally flowed toward and onto state right of way before any alteration of the terrain caused by development. For the purpose of this section, "utility" refers to any party seeking to discharge stormwater onto or through WSDOT right of way by means of a constructed facility, as described above. Further guidelines governing the acceptance of surface runoff exist in WSDOT's *Development Services Manual* and *Highway Runoff Manual*. Acceptance of surface runoff is subject to the following conditions:

(1) Runoff Characteristics

(a) Rate of Flow – Development of property tends to increase the rate of surface runoff. WSDOT will require the rate of flow entering the highway drainage system from the utility (applicant for the permit or franchise) to meet the flow control standards required in the *Highway Runoff Manual* (HRM):

• If the flow control standards required by the local government are more restrictive than the standards contained in the HRM, the local government's standards must be used.

In some instances, WSDOT may agree to accept unrestricted runoff from a utility. However, in those instances, the utility will remain liable for damages that occur as a result of any increased runoff. The increased runoff is that portion of the total rate of flow entering the highway drainage system that is in excess of the natural rate of surface runoff that flowed toward and onto the state right of way prior to development of the property. An agreement may be required between the department and the utility to specify any monetary conditions beyond the Special Provisions of the permit or franchise.

(b) **Quality of Runoff** – The utility discharging runoff into a highway drainage system shall assume all responsibility and liability for the water quality of this runoff. This includes water quality both during and after development of the property in question. The water quality treatment requirements and guidelines in the *Highway Runoff Manual* must be followed when the local government practices stormwater management.

(2) Runoff Management

- (a) Compliance The utility shall abide by Department of Ecology requirements and issued NPDES permits, local rules, regulations, ordinances, and resolutions. The utility discharging collected surface runoff into a highway drainage system shall be responsible for compliance with all existing and future rules, regulations, ordinances, and issued NPDES permits, and resolutions of the applicable local agency and the Department of Ecology with regard to drainage, land use associated with drainage, and water quality and quantity. All local agency permits associated with drainage in any manner shall be made part of the permit or franchise application, unless local agency approval is contingent upon a WSDOT-issued permit or franchise.
- (b) Costs All costs and liabilities associated with the design, construction, maintenance, and operation of stormwater management facilities to restrict the rate of flow entering the highway drainage system or to maintain water quality shall be the responsibility of the utility.
- (c) Connection to Highway Drainage System The choice of materials and the nature and details of the connection from the highway right of way line to the highway drainage system shall comply with the Standard Specifications unless otherwise approved by WSDOT. All costs associated with this connection shall be the responsibility of the utility.

(d) **Surface and Subsurface Systems** – WSDOT will not consider appropriate the use of public land for the construction of subsurface disposal systems that would accommodate only surface runoff originating off the highway right of way. Drywells, perforated drains, and other subsurface disposal systems from a development should not be permitted on the highway right of way, regardless of the natural direction of surface flow from the property in question in the undeveloped state.

(3) Documentation

- (a) **Data Requirements** The application to the region for a permit or franchise to discharge stormwater runoff into a highway drainage system shall be accompanied with the following information:
 - 1. A statement of the design criteria used in the drainage design for the property in question. If stormwater management principles are used in the drainage design, include a description of the stormwater management design criteria used for the hydraulic analysis.
 - 2. A contour map of the property being drained. All contributing drainage areas identifying associated land use should be outlined on the map.
 - 3. A plan and profile of the proposed drainage system showing:
 - All inlets: size, type, and location.
 - · All pipe sizes.
 - Location and type of manholes.
 - Location and details of connection to highway drainage system and any stormwater management facilities (such as runoff treatment and flow control) and conveyance systems (such as pipes, culverts, channels, or ditches) that are part of the drainage system for the property in question.
 - 4. Complete hydrological and hydraulic calculations for the drainage system under consideration.
 - 5. Details of temporary erosion control measures to prevent silts and other contaminates from entering the highway drainage system.
- (b) **WSDOT Review and Approval** Region Hydraulics Office staff shall review all applications that propose discharge of collected stormwater into the highway drainage system. Such review shall consider:
 - Whether or not the property in question drained onto the highway right of way in the undeveloped state of the property.
 - The rate of flow that flowed onto the highway right of way from the property in question in the undeveloped state of the property.
 - The rate of flow from the property in question that is proposed to enter the highway drainage system and its effect on WSDOT's system.
 - The effectiveness and adequacy of stormwater management facilities used in the system in question.
 - The future maintenance and operation of the facility that routes water to WSDOT's system.

- The adequacy of the connection to the highway drainage system.
- The addition of appropriate Special Provisions to the permit or franchise as noted in Additional Special Provisions below.
- (c) Additional Special Provisions The following additional Special Provisions should be added (as necessary) to DOT Form 224-030, Special Provisions for Permits and Franchises, Exhibit A (see Appendix B), to clarify the utility's liabilities and responsibilities:
 - WSDOT assumes no responsibility or liability in any manner for any effect its highway drainage system may have on the utility's system.
 - The utility agrees to assume all liability and responsibility, including fines
 and taxes, for the water quality related to its runoff collection system and for
 any damages caused by increased flows (that portion of the total rate of flow
 that is in excess of the natural rate of surface runoff in the undeveloped state)
 and pollutants discharged.
 - The utility agrees to assume all liability and responsibility associated with the design, construction, maintenance, and operation of its stormwater management and drainage system(s).
 - Construction of all stormwater management facilities shall be part of the initial construction of this system.
 - The utility is responsible for compliance with all federal, state, and local laws pertaining to the discharge from adjacent properties.
 - The utility is responsible for securing all other federal, state, and local permissions pertaining to the discharge received by WSDOT under this permit.
 - The utility agrees to accept the liability for the augmented flows added to the WSDOT system.
 - The Region Utilities Engineer shall review the application for permit or franchise. The region Hydraulics Engineer shall review and provide a letter of approval or concurrence. Approval of the utility accommodation document shall be in accordance with 100.06, Approval Authority.

120.06 Open Cuts and Trenching

The purpose of this section is to explain the necessary steps involved in permitting open cuts and trenching. This includes the open cutting of a paved roadway or the open trenching outside the paved roadway.

(1) Open Cutting

Open cutting is the cutting of the existing paved roadways or shoulders.

- Open cutting the traveled lanes and shoulders of the through traffic roadways, ramps, and frontage roads on state highways is a variance from WSDOT policy. Variances must be justified as required by 120.14, Variances: Types, Treatment, and Approval.
- Open cutting public and private approach roads within the state's right of way is allowable under WSDOT policy.

Std. Spec. 7-08.3(3)

In the decision to allow open cutting, the region should consider traffic volumes and disruption to traffic.

The policy on open cutting does not apply within the corporate limits of a city or town on non-limited access controlled highways. Utility permits and franchises in this situation are issued and maintained by the local jurisdiction. Local jurisdictions should request WSDOT review, approval, and/or recommendation prior to granting such documents.

RCW 47.24.020(4)

The city or town shall, at its own expense, maintain all underground facilities in streets within the corporate limits, and has the right to construct additional underground facilities as may be necessary in those streets. However, pavement trenching and restoration performed as part of installation of those facilities must meet or exceed requirements established by WSDOT.

RCW 47.24.020(5)

The city or town has the right to grant the privilege to open the surface of any street within the corporate limits, but all damage occasioned thereby shall promptly be repaired by either the city or town itself or at its direction. Pavement trenching and restoration performed under a privilege granted by the city under this subsection must meet or exceed requirements established by WSDOT.

Excavations shall be performed in a manner that causes the least possible damage to highways, streets, roads, and other improvements. The trenches shall not be excavated wider than necessary for the proper installation of the utility facility. Excavation shall not be performed until immediately before the installation of conduit, cable, or other appurtenances. Excavated material shall be stored where interference to vehicular and pedestrian traffic and to surface drainage is minimized.

The following items will be addressed for each permit or franchise issued that allows open cutting:

- (a) **Inspection** WSDOT may have an inspector on site to ensure proper backfill and surfacing material are used and required compaction is attained. (See Chapter 7, Inspection, for further guidance.)
 - The region may impose additional charges to cover actual inspection costs. These costs are above the administration fee charged for a utility permit or franchise. For further guidance, refer to Chapter 8, Reimbursement.
- (b) **Construction Requirements** A typical open cut <u>crossing</u> detail, as shown in Figure 120-4<u>a</u>, will be an exhibit of the permit or franchise issued. Any modification of the details with respect to restoration methods should be reviewed and approved by the region Utilities Office and the region Materials Laboratory.
- (c) **Maintenance Responsibility** Add a Special Provision that makes the utility responsible for any construction deficiencies as a result of the roadway installation.
- (d) **Controlled Density Fill (CDF)** CDF shall be used as a backfill material when directed by WSDOT. Additional requirements may include:
 - CDF mix design(s) must be submitted in writing to WSDOT for approval.
 - No CDF shall be placed until WSDOT has approved the mix design.

Std. Spec. 2-09.3(1)E

- CDF placement within the trench shall be designated by WSDOT (determined by the type of soil in the area).
- The utility shall maintain one lane of traffic open at all times during construction.
- The utility shall submit Traffic Control Plans for approval.

(2) Trenching for Utility Installation

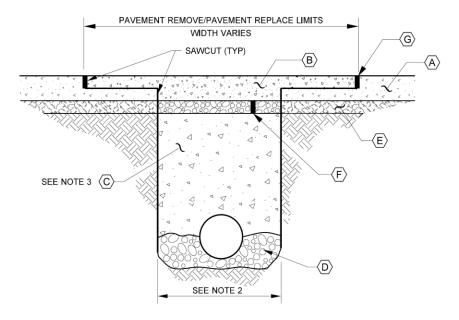
Trenching takes place outside paved roadway sections. <u>A typical open trench detail</u> is shown in Figure 120-4b. Trenching shall be constructed in accordance with the following requirements:

Std. Spec. 7-08.3(3)

- Trenching within the roadway prism is a variance from WSDOT policy.
 Variances must be justified as required by 120.14, Variances: Types, Treatment, and Approval.
- Trenching unpaved approach roads, both public and private, within the state's right of way is allowable under WSDOT's policy.
- Excavations shall be performed in a manner that causes the least possible damage to the roadway prism and other improvements.
- Trenches shall not be excavated wider than necessary for the proper installation of the utility facility.
- Excavations shall not be performed until immediately before installation of conduit, cable, or other appurtenances.
- Excavated material shall be stored where interference to vehicular/pedestrian traffic and surface drainage is minimized.
- Excavated material will be protected by BMP to prevent any environmental compliance violation.

The following items will be addressed for each permit or franchise issued that allows trenching:

- (a) **Inspection** WSDOT may have an inspector on-site to ensure proper backfill material is used and required compaction is attained. (See Chapter 7, Inspection, for further guidance.)
 - The region may impose additional charges to cover actual inspection costs. These costs are above the administration fee charged for a utility permit or franchise. (See Chapter 8, Reimbursement, for further guidance.)
- (b) **Construction Requirements** <u>Construction</u> shall be in accordance with Standard Specification 7-08.3, Construction Requirements.
- (c) **Maintenance Responsibility** Add a Special Provision that makes the utility responsible for any construction deficiencies as a result of the installation.
 - Trenching through a creek, stream, wetland, or canal requires approval of the regulatory agencies of these construction activities (such as Army Corps of Engineers, city/county ordinances, DOE, DNR, tribal councils, and so on).

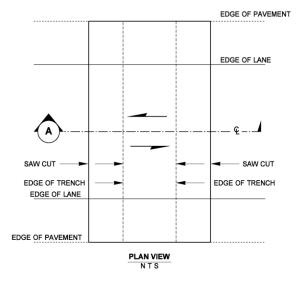


OPEN CUT CROSS SECTION

NTS

LEGEND

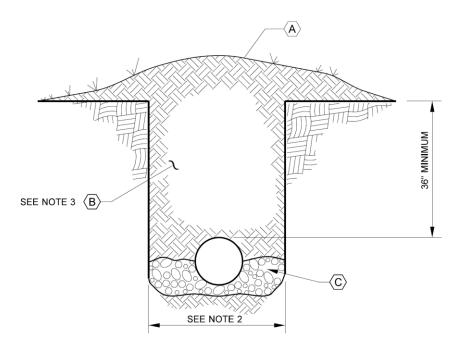
- A Existing HMA (Hot Mix Asphalt) or PCCP (Portland Cement Concrete Pavement).
- B HMA class ½ inch or PCCP: Depth and material shall match existing pavement. Removal and replacement limits of pavement to be determined at the time of utility permit/franchise review.
- $\langle \overline{c} \rangle$ Approved backfill material or CDF (Control Density Backfill) or as specified by WSDOT.
- (D) Bedding material depth beneath the pipe/casing shall be six (6) inches. Additional pipe bedding shall be placed equal to half the diameter of the pipe/casing or six (6) inches, whichever is less.
- Existing crushed surfacing base course.
- (F) Crushed surfacing base course depth shall match depth of existing crushed surfacing base course.
- G HMA butt joint requires tack, seal, and sand. For PCCP, refer to General Note 5.



GENERAL NOTES

- Trenching and pipe installation shall meet the requirements of WSDOT Standard Specification 7-08.
- Maximum trench width shall not exceed casing/pipe diameter plus an additional one (1) foot on either side.
- Compaction shall be method "C" per Standard Specification Section 2-03.3(14)C.
- 4. Minimum depth shall be sixty (60) inches from the finished surface to top of casing.
- PCCP shall be replaced to the next panel joint in each direction as approved by WSDOT. All work shall be as specified in WSDOT Standard Specification Section 5-01.3(4).
- When connecting to an existing facility under the pavement, pavement restoration may, at the department's discretion, include the full lane width and encroached shoulder.
- 7. Casing pipes shall extend a minimum of six (6) feet beyond the toe of fill slopes, bottom of ditchline, or outside of curb.
- 8. Tack asphalt per WSDOT Standard Specification 5-4.3(5)A.

Open Cut <u>Crossing</u> Detail Figure 120-4a



TRENCH CROSS SECTION NTS

LEGEND

- $\langle \mathsf{A} \rangle$ Surface restoration will match existing adjacent treatment (seeding, bark, etc.).
- B Native material or as directed by WSDOT.
- © Bedding material beneath pipe/casing shall be six (6) inches. Additional pipe bedding shall be placed equal to half the diameter of the pipe/casing or six (6) inches, whichever is less.

GENERAL NOTES

- Trenching and pipe installation shall meet the requirements of WSDOT Standard Specification 7-08.
- 2. Maximum trench width shall not exceed casing/pipe diameter plus an additional one (1) foot on either side.
- 3. Compaction shall be Method C per Standard Specification Section 2-03.3(14)C.
- 4. Casing pipes shall extend a minimum of six (6) feet beyond the toe of fill slopes, bottom of ditchline, or outside of curb.

Open Trench Detail Figure 120-4b

120.07 Bridges and Structures

Utility installations on or near any highway structure listed below require review and written approval by the HQ Bridge and Structures Office prior to application approval.

- Bridges
- · Approach slabs
- · Retaining walls
- · Noise walls

- Tunnels
- Pipe arches
- Box culverts
- · Other structures

All installations shall comply with the *Bridge Design Manual* and the *Standard Specifications*.

(1) Approval and Jurisdiction

RCW 47.44.040

Prior review and approval by the HQ Bridge and Structures Office is required for utility attachments on all bridges located within the state highway system, regardless of type of right of way or jurisdiction. Attachments to bridges located on a state highway but within the corporate limits of a city or town also require prior approval by the HQ Bridge and Structures Office. The review process should verify that the bridge or structure is under state jurisdiction.

Best Practice

(a) **State and Federal Agency Approval** – WSDOT may need to coordinate with other state or federal jurisdictional agencies when authorizing utilities to be attached to highway structures. Refer to Chapter 5, Government Agencies: State, Federal, Tribal, and Other Entities, for additional guidance on coordination requirements.

(2) Bridge Structures

Bridges consist of two basic elements: substructure and superstructure. Utilities proposing to attach to, or be installed near, any portion of the substructure or superstructure require written approval of the HQ Bridge and Structures Office and, in some regions, review and/or concurrence by the region Bridge Maintenance Office prior to approval of application to do so.

Standard Specifications

- (a) **Substructure** The substructure is that portion of a bridge that supports the elements of the superstructure or that part of the structure as follows:
 - Everything below the bottoms of the grout pads for simple and continuous span bridges.
 - Everything below the bottom of the girders or bottom slab soffits.
 - Arch skewbacks and construction joints at the top of vertical abutment members or rigid frame piers.

Substructure elements include the following:

- Piles
- Footings
- Seals
- Abutment walls, retaining walls, and endwalls
- Piers
- Wingwalls
- Barrier and railing attached to wingwalls and cantilever barriers and railings

Subsurface utilities installed near the substructure must take into account that the geophysical properties of the material surrounding the substructure and other factors eliminate negative impacts to the stability of the structure as a whole.

(b) **Superstructure** – The superstructure is that portion of a bridge supported by the substructure, that is above the substructure, and that extends:

Standard Specifications

- From the back of pavement seat to the back of pavement seat when the endwalls are attached to the superstructure.
- From the expansion joint at the end pier to the expansion joint at the other end pier when the endwalls are not attached to the superstructure.

Superstructure elements include, but are not limited to, the following:

- · Girders
- Slabs
- Barrier
- Railing elements attached to superstructure elements

Utility conduits are often preinstalled within the superstructure to accommodate existing or proposed utilities.

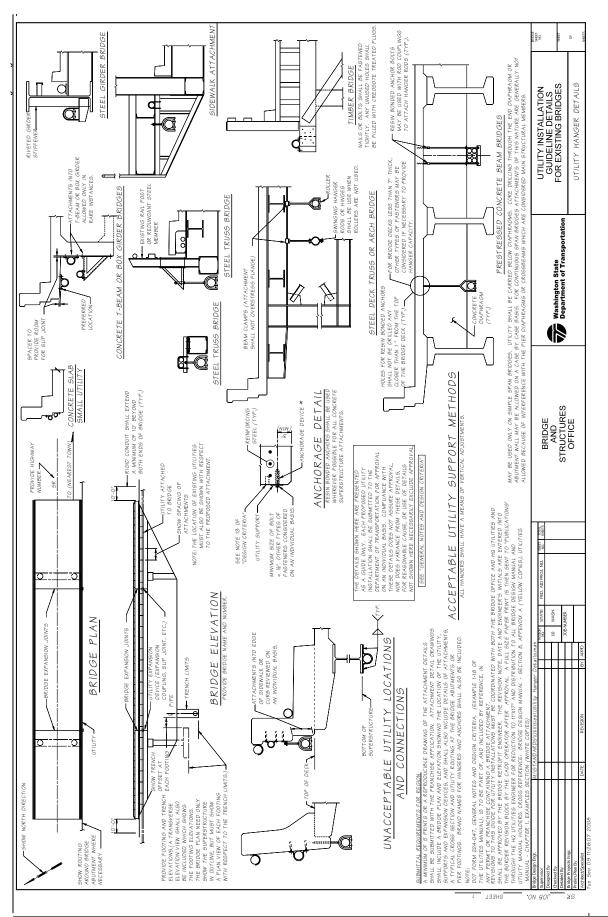
(c) Other Structures – Utility installation on or near other structures such as retaining walls, noise walls, sign bridges, or bases for light and signal poles may require approval by one or more Headquarters offices, including Bridge and Structures, Bridge Preservation, and Geotechnical, as well as region Bridge Maintenance.

(3) Bridge Installation Proposals

- (a) **Submittal for Review and Approval** Early and frequent communication with the HQ Bridge Preservation Office is necessary when a utility installation is proposed on or near a structure. This is especially true for structures located within local agency jurisdictions where utility permitting authority rests with the local agency. Contact the HQ Bridge Preservation Office to determine what information may be necessary for approval of a particular bridge attachment, including planned bridge rehabilitation or replacement.
 - General Submittal Information Submittals to the HQ Bridge and Structures Office for the review and approval of bridge attachments, subsurface installations, or aerial installations near a structure must include enough information to clearly illustrate how the utility is to be installed. Generalized, vague, or incomplete information may delay the approval. An application should be considered incomplete until enough information is received to allow a meaningful review.

All review transmittal packages sent to the HQ Bridge and Structures Office for review should include the following:

- Franchise or permit number
- State route number and milepost
- Bridge number
- As-built bridge details
- Cross sections
- · Reimbursable account number
- Other pertinent information
- Local Agency Jurisdiction Submittals Bridge attachment submittals
 for installations within local agency jurisdictions that are not within limited
 access right of way should also include the name and contact information
 for the local agency.
- 3. **Bridge Attachment Submittals** In addition to general submittal information, utilities proposed to be attached directly to a structure should include the following documents with the review transmittal:
 - Bridge attachment details. (See Figure 120-5, Utility Installation Guideline Details for Existing Bridges: Utility Hanger Details, for additional information.)
 - Engineering calculations for attachments involving pressurized pipe systems, heavily loaded utilities, or as requested by the HQ Bridge and Structures Office.
 - A plan and elevation view showing the proposed utility location on the structure.
 - Horizontal dimensions from all bridge primary members (girder, stringer, beam, edge of slab, and so on).
 - Anchor details or catalogue cuts with material specifications and proposed spacing, embedment depth, method of installation, and loading calculations.
 - Utility line expansion joint details and proposed locations.
 - Detail of bridge abutment showing the method of transitioning the utility off the bridge. Any excavations or borings at these locations should include a cross section with horizontal and vertical offsets.



Utility Installation Guideline Details for Existing Bridges: Utility Hanger Details Figure 120-5

(4) Subsurface Installations Near Structures

The HQ Bridge and Structures Office must preapprove all excavations and borings that meet the following:

- Below a footing, seal, or pile group.
- Within a horizontal distance equal to twice the footing width from any edge of a footing.
- Below a 45 degree envelope from the bottom of any edge of a footing.
 Figure 120-6, Zone of Influence, illustrates these limits. (See also Figure 120-7, Subsurface Bridge Submittal Example.)
- A plan and elevation profile of the proposed utility location with references identifying adjacent bridge piers or retaining walls by WSDOT bridge name, and bridge, pier, or wall number.
- Information regarding the proposed method of installation.
- A location cross section showing the horizontal and vertical relationship between the proposed installation and any adjacent bridge pier footings, wall footings, or existing utilities.
- Any datum equations used to compare utility elevations to bridge as-built elevations.

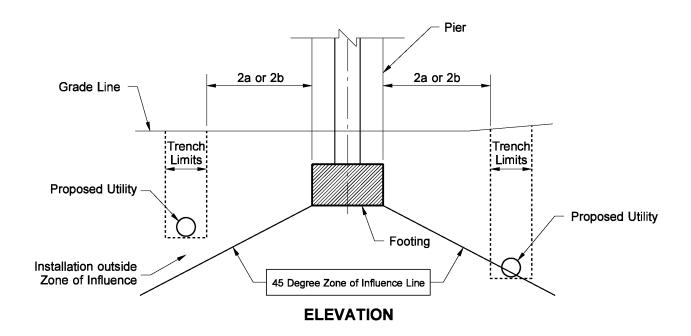
Pressurized utilities installed within the Zone of Influence must be encased to minimize undermining of the substructure in the event of damage or rupture to the carrier pipe. (See 120.15, Casing, Conduit, Innerduct, and Encasement, for additional guidance.)

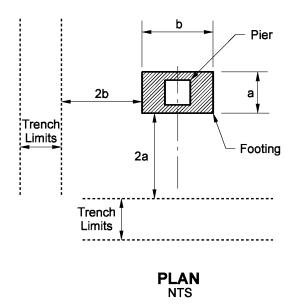
(5) Aerial Installations Near Structures

For bridge maintenance and inspection purposes, aerial utility installations shall not be installed within 30 feet of any structural element. Aerial utilities proposing to be installed within 30 feet of any structure should be submitted for review and approval by both the HQ Bridge Preservation Office and the region Bridge Maintenance Office.

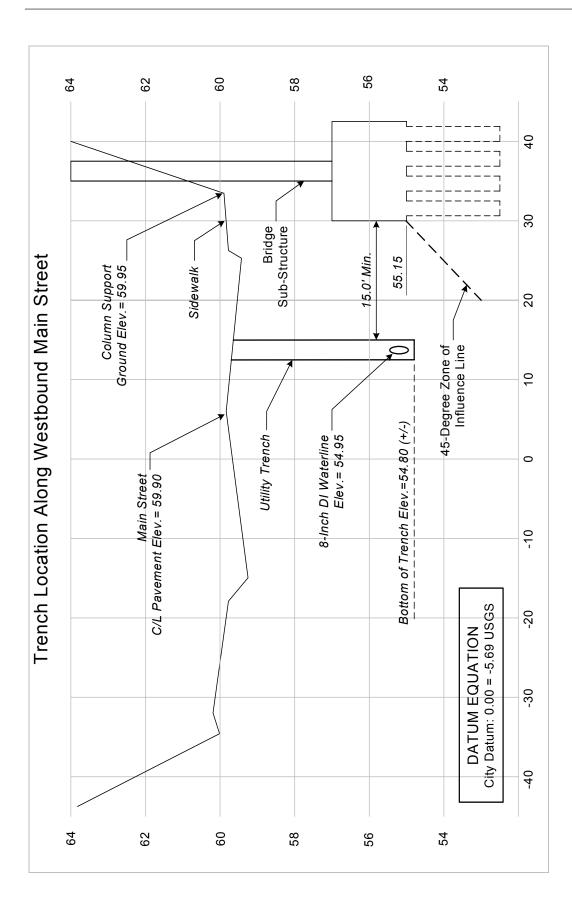
(6) Bridge Attachment Requirements

Proposed utility installations must be submitted to the HQ Bridge and Structures Office for preapproval on an individual basis.





Zone of Influence Figure 120-6



Subsurface Bridge Submittal Example Figure 120-7

Compliance with standard attachment details does not constitute automatic approval. Installations that deviate from standardized attachment details or preapproved attachment requirements without prior approval from the HQ Bridge and Structures Office will be subject to removal.

(a) **Design Considerations and Criteria** – At a minimum, all utilities attached to or installed near a bridge or other structure shall meet the design requirements set forth below. These criteria should be used in conjunction with the *Bridge Design Manual*.

WAC 468-34-270

1. **General** – All installations shall meet the requirements of WSDOT's most recent edition of the *Standard Specifications*.

WAC 468-34-270

- Each proposed bridge attachment should be considered on its individual merits and separately designed to be compatible with the appearance of the structure.
- Existing structure must be able to support the additional load of the proposed utility.
- Installation shall not impede in any manner the painting, maintenance, or inspection of the structure.
- Manholes, hand holes, or similar utility elements shall not be installed in the bridge deck on overcrossings.
- Attachments on a structure of a pipeline carrying a hazardous material shall be avoided where feasible and where other installation alternatives exist, such as jacking or boring at or near the structure location.

In all cases, the utility is responsible for restoration and repair of damage to structures as a result of the construction and operation of the utility.

2. **Materials, Design, and Casing** – All pipes carrying transmittants that are flammable, corrosive, expansive, energized, or unstable shall be encased throughout the length of the structure. A sleeve approximately 3 inches larger than the outside diameter of the carrier pipe shall be used. The space between the pipe and the casing must be effectively vented at each end. All piping systems under pressure shall state the maximum operating pressure and test pressure on the plans and on the label. (See 120.15, Casing, Conduit, Innerduct, and Encasement, and 120.04(16), Pipeline Identification and Detection, for additional guidance.)

WAC 468-34-270

- Utilities shall be provided with suitable expansion devices near bridge expansion joints and/or other locations as required to prevent temperature and other longitudinal forces from being transferred to bridge members.
- Utility supports shall be designed such that any loads imposed by the utility installation do not overstress the conduit, the supports, or the bridge members.
- Utility locations and supports shall be designed so that a failure, such as a rupture, will not result in damage to the bridge or the surrounding area, nor become a hazard to traffic.
- Conduit shall be rigid.

• Lag screws may be used to attach brackets to wooden structures. All bolts holes shall meet the requirements of Sections 6-04.3(4) and 6-04.3(5) of the current edition of WSDOT's *Standard Specifications*.

- Welding across main members will not be permitted. All welding must be approved.
- Conduits or brackets shall be attached to concrete superstructure members with resin bond anchors. Lag screws shall not be used for attachment to concrete.
- Drilling through concrete reinforcing steel in concrete structures is not permitted. If steel is hit during drilling, the anchor location must be moved and the abandoned hole filled with nonshrink grout conforming to the requirements of Section 6-03.3(36) of the current edition of WSDOT's *Standard Specifications*.
- There shall be a minimum of 3 inches edge distance to the centerline of bolt holes in concrete.
- All utilities and utility supports shall be designed not only to support
 their dead load but also to resist other forces from the utility, such as
 surges, wind, or earthquakes. The utility company may be asked to
 submit one set of calculations to verify utility design forces.
- Drilling into prestressed and post-tensioned concrete members for utility attachments shall not be allowed.
- Water or sewer lines to be placed lower than adjacent bridge footings shall be encased if failure can cause undermining of the footing.
- All steel in utility supports, including fastenings and anchorages, shall be galvanized in accordance with AASHTO M-111 or M-232 (ASTM A-123 or A-153, respectively).
- Rigid conduit shall extend a minimum of 10 feet beyond the end of the bridge and bridge approach slabs.

3. Location and Placement

- Utilities shall not be attached above the bridge deck or to railing or rail posts.
- Utilities shall not extend below the bottom of the superstructure.
- Whenever possible, all utility installations shall be hidden from view.
- Utilities shall be located to minimize bridge maintenance and inspection requirements. Coordinate installation proposals with the region Bridge Maintenance Office.
- Utility positioning on a structure that inhibits access to any structure part for bridge painting, repair, or maintenance should not be allowed.

WAC 468-34-270

4. **Appearance** – All utilities and utility support surfaces, including any galvanized utilities, shall be given a primer coat of state standard formula A-6-86 and two coats of state standard formula C-9-86. The final coat shall match the color of the bridge or structure. Utilities hidden from view, such as those installed within box-girder bridges, are exempt.

WAC 468-34-270

- All painted surfaces damaged during construction shall be cleaned and painted as noted above.
- Appearance of the utility installation shall be given serious consideration in all cases. Where possible, the utility installation shall be hidden from public view.
- Any and all paint splatters and overspray shall be removed from the structure to the satisfaction of WSDOT.

(7) Utility Encasement

All encasement requirements of the *Utilities Accommodation Policy* shall be met for attachments to structures or for subsurface utilities installed within the Zone of Influence. (See 120.15, Casing, Conduit, Innerduct, and Encasement, for additional guidance.)

WAC 468-34-210 WAC 468-34-270

(a) **Piping, Encasement, and Conduit Labeling** – Piping, conduit, and casings for utilities shall be installed with labels. Labeling and label material and installation shall conform to Section 6-01.10 of WSDOT's *Standard Specifications* or the corresponding section of the most current edition.

WAC 468-34-210

Labels shall be color-coded based on the type of utility, with corresponding lettering as follows (see Figure 120-8, Utility Marking Convention):

- Label Background Color
- Lettering Utility Color
- Content

Label Background Color/ Lettering Utility Color	Content
RED	Electrical Power
YELLOW	Gas, Oil, Steam, Petroleum, and Other Gaseous Materials
ORANGE	CATV, Telecommunication, Alarm, and Signal
BLUE	Potable Water
GREEN	Sewer and Storm Drain
PINK	Temporary Survey Markings
WHITE	Reclaimed Water, Irrigation, Slurry
PURPLE	Reclaimed Water, Irrigation, Slurry

Utility Marking Convention Figure 120-8

120.08 Scenic Classification Policy

(1) General

WAC 468-34-330

The Scenic Classification Policy exists to preserve scenic views visible from state highways. In general, this policy establishes when and under what conditions utility facilities must be installed underground when they would otherwise be allowed to be installed as aerial facilities. These scenic classifications are based on various scenic values along the roadway, including roadway appearance, that may be attainable after ultimate improvements within the right of way.

(2) Roadway Scenic Classification Definitions

WAC 468-34-330(3)

Each scenic class represents the view from the roadway ranging from highest to lowest view quality. There are four individual scenic classifications:

- (a) Scenic Class A Areas of superior scenic quality consisting of panoramic views from the highway of ocean beaches, scenic valleys, lake frontage, mountains, forests, rivers, and so on. This scenic class may also include unique historical or cultural settings of superior quality that should be protected or preserved by special treatment for future generations.
- (b) **Scenic Class B** Locations of high scenic quality where valuable scenic and environmental amenities exist, that are generally enjoyed by travelers and the public, and that deserve serious consideration for preservation and protective measures.
 - Scenic Subclass X Scenic Flexibility An alternative to Scenic Classes
 A and B. This class is for use in areas where utility or highway design
 alternatives, such as configurations, color, location, or other design features,
 may allow an aerial facility without significantly changing the landscape
 quality. Aerial facilities must be acceptable to WSDOT and substantiated
 by appropriate documentation describing the decision-making and
 justification processes.
 - 2. **Scenic Subclass X Provisional Designation** Route Jurisdiction Transfer (RJT) highways are designated Scenic Class BX(p) on a provisional basis until a Scenic Classification Review Team can be arranged to provide a formal classification designation. Regions should submit a request for formal review of RJT highways to the HQ Utilities Unit.
- (c) **Scenic Class C** Areas of secondary scenic importance. Scenic characteristics are of marginal importance.
- (d) **Scenic Class D** Areas of industrial development or areas heavily urbanized or deteriorated. Areas where the expense for beautification measures may not be appropriate.
- (e) **Route Jurisdiction Transfers and New Highways** New highways or roadways whose ownership is transferred to WSDOT from another agency will receive a provisional scenic classification of BX(p) until a field review of the highway can be conducted by a Scenic Classification Review Team.

(3) New Utility Installations

(a) Scenic Classes A and B – New utility installations shall be installed underground unless otherwise justified by "Special Exceptions," noted in Existing Utility Facilities below. New aerial utility installations proposed within Scenic Classes A and B shall be considered a variance to the Scenic Classification Policy and require reasonable justification. (See 120.14, Variances: Types, Treatment, and Approval, for additional guidance.)

WAC 468-34-330(1)

- (b) **Scenic Subclasses AX and BX** Aerial installations may be allowed with justification.
- (c) Scenic Classes C and D Aerial installations are allowed.

(4) Existing Utility Facilities

Existing aerial utilities authorized by franchise within Scenic Class A or B may be renewed for one additional franchise period, as defined 100.02(3), Franchise Consolidation, and 100.02(4), Franchise Renewal. Upon expiration of the Franchise Renewal, the utility must be placed underground unless the utility has gone through the justification process to remain aboveground. In such cases, the following "Special Exceptions" shall be included in the Franchise Renewal:

WAC 468-34-330(1)

- Upon expiration of this franchise or permit, the utility shall place the existing aerial facility underground in those locations where the facility exists within Scenic Class A or B.
- The utility shall submit a written request and justification within 180 days of expiration of this franchise petitioning WSDOT to allow the existing aerial facility to remain aboveground.
- (a) **Joint-Use Utility Facilities** Third-party utilities installed upon an existing utility plant within Scenic Class A or B may be installed to the extent that only the existing utility poles may be used. Installation of a new utility pole to accommodate an aerial crossing from an existing utility pole should not be considered. Rather, the utility should make the crossing underground.
- (b) **Joint-Use Utility Facilities: Franchise Expiration** Third-party utilities installed by franchise upon an existing utility plant should have the same expiration date as the existing franchise. Utilities proposing to make such an installation should be informed, in writing, of the status of the existing utility franchise. Such information should include:
 - Scenic classification.
 - Existing franchise expiration date.
 - Undergrounding expectations.
 - Warning that the proposed utility may incur additional expense due to the necessity to underground in the near future.
 - That such expense is to be expected and may not be considered under "Special Exceptions" in Variance From the Scenic Classification Policy (below).

Best Practice

(5) Aboveground Utility Reconstruction and Maintenance

WAC 468-34-330

- (a) **Utility Reconstruction** Utility reconstruction is defined as the replacement of 25% of any utility poles, towers, or similar aboveground utilities within a mile of a highway. Individual periodic pole or tower replacement is exempt. When such reconstruction is to be done upon an aerial facility within Scenic Class A or B, the facility shall be reconstructed underground as defined by this section.
- (b) **Utility Maintenance** Utility maintenance is defined as regular and routine maintenance of a utility, including individual replacement of any aboveground facility.

(6) Variance From the Scenic Classification Policy

Utilities may be eligible for a variance from the Scenic Classification Policy requirements if one or more of the following "Special Exceptions" is present:

WAC 468-34-330(2)

- Power lines are in excess of 35 Kv.
- Alternative installation locations are unavailable.
- Alternative installation locations are unusually difficult and/or costly.
- Alternative installation locations are more undesirable from a visual quality standpoint.
- Underground installation of utility is not technically feasible.

If a utility wishes to apply for a variance from WSDOT policy, a Scenic Classification Variance Request Justification Questionnaire (see Appendix B) must be submitted and maintained in the accommodation document file.

(7) Scenic Class Reevaluation

Scenic classification designations should be updated periodically as determined by WSDOT. Designations may be disputed by utilities.

- (a) Scenic Classification Disputes Utilities have the option of disputing existing scenic classification designations. Utilities wishing to dispute existing designations relative to a proposed utility installation must start the variance process and indicate the desire to dispute the existing scenic classification designation. Upon receiving the variance justification package, the Region Utilities Engineer should review the circumstances and conditions relative to the dispute and provide a findings and recommendation to the HQ Utilities Engineer for further action.
- (b) **Scenic Classification Reevaluation: Department-Initiated** Regions should conduct reviews of existing roadway scenic classifications periodically to determine which routes to consider for scenic class reevaluation. Include at least the following types of areas:
 - Urban growth expansion.
 - Business and industrial development.
 - New roadway cuts, noise walls, or similar infrastructure features.

- (c) Scenic Classification Review Team Forward scenic classification disputes or recommendations for reevaluation to the HQ Utilities Unit. Headquarters will arrange and coordinate a regional or statewide review by a Scenic Classification Review Team consisting of the following:
 - HQ Landscape Architect (Permanent Member)
 - HQ Utilities Representative (Permanent Member)
 - Utility industry representative
 - Region Utilities Engineer
 - Region Landscape Engineer or other region designee
- (d) **Cost Responsibility** Utility industry representatives will be responsible for their costs. WSDOT will be responsible for its costs.

120.09 Control Zone

All proposed aboveground utility installations within the operating highway right of way must meet the requirements of the Control Zone Guidelines outlined in Chapter 9. Additionally, WSDOT must manage all existing aboveground utilities within the right of way to ensure compliance with Control Zone requirements as opportunities become available. The Control Zone Guidelines govern the location of utilities within the right of way for:

WAC 468-34-350

- New installations or reconstruction.
- Highway projects involving safety improvements.
- Franchise Renewal or Consolidation of existing utility objects.

(1) Utility Maintenance

WSDOT defines utility maintenance as isolated work to damaged or deteriorated facilities. However, work that increases the size or capacity of that utility is treated as a new installation and requires an approved permit or Franchise Amendment from the department. Physical movement, upgrade, or reinforcement of a utility is considered reconstruction and not maintenance.

Work considered to be utility reconstruction includes, but is not limited to:

- Utility pole replacement (see 900.10(2), Existing Utility Reconstruction).
- Any increase in utility quantity, size, or capacity.
- Reinforcement or stabilization of any aboveground utility.

Upon review of the proposed utility work, WSDOT may require relocation of the existing utility.

(2) Utility Reconstruction

Opportunities for safety improvements should be discussed with utility owners when existing utility reconstruction is proposed (see Chapter 9).

(3) Department Coordination

Each region is encouraged to develop and coordinate communication and training with area maintenance forces that define reporting and responsibilities for proposed utility maintenance and utility improvement approvals.

Best Practice

120.10 Joint-Use and Future-Use Utilities

Joint-use utilities are third-party utilities installed upon or within a primary utility's existing infrastructure such as utility poles or conduit. Future-use conduit placement is encouraged when opportunities arise.

(1) Purpose and Need

Maintaining accurate records of ownership of third-party utilities is a critical requirement. Accurate ownership details can reduce or eliminate unnecessary delays and costs associated with the utility relocation efforts necessary on highway improvement projects. WSDOT should work in a positive and cooperative manner with utilities that may be in a position to allow other utility organizations' infrastructure to be installed upon or within their existing facilities. Utilities should be made aware of some of the benefits of a positive working relationship with the department in this regard, including:

- · Accurate and up-to-date records.
- Cost recovery.
- Reduced administrative overhead, especially relating to utility relocations where the utility has no compensatory rights.

(2) Conduit for Future Use

The installation of empty conduits for future use during the construction of a highway project's other utility work should be encouraged. This potentially reduces or eliminates future interruption to traffic and offers flexibility to the utility owner and others wishing to lease or purchase the rights to use the conduit.

- (a) **Documentation of New Empty Conduit** The following requirements apply to empty conduit:
 - Conduit may only be used by the utility that applied for the initial installation unless there is a lease agreement or formal change of ownership (see 130.05, Utility Transfer of Ownership Acceptance of Assignment).
 - Conduits must be applied for as "Empty Conduit for Future Use." All accommodation requirements apply to the application.
- (b) **Vacant Conduit: Lease** Third-party utilities must apply for an accommodation document when leasing vacant conduit. A copy of the lease agreement must be attached to the application indicating a legal right to make the installation within the primary utility's conduit.
- (c) **Vacant Conduit: Purchase** New utility facilities installed in existing conduits after a fee-simple purchase must first satisfy the requirements of the Acceptance of Assignment process before an accommodation document will be issued.
- (d) **Joint-Use Conduit: Franchise Expiration Date** Franchises for leased conduit or conduit of fee-simple purchase of conduit by a third party located within the same gallery of conduits shall all expire at the same time as the franchise that originally placed the conduit. This allows WSDOT the opportunity to review the status of the entire gallery of conduit at the time of expiration and, if needed, coordinate joint trench relocation or address other needs.

(3) Joint-Use Utility Poles

A third-party utility wishing to attach its facility to existing utility poles must provide a Joint-Use Agreement, or other documentation deemed suitable by WSDOT, indicating that permission has been granted by the utility pole owner. Language should be included in the franchise Special Provisions that makes the primary pole owner responsible for any other utilities that are allowed on the pole by the pole owner. This responsibility will include future relocations required by either the pole owner or department needs.

Similar to joint-use conduits, third-party installations upon a primary utility's poles shall expire on the same date as the existing utility franchise to facilitate Consolidation, Renewal, and relocation issues.

(a) Joint-Use Utility Poles: Relocation – In most cases, utilities attached to poles shall relocate together at such time as WSDOT or the originating utility deems relocation necessary. The pole owner is responsible to remove the pole or poles in their entirety.

120.11 Access Control

(1) Access Types

There are two types of access control on highway rights of way that affect utility accommodations. These are non-limited access (managed access) and limited access.

(a) Non-Limited Access – This type of right of way is defined as a conventional highway where access control has not been established by WSDOT. This is also known as managed access control. Label this type of right of way as "None" in the Access Control box of DOT Form 224-697, Utility Facility Description, Exhibit B (see Appendix B).

WAC 468-51 WAC 468-52

(b) Limited Access – Limited access is the type of highway right of way where the right to access is controlled. Any installation requiring an access break requires Headquarters approval; FHWA approval is also required on interstates. Accommodation of utility installations is restrictive within this type of right of way. Limited access is divided into the following types:

WAC 468-54 WAC 468-58

• Full access control: Generally allows access connections only at selected public roads.

WAC 468-34-110(3)(a)-(c)

- Partial access control: Generally allows access connections at selected public roads and some crossings and private driveways.
- Modified access control: Generally allows access connections at most approaches and includes existing commercial approaches.

Label this type of right of way as Full, Partial, or Modified in the Access Control box of DOT Form 224-697, Utility Facility Description, Exhibit B (see Appendix B).

 Full Access Control – Longitudinal utility installations within full control limited access right of way are a variance to WSDOT policy and require justification. (See 120.14, Variances: Types, Treatment, and Approval, for additional guidance.)

Utility installations other than crossings normal to centerline are discouraged.

For the purpose of processing utility franchises and permits, the term full access control is inclusive of all highway facilities designated as full control limited access by WSDOT.

- a. **Interstate** Access for utility installations within this type of right of way is highly restrictive.
- b. **Non-Interstate** Utility installations within full access control of right of way are restrictive.
 - Label this type of right of way as "Full" in the Access Control box of DOT Form 224-697, Utility Facility Description, Exhibit B (see Appendix B).
- 2. **Partial and Modified Access Control** For the purpose of processing utility franchises and permits, modified and partial controlled access are treated the same. Justification must be reasonable and satisfactory to WSDOT. (See 120.14, Variances: Types, Treatment, and Approval, for additional guidance.) Label this type of right of way as "Partial" or "Modified" in the Access Control box of DOT Form 224-697, Utility Facility Description, Exhibit B (see Appendix B).

(2) Signature Authority

Refer to 100.06, Approval Authority, for detailed guidance regarding approval authority for accommodation documents.

120.12 Environmental Considerations

WSDOT accommodation documents require utility applicants to secure all environmental permits for a utility installation. (See DOT Form 224-030, Special Provisions for Permits and Franchises, in Appendix B.) In cases where FHWA approval is needed for a utility design variance or limited access break within interstate right of way, WSDOT must provide additional environmental documentation for National Environmental Policy Act (NEPA), Endangered Species Act (ESA), and National Historic Preservation Act (NHPA) compliance, as described in Section (4) below. For further information on environmental considerations, see WSDOT's Environmental Procedures Manual, Design Manual, and Maintenance Manual.

(1) Utility Environmental Permit Compliance

WSDOT is not a regulatory agency. Thus, when a utility affirms that all of the necessary environmental permits are complete, it is not the department's responsibility to obtain proof of the permit completion. If a hazardous spill or environmental damage occurs, the utility is responsible for corrective action.

(2) WSDOT as Land Owner

The risk to WSDOT as the land owner occurs when the utility owner and/or the utility's contractor are financially small and not able to abate or correct their environmental damage. Theoretically, WSDOT could be required to correct the damage with department funds. WSDOT would then be in the position of attempting

WAC 468-34-110(3) WAC 468-34-110(3)(a) WAC 468-34-110(3)(d) to collect expenses from the small utility, the utility's contractor, and its bonding and insurance companies. The utility would have an interest in satisfying the debt if it desired to continue occupying highway right of way. The utility contractor could suffer remedies involving bonding and licensing.

(3) Corrective Action by WSDOT

If a hazardous spill or a deteriorating environmental situation (such as stormwater or air quality) occurs during utility installation or facility operation, the responsible utility representative should be notified of the situation as soon as possible. If any delay in taking the necessary corrective action appears likely, WSDOT has the right and responsibility to take corrective action. WSDOT may mobilize department staff, engage outside assistance to control the situation, or notify the Department of Ecology Spill Response Team as deemed appropriate by the department. The utility representative must be advised that WSDOT will hold the utility financially responsible for all costs incurred for the department's corrective actions. This notification will allow the utility the option to mobilize and assume the abatement actions with utility staff and/or contractors.

(4) Environmental Requirements for FHWA Approvals

FHWA's review and approval of utility design variances and limited access breaks within interstate rights of way constitute a federal nexus that results in the requirement for NEPA, ESA, and NHPA Section 106 compliance.

- (a) **NEPA Documentation** FHWA's approval of utility installations along or across a transportation facility is categorically excluded under NEPA, pursuant to 23 CFR Section 771.117(c)(2); however, FHWA requires WSDOT to provide verification of this categorical exclusion for each installation. At a minimum, the region Environmental Manager must provide written verification to FHWA that 23 CFR Section 771.117(c)(2) is applicable to the proposed installation and that no further NEPA documentation is necessary.
- (b) **ESA Documentation** WSDOT must ensure that utility installations requiring FHWA approval will not have adverse effects on species protected under ESA. If WSDOT verifies that no effects to listed species would result from the proposed installation, WSDOT must issue a "no effect" letter to FHWA for documentation. If, however, an ESA listed species may be present in the vicinity of the installation, further documentation related to the likelihood that the installation would affect the species is required. Contact the region Environmental Office for more information on ESA documentation.
- (c) NHPA Section 106 WSDOT and FHWA have entered into a statewide programmatic agreement that establishes stipulations for National Historic Preservation Act compliance for WSDOT highway projects. Under Exhibit B, Section B-12, of this agreement, "Trenching or other excavation to install, replace, or repair electrical, water, sewer lines, fiber optics, telephone cable, or other utilities in areas demonstrated to have been previously disturbed by construction, fill, or prior trenching activities" is presumed to have minimal potential to cause effects, pending additional screening, in order to determine that further review or documentation under NHPA is not required.

If utility installations requiring FHWA approval are consistent with B-12, the programmatic agreement requires that the qualified WSDOT cultural resource specialist conduct the additional screening to make and issue such a determination, and issue a statement to FHWA that Section B-12 of the Section 106 programmatic agreement is applicable to the proposed installation, and that no further NHPA documentation is necessary. If, however, the screening indicates that the proposed installation does not meet the conditions of Exhibit B, Section B, further review and documentation may be necessary. Contact the region Environmental Office for more information on NHPA Section 106 documentation.

120.13 Utility Maintenance

WAC 468-34-340(2)(B)

All utilities installed within the highway operating right of way shall be maintained in good condition operationally and visually. Utilities requiring routine maintenance or inspection shall notify WSDOT and receive approval before any work is performed.

(1) Utility Maintenance Requirements

At a minimum, utility maintenance proposals must include:

- Contractor name and contact (if different from utility owner of record).
- Type of maintenance required.
- When work will be performed.
- Location of work (state route and milepost).
- Accommodation document's number authorizing existing facilities.
- · Traffic control.

Other items to consider include:

- Plan view drawing and/or cross section.
- Ingress and egress points.
- Number and type of equipment needed for maintenance operations.
- Staging areas for equipment and materials, if applicable.

(2) Notification of Maintenance Operations Within State Right of Way

Utilities shall submit a Notification of Maintenance Operations Within State Right of Way to the region Utilities Office within three (3) working days prior to any maintenance work. Some highway locations may require that specific information be submitted for approval.

Utilities installed within limited access may require that more detailed information be submitted.

WAC 468-34-340(2)(C)

(a) **Emergency Repair** – The need for emergency repair of a utility must be communicated to WSDOT immediately and approval as to the manner of repair secured as soon as possible.

In all cases, the safety and protection of the traveling public is the prime concern of WSDOT and the utility. All traffic control shall conform to the current issue of the *Manual on Uniform Traffic Control Devices* (MUTCD).

120.14 Variances: Types, Treatment, and Approval

A variance is a proposed utility installation that is contrary to the *Utilities Accommodation Policy* established by WSDOT. All variations from department policy require written justification from the utility for review and appropriate approval. WSDOT shall avoid approving variance proposals that are insufficiently justified.

By definition, variances have the potential to negatively affect the continued operation of the highway. Therefore, review in detail variance proposals and their impact on highway facilities both during construction and in the future.

(1) Variance Documentation

The variance approval process must be thoroughly documented in the application file. This documentation may be required at a future date to illustrate the variance approval decision process in the event of a tort claim or other litigation involving the utility installation. (See 100.05, Accommodation Documents: Management and Administration, for detailed guidance on file maintenance best practices.)

Best Practice

(2) Types of Variances

Items considered a variance to WSDOT's *Utilities Accommodation Policy* include:

- Open cuts of state roadway.
- Open trenches within areas defined as Category 1.
- Shallow depth installations that do not meet the requirements of WAC 468-34-200.
- Longitudinal installations inside limited access control right of way.
- Longitudinal installations within any median.
- Aerial installations within Scenic Class A or B.
- Control Zone Location I and II aboveground objects.

A single utility installation may include more than one of the variances listed. Regardless of the number of variances proposed for a single utility installation, document each variance completely, as described in this section.

(3) Justification Requirements: General

The approval of any variance installation proposal must meet four criteria. The utility owner or its representative must provide sufficient information to prove that the proposed variance is:

· Reasonable

Verifiable

Valid

· Justified

The proposal must be **reasonable** and within the bounds of normal industry standards. There must be a **valid** reason the variance is necessary, and it should not place the convenience of the utility ahead of the needs or goals of WSDOT. Issues or circumstances cited as reasons for the variance must be able to be **verified** by documentation. The proposed variance must also be **justifiable** as the only available means of installing the proposed utility based on all other alternatives considered but rejected.

To begin the variance approval process, utilities must complete a variance justification package for review by WSDOT. It is the responsibility of the utility to provide proof sufficient for approval by the department.

In addition to the general application requirements listed below, include the following specific information for each type of variance proposal:

- Engineering plans, profiles, and details for the chosen route.
- Roadway cross section of the entire right of way width at regular intervals (maximum 50 feet) where the open trench encroaches upon the roadway prism. Show details relating to width of travel lanes; turn lanes; shoulders and widened areas; and location of existing utilities.
- Open trench cross section showing pipe and casing, if applicable; trench width; pipe zone bedding and material; backfill material; and existing and replacement surfacing material, width, depth, and specifications.
- Utility Maintenance Plan, if necessary.
- Cost estimate, if cost is the reason for the rejection of alternatives.
- Additional supporting information.

WAC 468-34-190(4)

(a) **Open Cuts of State Roadways** – Open cutting the paved surface of a highway allows intrusion by weather, settling due to poor material or compactive efforts, and other factors that lead to premature roadway deterioration. These and other causes can result in an overall increase in roadway maintenance, snow-removal difficulties, and other cost-prohibitive challenges for WSDOT. It is for these reasons the department considers **any** open cutting of the paved roadway a variance from policy and requires extensive justification for approval of any open cut proposal.

All applications proposing to open cut the paved roadway shall include:

- Open Cut Variance Request Justification Questionnaire (see Appendix B).
- Plan showing all alternative routes considered.

WAC 468-34-190(3)

(b) Open Trench Within Limits of Category 1 – Open trenching includes both longitudinal trenching for utility installation and trenching related to work such as a bore pit. Similar to open cutting, open trenches near the edge of pavement reduce the life span of the roadway structure, can cause undermining of the paved roadway and lead to settling, and have other negative impacts. Because of such issues, these conditions are a variance from policy and require justification for approval of any open trench proposal.

All applications proposing open trenching within the limits of Category 1 must include:

- Roadway Prism Open Trench Variance Request Justification Questionnaire (see Appendix B).
- Plan showing all alternative routes considered.

(c) **Shallow Depth Installation** – Utilities must be installed at depths noted in Figure 120-3, Minimum Cover Detail, to protect the utility from damage to superimposed highway loads and maintenance operations and to avoid impacts to the utility by minor highway improvement projects.

WAC 468-34-200

Shallow installation proposals shall include suitable reinforcement to protect the utility from loading and highway operations. (See 120.15, Casing, Conduit, Innerduct, and Encasement, for additional guidance on pipeline protection and reinforcement.)

All proposed shallow depth utility installation variance proposals must include:

- Shallow Depth Installation Variance Request Justification Questionnaire (see Appendix B).
- Reinforcement detail showing the type of protective measures proposed and construction methods.
- (d) Longitudinal Installations Within Any Median All longitudinal median installations are a variance from WSDOT policy and must be justified. Median installations present construction challenges for the utility; hazards for the traveling public from construction equipment and materials; safety issues for construction workers; highway improvement relocation issues for the utility; and potential for construction delays on department highway improvement projects.

WAC 468-34-190(3)

See AASHTO's "A Policy

on the Accommodation of Utilities Within Freeway

Right-of-Way"

All applications proposing a utility installation in a median must include:

- Longitudinal Median Installation Variance Request Justification Questionnaire (see Appendix B).
- (e) Longitudinal Installations Within a Limited Access Controlled Highway WSDOT and the FHWA purchase access rights to some highway rights of way in order to limit access to the facility. Full access control facilities access transportation facilities only from interchanges.

- Access to worksites from interchange ramps or to areas outside the designated main line traveled way is also restricted.
- Any access from outside the right of way or to locations beyond interchange ramps or main line traveled lanes must be justified.

To determine the limited access level of specific rights of way, refer to the Access Control Tracking System managed by the Access and Hearings Section of the HQ Design Office.

All applications proposing an installation anywhere within limited access or that require access to or from limited access right of way must include:

• Encroachment Within Full Access Control Right of Way Variance Request Justification Questionnaire (see Appendix B).

(f) Aerial Installation Within Scenic Class A or B – The Scenic Classification Policy exists to preserve scenic vistas along or over state highways, and it applies to any aerial or surface utility. Scenic classification does not apply to subsurface utilities.

Generally, installations proposing to install aerial facilities within Scenic Class A or B are a variance to WSDOT policy and require reasonable justification. At its option, the department may allow aerial facilities proposed within Scenic Class AX or BX if acceptable mitigation measures are applied. (See 120.08, Scenic Classification Policy, for guidance on scenic classes.)

All applications proposing an aerial facility within Scenic Class A or B must include:

- Scenic Classification Variance Request Justification Questionnaire (see Appendix B).
- (g) Control Zone Location I and II Utility Objects Locate all utility objects outside the Control Zone in order to maintain a highway free from objects that may be struck by errant vehicles. Installations that are proposed to be installed inside the Control Zone (Location I or II) must be supported by sufficient justification for review and approval. (See Chapter 9, Control Zone, for detailed information on Control Zone requirements.)

All applications proposing the installation of a Location I or II aboveground utility object must include:

- Control Zone Location I and II Variance Request Justification Questionnaire (see Appendix B).
- Utility Object Relocation Record (see Appendix B).

(4) Variance Justification Review

Justification packages are sent to be reviewed and approved by the appropriate region and Headquarters specialty groups. Conditions and situations vary from installation to installation. Specialty groups that may need to be involved in variance reviews include, but are not limited to, the following:

Best Practice

- Area maintenance personnel
- Region Environmental Office
- Region Traffic Office
- · Region project offices
- Region Development Services
- HQ or region Materials Lab

- HQ or region Hydraulics Office
- HQ Bridge and Structures Office
- HQ Geotechnical Division
- HQ Access and Hearings Section
- FHWA
- Survey Support Unit

(5) Variance Approval

Certain variances are delegated to the Regional Administrators for approval; others require the approval of the HQ Utilities, Railroad, and Agreements Manager after concurrence by FHWA. (See 100.06, Approval Authority, for a specific list of delegated approvals, and Figure 100-8 for general guidance and a flowchart outlining the process.)

Each region should develop a system for the processing of region-delegated variance approvals.

- (a) **Headquarters Approval Transmittals** Variance approval requests should be prepared for signature and forwarded to the HQ Utilities Unit. Contact Headquarters early in the approval process. A preliminary submittal is recommended for review, comments, and any additional information needed. As such, all Variance Request packages must contain a completed Justification Questionnaire.
 - 1. **Application Package** All variance approval requests transmitted for Headquarters approval must contain:
 - An Application for Utility Permit or Franchise form with the utility's signature.
 - Special Provisions for permits and franchises.
 - Utility Facility Description.
 - Appropriate permit or franchise exhibits.
 - Approved Traffic Control Plan, if required.
 - Approved TESC Plans, if required.
 - Approved Dewatering Plan, if required.
 - 2. <u>Variance Request Package</u> A memorandum providing the following information must be attached as a cover to the Variance <u>Request Package</u>.
 - Description of the variance with a reference to the appropriate part of the *Utilities Accommodation Policy* for which a variance is being requested.
 - Highway classification.
 - Region review effort, comments, and support.
 - Justification Questionnaire.
 - · Access type.
 - · Scenic classification.
 - ADTs.
 - Method of construction and maintenance access.
 - Maintenance Plan (if appropriate).
 - Bridge data (if appropriate).
 - Other pertinent information that may have a bearing on approving authority's signature.

120.15 Casing, Conduit, Innerduct, and Encasement

(1) General Requirements and Considerations

WAC 468-34-210

Encasement or casing of utilities within the roadway prism is necessary for a variety of reasons, including constructibility, code requirements, or other situations. When considering utility installations within the right of way, WSDOT's review should not focus strictly on the immediate construction impacts of the installation, such as with open cuts. Attention should also be paid to the preservation of the roadway and the long-term effects the proposed utility may have upon continued operation, maintenance, and improvement of the highway. Issues to consider include:

WAC 468-34-210

- Pressurized pipe rupture or leaking.
- · Leaking of hazardous, caustic, or combustible materials.
- Utility maintenance or improvements that may require removal or replacement of carrier pipe or conduit.
- Utility relocation.

WAC 468-34-210 WAC 468-34-210(3)(a) and (b)

All pipeline installations shall meet the requirements outlined in this section. Any application for utility accommodation proposing to install a utility without casing as defined under Required Casing Conditions (below) is a variance to WSDOT policy. (See 120.14, Variances: Types, Treatment, and Approval, for detailed guidance on justification procedures.)

(2) Required Casing Conditions

Casing of utilities is required for the following situations and conditions:

- Utilities installed under completed limited access highways or freeways.
 Casing shall extend from right of way line to right of way line on all access controlled rights of way.
- Utility crossings where casing is required by appropriate industry code or special conditions.
- Pressurized carrier pipe installed within the roadway prism, including pipe installed longitudinally under the roadway.
- Pipelines carrying transmittants that are flammable, corrosive, expansive, energized, or unstable.
- Utility installations where local features, embankment materials, construction
 methods, or other conditions indicate any possibility of damage to the protective
 coating of carrier pipe during installation. It is the responsibility of the utility to
 provide evidence that the pipe coating will not be damaged during installation.
- Installations at locations such as freeways or other high-volume or controlled access highways where the current or future insertion, removal, replacement, or maintenance of utilities would avoid open trench construction.
- Protection of the utility from external loads or shocks both during and/or after construction.
- As a method of conveying leaking fluids or gasses away from the area directly under the roadway to a point of release at or near the right of way line or to an established highway drainage containment facility.

WAC 468-34-210 WAC 468-34-210(1)(a) AASHTO WAC 468-34-210(1)(b) WAC 468-34-210(1)(d) WAC 468-34-210(2)(a) WAC 468-34-210(2)(b) WAC 468-34-210(2)(c) WAC 468-34-210(2)(d)

(a) Exceptions to Required Casing Conditions – Casing is required for all conditions defined by this section. Except as outlined below, no exceptions to casing requirements should be allowed for utility installations that might otherwise be installed using open trench construction methods or in advance of highway construction. All utility installations that require encasement but are proposed to be installed without encasement must be justified as defined by this manual. (See 120.14, Variances: Types, Treatment, and Approval, for additional guidance regarding variance justification.)

WAC 468-34-100 WAC 468-34-210(3) WAC 468-34-210(3)(a)

The exceptions to casing are as follows:

WAC 468-34-210(3)(c) WAC 468-34-210(3)(b)

- Uncased crossings for local service connections of 1-inch-diameter or less carrying natural or other gas across two-lane highways may be installed without casing.
- Pipelines conveying natural or other gas that meet the design, installation, and cathodic protection provisions of the Minimum Federal Safety Standards, 49 CFR, Part 192, and WAC 480-93, Gas companies – safety.

(3) Longitudinal Casing Installation

Longitudinal installations are typically not subject to casing requirements. In all cases, WSDOT should work with the utility to find alternative installation locations within the right of way that will avoid the need for longitudinal installations.

WAC 468-34-190

(4) Encasement Requirements: Materials and Construction

(a) **Crossing Length** – Casing shall extend a minimum of 6 feet beyond the edge of the roadway prism or back of curb (see Figure 120-9, Rural Casing Installation, and Figure 120-10, Urban Casing Installation).

WAC 468-34-210(4)

(b) **Seals and Annular Fill** – Casings shall be sealed at both ends. Casings over 12 inches in diameter shall have the annular spaces between carrier pipe and the casings filled with pressurized grout or blown sand unless otherwise authorized by WSDOT.

WAC 468-34-210(5) WAC 468-34-250(3)(c)

(c) Vents – Vents are required for all casings holding carrier pipe transmitting fuel where required by 49 CFR, Part 192, Minimum Federal Safety Standards. Vents shall be located as close to the right of way line as possible and free from vegetated cover.

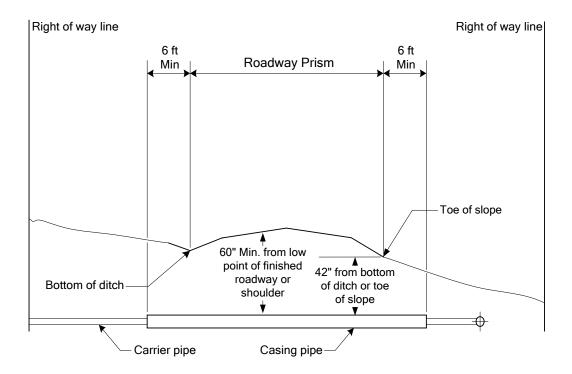
WAC 468-34-220(1)

(d) **Drains** – Drains are required for all casings holding carrier pipes that contain liquid, liquid gas, heavy gas, or other petroleum products. Drains should outfall to locations approved by WSDOT and where, if a rupture in the carrier pipe were to occur, it would not cause harm or damage to environmentally sensitive areas. Under no circumstances shall the drain or drain outfall be used as a wasteway for purging the carrier pipe unless specifically authorized by WSDOT.

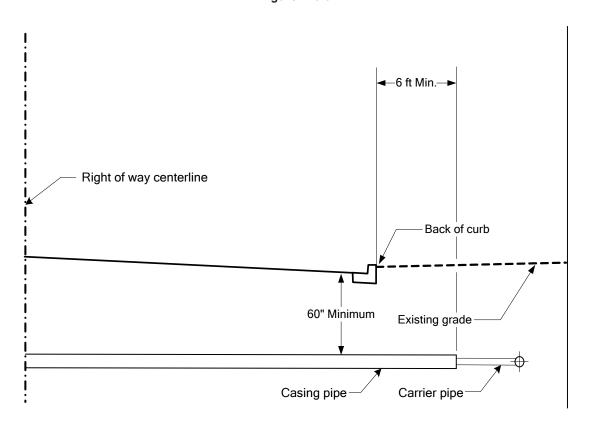
WAC 468-34-220(2)

(e) **Installations on Highway Structures** – Encasements within, upon, or near any highway structure require the advance review and approval of the region Bridge Maintenance Office, HQ Bridge Preservation, or HQ Bridge and Structures Office. (See 120.07, Bridges and Structures, for detailed guidance on structure attachments.)

WAC 468-34-210



Rural Casing Installation Figure 120-9



Urban Casing Installation Figure 120-10

130 Post-Approval Administration

130.01 Addenda to Approved Accommodation Documents

An addendum is any document or plan that revises, modifies, or supplements a previously approved utility accommodation document, becoming part of the approved utility installation.

Minor changes to previously approved utility accommodation documents often make resubmitting the entire permit or franchise application costly and impractical. An addendum allows the focused review of a minor change or addition to the approved permit or franchise and could avert the need to submit an entirely new application.

Note: Addenda should be used only prior to or during construction. Minor post-construction changes should be noted on as-builts.

(1) When to Use an Addendum

Addenda should be used when a revision to an approved permit or franchise is necessary, but submitting a complete new application is not practical. Examples of when an addendum may be an alternative to resubmitting the entire utility installation proposal for another review include:

- Revision to a Special Provision, such as a change in WSDOT's contact person, addition or modification to a provision, or correction of an error or omission.
- Changes in the location or scope of work that do not change the details of the overall approved installation.
- Changes in size, capacity, or quantity of the utility being installed.
- Changes, additions, or revisions to an exhibit such as the Traffic Control Plan (TCP), Temporary Erosion and Sediment Control (TESC) Plan, or other preapproved exhibit.
- Change in construction method(s).

Circumstances may warrant the use of a method other than an addendum to remedy a given situation. Consider each addendum separately based on the risk of the proposed change. Documentation may range from a simple letter approval or red-line correction for a low-risk revision, to complete addenda documentation. A new application may be the best solution for a higher level of risk. Check with the approving authority for guidance.

(2) When Not to Use an Addendum

Significant changes in the originally approved application will usually require submitting an entirely new application for complete review approval. Some examples where an addendum may not be appropriate include, but are not limited to:

- Impacts occur to a highway structure.
- Changes where a new approval process must be completed.
- Changes impact the access level of the highway where the utility is being installed.
- Changes impact a highway project.

 Due to the proposed addendum, the approval level authority changes to a higher approval authority from that of the originally approved accommodation document.

• Producing the addendum will require more work or expense to approve than submitting a new application.

(3) Approval

An addendum or other change to the originally approved accommodation document should be approved by the original approving authority. (See 100.06, Approval Authority, for additional guidance.)

(4) Components of an Addendum

It is important to maintain a record of addendum approvals. Records of addenda may consist of an e-mail or a simple addendum approval letter, to a complete set of formal addendum documents (see sample in Figure 130-1). Under no circumstances should verbal authorizations be considered an appropriate method of revising an approved accommodation document.

- (a) **Formal Addendum Documentation** A complete set of formal addendum documents should consist of:
 - A cover letter with instructions to the permit or franchise holder explaining the addendum procedure.
 - Addendum documentation (see sample in Figure 130-1).
 - Addendum receipt (see sample in Figure 130-2).

(5) Confirmation Receipt

A confirmation receipt may be required for revisions or changes to approved documents. The receipt should include language that legally confirms or endorses the change. The need for a receipt should be considered depending on the significance of the change. The approving authority is the decision maker regarding the need for a confirmation receipt. (See Figure 130-2 for a sample receipt.)

(6) Procedure

The recommended procedure for processing changes or revisions to an approved accommodation document is as follows:

- Identify the item or issue that requires a revision or addition. Verify that an
 addendum to the original document is the appropriate method of amending
 the issue.
- If appropriate, initiate any necessary reviews.
- Process changes to permit or franchise documentation as needed.
- Obtain approval for the revisions or additions from the approving authority.
- Forward the addendum package to the utility owner with receipt confirmation, if needed.

Department of Transportation Olympic Region Utilities Office, Olympia, WA 98504

UTILITY FRANCHISE AMENDMENT NO. 6123, Amendment 12 SR 88, Milepost 35.56 to Milepost 41.02

ADDENDUM NO. 1

The General Provisions, Special Provisions, and Exhibits for this utility permit or franchise are amended as follows:

General Provisions

The following is added to item 16:

Costs incurred by the Department shall be billed to existing Jx Account No. 1234. Any and all costs and impacts incurred by the State to restore the project site to State contract 4321 specifications due to work performed under this franchise will be the responsibility of the utility.

Special Provisions

Exhibit A

On page 1, the following Department representative is revised to read:

John Engineer, P.E. 5720 Capitol Blvd. Tumwater, WA 98504 (360) 555-1212 E-mail: enginej@wsdot.wa.gov

On page 1 the following is added:

Item 9 is hereby added as an applicable provision.

On page 3 the following is added:

42. As agreed in the August 14, 2008 field meeting between the Department and the Utility, the Utility shall coordinate its work with the Department representative noted in Special Provision 1. It was agreed that the Utility will use the Department's contractor to reestablish any disturbed vegetation, landscaping, or planting previously completed by the Department and its contractors or subcontractors.

Page 1 of 1

Addendum Document Figure 130-1



Transportation Building 310 Maple Park Avenue S.E. P.O. Box 47300 Olympia, WA 98504-7300 360-705-7000 TTY: 1-800-833-6388 www.wsdot.wa.gov

ADDENDUM RECEIPT

UTILITY FRANCHISE NO. 10028 C AM 5 SR 123, Milepost 5.76 to Milepost 5.78

Addendum No. 1	
By my signature, I hereby acknowledge that Lam authorized by my compared organization to approve the above utility permit or franchise addendum are the revisions contained therein.	any or nd concur with
Signed and dated thisday of,	20
Sign name	
Print or type name	
Print or type title	
Print or type company name	
Print or type company address	
Print or type City, State, Zip Code	
Addendum documentation must accompany other utility permit or franchis documentation on the jobsite and is not effective until received by the Dep Please sign and return this page by mail, e-mail, or return fax.	

Addendum Receipt Figure 130-2

 Once addendum receipt confirmation is received, forward a copy of the signed addendum to the region Utilities Inspector. File the original addendum documentation in the accommodation document file.

- Forward a copy of any revisions, additions, or new approved applications to the original accommodation document recipients.
- File the original addenda documentation in the region accommodation file.

130.02 Extension of Installation Time

By signing the Application for Utility Permit or Franchise form, applicants agree to begin construction within one year from the date of approval of their application. Utility accommodation documents will be considered invalid if construction does not begin within the time frame indicated on the application. When this occurs, or if construction cannot be started within the one-year time frame, the utility must either apply for an Extension of Installation Time or reapply for a new accommodation document.

WSDOT Policy

(1) Purpose

The primary purpose of this time constraint is to ensure no changes have occurred in the scope of the installation or the method of construction from that originally approved. WSDOT should review the original documents to ensure no changes have occurred.

(2) Requests for Extension of Time

If construction has not begun within the one-year time frame, as determined by the application approval the applicant should (1) submit a written request for an extension of time to begin construction or (2) submit a new application. The request should include justification for the delay in construction start. WSDOT should review the request and make a reasonable effort to verify that no significant changes have been made in the scope or nature of the installation.

- (a) Cost Recovery If construction for an approved accommodation document has not occurred, the cost-recovery policies apply to the request for the extension of time. In the event additional reviews are warranted, accommodation cost-recovery policies may be instituted for the review costs necessary to acquire approval of the request.
- (b) **Requirements for Extension of Time to Begin Construction** For applications previously approved, but for which construction has not begun within the one-year period after the approval date, all of the following should be submitted or apply:
 - Written justification for the delay in construction start.
 - If changes have occurred, new plans for approval, along with application to be treated as a completely new submittal.
 - Approval should be by the original permit or franchise signatory or equal.

Additionally, items that should be considered on a case-by-case basis when an Extension of Installation Time request is received include:

- Meeting with applicant and WSDOT support personnel, as appropriate.
- Establishment of a reimbursable account <u>may be necessary for the additional</u> <u>review and/or meetings required, if the applicant does not have an active</u> reimbursable account.
- Reevaluation of existing Traffic Control Plans or new plans, as may be needed for revised installation plans.
- Review and approval by appropriate support groups.

130.03 As-Builts: Record Drawings

As-builts (or Record Drawings) are plans showing the actual installation location of the utility after necessary field adjustments.

Whenever there is an approved field change to the accommodation document, an As-Built shall be submitted to WSDOT within 90 days after the completion of the installation.

As-Built documents shall be submitted by the utility owner or its authorized agent, unless the WSDOT inspector documents the changes. These changes should be noted in the original accommodation document and in the Utility Franchise and Permit (UFP) database.

Changes to the proposed installation shall be submitted on new plan sheets or on existing plan sheets, with *additional* installations in red and *deleted* items in green.

Upon receipt of as-builts, make the appropriate changes in the UFP and the original accommodation document. New copies of the changes shall be sent to the original recipients.

130.04 Penalties

RCW 47.44.060

All persons, firms, or corporations that construct, operate, or maintain a utility or similar facility must first have, and have at all times and in full force and effect, a utility franchise or permit in the manner provided by law. Those found in violation of the law are guilty of a misdemeanor and may be liable for a civil penalty of \$100 per calendar day from the date notice is given.

Accommodation issues that need to be considered for penalties include, but are not limited to:

- Expired franchises.
- Utilities inherited by a Route Jurisdiction Transfer.
- Issues resulting from impacts from a highway improvement project.
- A breach of the terms of the approved utility permit or franchise.

(1) Notification and Department Action

Prior to attempting to formally collect any penalties, a three-step notification process must be followed:

- (a) Step 1 Make every effort to work in an informal, cooperative manner with utility owners to resolve issues for which penalties may be under consideration. Document all formal and informal contact with the utility while attempting to resolve the penalty issue.
- (b) Step 2 Send a certified letter to the utility per RCW 47.44.060. The notice must inform the utility owner that an Application for Utility Permit or Franchise must be submitted within 45 days or the utility installation must be removed from the right of way. The letter must indicate the location of the utility within the right of way.
- (c) Step 3 If no application has been received from the utility owner within 45 days, contact the HQ Utilities Unit. The HQ Utilities Unit will meet with the Attorney General's Office to discuss the next step that may need to be taken.

The utility owner has 45 calendar days from the date of receipt of the certified letter to apply for an accommodation document and comply with WSDOT's *Utilities Accommodation Policy*.

130.05 Utility Transfer of Ownership – Acceptance of Assignment

One of the key objectives of the utility accommodation process is to maintain accurate records of the type, capacity, location, and ownership of each utility located in the operating highway right of way. The Utility Transfer of Ownership process was created to document the ownership changes of existing utilities. Ownership changes have an effect on sureties, Franchise Renewals, and data management and administration. These areas should be taken into account when utility ownership transfers occur.

WAC 468-34-020(1)

(1) Benefits of Documenting Ownership Transfer

Accurate records benefit WSDOT by allowing the Region Utilities Engineers to contact utility owners in the event utility relocation is necessary to accommodate a highway improvement project.

(2) Transfer Requirements

The Utility Transfer of Ownership process is required whenever an existing utility:

- · Transfers ownership
- · Changes its name
- Makes a change in corporate structure

(3) Coordination and Responsibility

The lead for the Utility Transfer of Ownership process varies depending on the utility and the circumstances.

- (a) **Region-Only Transfers** Region Utilities offices should maintain a recordkeeping system that tracks individual accommodation document assignments for utilities that are restricted to within region boundaries, where the change in ownership will not affect other regions' business needs.
- (b) **Statewide Transfers** Utility Transfers of Ownership for utilities that cross region boundaries should be coordinated by the HQ Utilities Unit. This ensures statewide involvement in the transfer process and allows for coordination and communication of ownership and blanket surety issues.

(4) Effect on Accommodation Documents

There are secondary effects to accommodation documents when there is an ownership transfer. Those effects depend on the type of accommodation document, its status, and the location of the utility. (See 100.05, Accommodation Documents: Management and Administration, and 100.02, Types of Utility Accommodation Documents, for additional guidance on accommodation documents.)

- (a) Current Utility Franchises The ownership transfer process should not have an immediate effect upon current unexpired utility franchises. However, when franchises are involved in utility transfers of ownership, several issues must be confirmed and, if necessary, communicated to the new utility owner to ensure full disclosure of pending issues that will affect the utility.
 - 1. **Utility Franchise Expiration Date** Utility franchise expiration dates carry over to the new utility owner in the Utility Transfer of Ownership process. There is no change or adjustment in the franchise expiration date. It is important that WSDOT advise the company assuming utility ownership responsibility of any pending franchise expiration issues that will require Franchise Renewal.
 - 2. Transfer of Aerial Franchises in Scenic Class A or B Similar to notification of pending or currently expired franchises, it is critical to disclose to the company assuming utility ownership any existing or pending franchise expirations that will require an aerial facility to be removed and installed underground on highways within Scenic Class A or B. (See 120.08, Scenic Classification Policy, for additional guidance on scenic classification issues.)
- (b) **Transfer of Expired Franchises** Expired franchises are not legal documents; they have expired and are therefore not eligible for transfer from one entity to another. Before any transfer can legally take place, the original owner must renew the franchise, or the new owner must apply for a new utility accommodation application or Consolidation.
- (c) **Utility Permits** Utility permits are by nature perpetual documents. There should be little administrative effect to utility permits due to an ownership transfer. Surety issues and database name changes must be addressed.

(5) Effect(s) on Surety

Blanket sureties held by WSDOT insuring the previous utility owner should not be released until the ownership transfer process is complete. If the previous utility has installations pending release of surety, a new surety must be obtained by the new utility until the utility installations are eligible for release from surety. If the new utility plans to make additional applications for utility installations, the utility should be encouraged to obtain a blanket surety. However, the new utility also has the option of obtaining individual sureties for new utility installations. (See 110.04, Sureties, for additional guidance.)

Utility Transfers of Ownership for companies holding a blanket surety must be coordinated with the HQ Utilities Unit to ensure the existing blanket surety for the outgoing utility owner is released and replaced by an appropriate surety for the new utility owner.

(6) Document Administration

Use of a single Utility Transfer of Ownership form with an attached list of affected accommodation documents may be used to document the ownership transfer. A single form for each document being transferred is also acceptable. Regardless of the method, the Utility Transfer of Ownership form must list each accommodation document affected by the transfer. Regions should ensure each permit or franchise involved in the transfer has a copy of the Utility Transfer of Ownership form placed in each accommodation document file.

- (a) Utilities Database Updates to the UFP database relating to transfer of ownership are the responsibility of the HQ Utilities Unit. Contact Headquarters when changes need to be made to the database holder table, whether the transfer is region-specific or being done statewide.
- (b) **Filing: Regio**n Regional transfers of ownership should be maintained at the region Utilities Office. An appropriate file or data system should be maintained to track the changes in ownership of various utilities within the region.
- (c) **Filing: Statewide** The HQ Utilities Unit maintains a file or data system of statewide transfers of ownership as well as a database that tracks the historical changes in ownership of various utilities across the state.

(7) Utility Transfer of Ownership Form

Use <u>a</u> Utility Transfer of Ownership (<u>Acceptance of Assignment 224-051 EF</u>) form when transferring ownership of utilities between entities.

130.06 Abandoned, Deactivated, or Disconnected Utilities

Discovery of abandoned, deactivated, or disconnected utilities often results in project delays during highway improvement projects or maintenance activities. There is also a safety issue when locating underground utilities near other active utility lines. Whenever possible, the first goal should be to completely remove any utility facility no longer required by the utility owner, at the owner's expense.

When utility removal is infeasible, take appropriate steps to document and secure the abandoned, deactivated, or disconnected utility's status and ownership. Maintain an accommodation document on file to document the location, ownership, and status of abandoned, deactivated, or disconnected in-place utilities. (See 120.04, Pipelines, for guidance on abandoning pipes and casings.)

Certain utilities (such as pipes or casings) that are abandoned, deactivated, or disconnected but are not removed may offer opportunities for future utility installations without the need to install additional ducting or casings. Consideration should be given to the safety of the public, the condition of the existing utility, compliance with current standards, and other issues that may be evident.

If feasible, completely remove direct buried utility company facilities such as telecommunication lines, unless the facility lies under an existing roadway or environmentally or culturally sensitive land. If WSDOT has a need for such facilities and would benefit from acquiring ownership of such, then there may be a purpose for keeping the facilities in place.

(1) Removal of Hazardous Materials

Utility facilities that may have transported hazardous materials, or any utilities composed of hazardous materials, must be considered for removal, at the owner's expense, at the time of abandonment. Removal may also be delayed until some future time, as approved by WSDOT. Avoid placing the department in a position where it may need to pay for the future cost of removal and disposal of hazardous materials or contaminants.

(2) Options

Utilities that wish to abandon, deactivate, or disconnect utilities in place and avoid removal costs may do so, but only under specific circumstances. Facilities that are abandoned, deactivated, or disconnected in place remain the property and responsibility of the utility owner unless the owner wishes to transfer ownership to WSDOT and the department agrees.

- (a) Ownership Maintained by Utility Utilities that wish to keep ownership of deactivated or disconnected facilities that have been left within the operating highway right of way must maintain an accommodation document listing the facility as deactivated or disconnected.
 - Until abandoned, deactivated, or disconnected utilities are either removed or ownership is transferred to another organization, the utility facility remains the responsibility of the utility owner of record.
- (b) **Ownership Transferred to WSDOT** Utilities that wish to transfer ownership of abandoned facilities to WSDOT may do so, provided the department agrees to the transfer.

Requirements for such transfers are as follows:

- WSDOT must have a clear and present need for the facility.
- The utility agrees to release all future claims to the facility.
- The transfer must be at no cost to WSDOT, as the transfer is for the convenience of the utility.

Contact the HQ Utilities Unit if transfer of ownership is being contemplated by a utility.

(3) Documentation

Ownership of abandoned, deactivated, or disconnected utilities should be documented using a new and/or existing utility accommodation document. A file should be maintained in the region as described in 100.05, Accommodation Documents: Management and Administration. A database record should also be maintained listing the utility as "Inactive."

130.07 Undocumented Utility Installations

One of the primary goals of the WSDOT *Utilities Accommodation Policy* is to document location and ownership of utilities. Therefore, it is important to work in a cooperative manner with utility owners to record existing utility installations not already documented by WSDOT. When undocumented utilities are discovered, every effort should be made to work with the utility owner to properly document the existing installation. (See 130.04, Penalties, for repeated unauthorized installations.)

RCW 47.44

(1) Level of Notification

When informing a utility of an undocumented utility installation, it should be assumed that the utility owner desires to comply with the WSDOT *Utilities***Accommodation Policy**. Generally a phone call to the utility is sufficient to begin the documentation process and remedy an undocumented installation. Occasionally, additional and more formal notification may be necessary.

- (a) **Initial Notification** Initial notification to a utility owner should start informally with a phone call or an e-mail. Approach the utility with a collaborative attitude, as formal documentation of utility location and ownership benefits both WSDOT and the utility.
 - Document all contact, including date, time, contact name, and outcome of the communication with the utility.
- (b) Additional Notification Additional contacts with undocumented utility owners should be progressive in nature, working toward more formal communications as time and level of cooperation from the utility dictates. This may involve additional informal communication or more formal methods (such as return receipt letters) as circumstances dictate, with the end goal of receiving formal application from the utility and subsequent utility location and ownership documentation by WSDOT.
 - Document all communication with the utility as discussed under Initial Notification above.
- (c) **Final Notification** After exhausting all reasonable efforts to obtain compliance from the utility owner, WSDOT shall give final notice by Certified Mail that a franchise or permit is required or the facility must be removed. (See 130.04, Penalties, for additional guidance.)

(2) Existing Utilities Installed Contrary to WSDOT Policy

Existing utilities are not exempt from the *Utilities Accommodation Policy*. Documenting existing utilities should include language explaining the circumstances surrounding the installation, such as Route Jurisdiction Transfers.

- (a) **Route Jurisdiction Transfers** Highways transferred to WSDOT from a local agency will normally include existing utilities. A reasonable effort should be made to document noncompliant utilities, safety issues, and other situations that do not meet current department standards. Future utility or WSDOT projects should correct noncompliant utilities as needed or as defined elsewhere in this manual.
- (b) **Non-Route Jurisdiction Transfers** Existing utilities installed without prior approval that do not meet department policy should be treated on a case-by-case basis. Undocumented utilities that have been in place for a long period should be documented and, if noncompliant and there is no history of problems, reinstalled or corrected when an opportunity arises, such as during a highway or utility project.
 - Recently installed undocumented utilities should be handled on a case-by-case basis as well, but with greater scrutiny. If the utility meets WSDOT standards, it may be appropriate to document the installation. Utilities installed that do not meet department standards should be removed and installed correctly, or a variance should be obtained. (See 130.04, Penalties, for additional guidance.)
- (c) Factors to Consider Various elements of the *Utilities Accommodation Policy* must be considered when reviewing how the undocumented utility was installed. For example, utilities must meet Control Zone requirements. If they do not, the facility must be corrected to meet the Control Zone Guidelines.

Subsurface installations must meet depth requirements. For example, if a buried cable installed within a ditch line is shallow enough to be impacted by highway maintenance operations, the utility may be instructed to bury the cable at the required minimum depth or relocate. However, if a buried cable installed near the edge of right of way does not meet depth requirements, the utility may be allowed to remain if determined reasonable by WSDOT. In all cases, document the reasoning and justification for the approval as with any variance justification.

Use individual judgment to determine the best course of action for each situation based on the contents of this manual and its references.

(3) Fees and Cost Recovery

WAC 468-34-020(1)

All fees and cost recovery efforts apply to the documentation of existing undocumented utility installations.

130.08 Turnback Areas and Construction Permits

The types of utility accommodation conditions that require coordination with local agencies are:

- Construction permits
- · Turnback areas

Each of these types of construction conditions involves similar coordination efforts with local agencies to ensure the local agency will accept ownership of the utility installation after completion of construction. Because of ownership issues, both types of utility accommodation situations must be treated differently.

(1) Construction Permits

Construction permits are used when a highway project will affect existing local agency right of way. The permit is a temporary right of entry to construct highway improvements. WSDOT has no property rights or utility accommodation approval authority within construction permit areas.

(2) Turnback Areas

Turnback areas are new or existing rights of way belonging to WSDOT that are planned to be transferred to a local agency once highway construction is complete. The department, as fee title owner, has utility accommodation approval and oversight authority for these areas until title to the area is transferred to the local agency. However, to help ensure acceptance of turnback areas after highway construction, any utility installations within the area should be coordinated with the local agency.

Utility accommodation applications located within turnback areas or construction permit areas should be treated differently than utility accommodations within other areas of highway operating right of way, as defined in this section.

(a) Coordination With Local Agency – In all cases, the local agency has an interest in the location and installation of utilities within turnback areas or construction permit areas that are temporarily managed by WSDOT. Approval of all utility accommodation applications within these areas should be coordinated with the local agency, as well as the project construction office administering the project, to avoid construction conflicts between the utility installation and highway construction efforts.

(3) Turnback Process

To ensure turnback areas involving utility accommodation or relocations are accepted by local agencies at the end of the process, every effort should be made to include them in utility accommodation. Refer to the *Agreements Manual* for detailed information on the turnback process.

(a) **Initial Meeting** – An initial meeting should be held to discuss turnback issues.

WSDOT functional areas should include Maintenance, Local Programs, Utilities, Traffic, and others as warranted. Utility owners should also be included in the meetings.

Utility accommodation items that should be considered for discussion in the meeting include:

- Inform the local agency of any utilities that will be turned back to them after the project is complete.
- Discuss local agency utility accommodation standards and ensure utilities are installed or relocated accordingly.
- Review any terms the local agency may want to have included in the accommodation document, such as any Special Provisions, termination clauses, or other language.
- Manage documentation transfer (hard copy or electronic information).

This process will help ensure the local agency will accept any turnback areas that include utilities.

- (b) **Turnback Agreement Language** Ensure any project Turnback Agreements include a discussion of utilities to be turned over to the local agency.
- (c) **Approval** WSDOT approval of accommodation documents within turnback areas should not be granted until the local agency has provided written concurrence of the installation.
- (d) **Turnback Area: Transfer to Local Agency** Approved accommodation documents for utility installations within turnback areas must be sent to the local agency after transfer of ownership. Prior to transfer, the local agency may ask for informational copies of approved accommodation documents. These should be provided if requested.

The region should consider maintaining informational copies of transferred accommodation documents after the transfer is completed. Informational copies may be necessary in the future because of claims issues, future highway projects, or other situations.

(4) Construction Permit Areas

- (a) Construction Permit Area: Utility Accommodation Jurisdiction The local agency retains jurisdiction for the processing and approval of accommodation documents within construction permit areas. Approval of proposed utility installations within construction permit areas is the responsibility of the local agency.
- (b) Construction Coordination Because of construction coordination issues, WSDOT has a vested interest in reviewing and concurring with the proposed utility installation if it affects the department's construction project. The region Utilities Office should work with the local agency to ensure the proposed utility installation is coordinated with the highway project.
- (c) Postconstruction For postconstruction installations where roadway construction is substantially complete but the construction permit remains in effect, the requesting utility should be referred to the local agency for processing and approval of the proposed installation.
- (d) **Approval** Approval is provided by the local agency.

130.09 Compliance Reviews

In order to reasonably ensure regions are administering the *Utilities Accommodation Policy* consistently statewide and within the guidance provided in this manual, Compliance Reviews will be conducted. The HQ Utilities Unit will review each region's utility permit and franchise approval process at least biannually. The review will involve a representative sample of the regions' approved permits and franchises, as determined by the HQ Utilities Unit.

(1) Compliance Review Areas

The following accommodation areas will be reviewed for compliance with this manual and the *Utilities Accommodation Policy*:

· Approval authority

- Variances from WSDOT policy
- Application requirements
- Justification procedures for variances

(2) Compliance Review Findings

Findings of inconsistent or procedural deficiencies will be discussed with the region. The HQ Utilities Unit and the Region Utilities Engineer will develop a cooperative solution to the findings of the Compliance Review. Any identified improvements relative to processes or standards will be shared with other regions for consideration and possible revision to policy or guidance.

- 200.01 General
 200.02 Utility Property Rights
 200.03 Preliminary Engineering Agreements
 200.04 Construction Agreements
- 200.01 **General**

This chapter is intended to be a resource for guidance in processing and administering utility agreements: specifically, Preliminary Engineering Agreements and Construction Agreements. These agreements are typically associated, directly or indirectly, with a transportation improvement project. An agreement is required to define the roles, requirements, and cost responsibilities between the Washington State Department of Transportation (WSDOT) and the utility.

(1) Preliminary Engineering Agreements

Preliminary Engineering (PE) Agreements are normally used when a utility requests reimbursement for preparing a cost estimate and a relocation plan where WSDOT is obligated for all or a portion of the utility relocation costs (see 200.02, Utility Property Rights). PE Agreements can also be used by the department to obtain reimbursement for design costs when the utility requests that work be included in a WSDOT contract.

For guidelines, examples, and the approving authority on PE Agreements, see 200.03, Preliminary Engineering Agreements.

(2) Construction Agreements

Construction Agreements are the most common agreements and are used for several different types of applications. Examples of when to use this type of agreement include the following:

- When a WSDOT project impacts a utility facility in which the utility has an
 easement or some type of compensable property interest (see 200.02, Utility
 Property Rights), WSDOT is obligated to pay for its relocation costs and
 replacement easement and/or fee title property interest. Typically, the utility
 would perform the removal of its facilities and construct its new facilities within
 its replacement property. Work would be covered under a Utility Construction
 Agreement, Work by Utility State Cost (DOT Form 224-053 EF).
- When a utility requests that WSDOT include construction of the utility's facilities, such as conduits, water, or sewer lines, as part of a WSDOT project, that work would be covered under a Utility Construction Agreement, Work by State Utility Cost (DOT Form 224-062 EF). The utility in this case would be responsible for all actual direct and indirect costs, including, but not limited to, WSDOT contract administration, mobilization engineering, and overhead costs.

For guidelines, examples, and the approving authority on Construction Agreements, see 200.04(1), Construction Agreement Forms.

(3) Scoping Phase

During the Scoping Phase, specifically on projects requiring new rights of way, the region Utilities Office shall review the project in detail. If utilities are present within the proposed right of way take, there is a good chance a utility agreement and a replacement easement and/or fee title property interest will need to be addressed in the project. Addressing potential agreements early will help build and generate better schedules and estimates.

Early in the Design Phase, each utility shall be notified in writing of the WSDOT project so that it can budget, schedule, and address its relocation needs, and perhaps request to include utility work in the WSDOT project's contract. This will provide WSDOT time to properly schedule and incorporate the agreement work into the project schedule. All utility agreements shall be fully executed prior to contract advertisement.

(4) Definitions

For definitions, see Appendix A, Glossary.

(5) Policies Governing State and Federal-Aid Agreements

23 Code of Federal Regulations (CFR) Part 172, Administration of Engineering and Design Related Service Contracts

23 CFR Part 645, Subpart A, Utility Relocations, Adjustments, and Reimbursement

23 CFR Part 645, Subpart B, Accommodation of Utilities

Program Guide: Utility Relocation and Accommodation on Federal-Aid Highway Projects, Federal Highways Administration (FHWA). Regions will inform utilities of the location of this Program Guide: hwww.fhwa.dot.gov/reports/utilguid/index.htm

Utilities Accommodation Policy M 22-86, WSDOT

For further information, see Appendix C, Policy Guidance.

(6) Applicable State Laws

Chapter 8.26, Revised Code of Washington (RCW), Relocation assistance – real property acquisition policy

Chapter 47.12 RCW, Acquisition and disposition of state highway property

RCW 47.24.020(8), City franchise on city streets that form part of a non-limited access state highway

Chapter 47.28 RCW, Construction and maintenance of highways

Chapter 47.44 RCW, Franchises on state highways

For further legal references, see Appendix D and the RCW and WAC References.

200.02 Utility Property Rights

The region Utilities Office should work closely with Real Estate Services to ensure all utility property rights issues are addressed as early as possible.

(1) Compensable Real Property Interest

A utility is entitled to cost reimbursement for facility relocation and/or adjustment, as well as a replacement property interest, when the utility owns a compensable real property interest. The utility must produce the following to be eligible for cost reimbursement or replacement:

- A deed showing fee title ownership to the property.
- A deed showing easement rights to use the property.
- A court finding of prescriptive easement rights.

A city- or town-owned utility that is located within its street right of way along a nonlimited access state highway within city limits is entitled to utility relocation and/or adjustment cost reimbursement.

Note: Although RCW 47.44.030 provides for a utility cost reimbursement under certain circumstances, all but the first sentence of this statute has been found unconstitutional by the Washington State Supreme Court. Therefore, the utility is only entitled to reimbursement under the conditions listed above.

(2) Determining Utility Property Rights

A utility's compensable real property interest must be verified in order to determine whether an agreement is required and to select the proper agreement form.

(a) Utilities Located Within WSDOT Right of Way – The first step in determining utility property rights is to generate a franchise and permit listing for the project from the Utility Franchise and Permit (UFP) database. Where utilities are located within WSDOT right of way by franchise or permit, the cost for any adjustment or relocation will be at the expense of the utility. If the utility or its contractor performs the adjustment or relocation work, a utility agreement should not be required. If the utility would like any portion of the work to be performed by WSDOT or its contractor, a utility agreement will be required.

Adequate accommodation of utilities must be considered during development of a highway project. When determining right of way needs for a highway project, adequate space should be made available to locate utility facilities in a manner that does not interfere with the safe and efficient operation of the highway. To accomplish this goal, WSDOT may acquire the additional right of way necessary to provide a corridor for relocation of utilities.

Not all utilities located within WSDOT right of way have been authorized by a *current* franchise or permit. A utility is illegally located if it does not have a *current* franchise or permit or documented property right. In these cases, the utility must pay all its own costs and apply for a franchise or permit from WSDOT if the utility chooses to remain within the right of way. A utility's application for a franchise or permit and/or to maintain existing facilities within the right of way does not guarantee that WSDOT can issue a franchise or permit for such facilities.

In some instances, utilities are located within WSDOT right of way by easement, or WSDOT may have an easement across property owned by others. If a documented easement exists, it should be shown on the official right of way plan for that section of highway. The cost for any adjustment or relocation will be at WSDOT expense, and a utility agreement will be required. Utilities located within WSDOT right of way by easement are not listed in the UFP database. Utility representatives should provide documentation defining where their facilities are located within an easement. If possible, WSDOT should verify whether the utility-provided easement legal description actually covers the area in which the utility is located, to ensure the utility occupies the claimed easement location. Sometimes, a utility does not occupy a claimed easement location.

On nonlimited access highways within city or town limits, only the city or town has the authority to issue franchises or permits. Therefore, utility facilities located on these rights of way will not show up in the UFP database unless an "informational" permit or franchise has been filed and entered. Typically, when utilities that are not owned by the city are located within the city street/state highway right of way, they have been issued a permit or franchise by the city or town. You should research the city or town records for such franchises or permits. Utility adjustment or relocation should be at the utility's expense. However, read the city or town franchise and/or permit conditions; if there is a question, seek legal assistance. If a city-owned utility requires adjustment or relocation, WSDOT is responsible for the cost of relocation because the city or town owns the underlying right of way.

(b) Utilities Located Outside WSDOT Right of Way – In order to determine utility property rights outside WSDOT right of way, title reports for each affected parcel must be obtained and reviewed. Review of the title reports should include a search for utility easements. Where utilities hold easement rights on private property, the cost for adjustment or relocation will be at WSDOT's expense. It may speed up the process during the scoping phase (see 200.01(3)) to request that the utilities produce copies of relevant deeds.

Title reports may not always describe an easement in enough detail. A copy of the actual easement document may be required in order to determine its exact location

If WSDOT or its contractor performs the adjustment or relocation work when the utility has a documented property interest, reimbursement for the relocation work will not be necessary because WSDOT is responsible for the costs. In this instance, a utility agreement will be required to specify contract terms covering the engineering design, plans, specifications, construction, and acceptance of the utility work. The agreement may include provisions for WSDOT to reimburse utility costs for design review or inspection. If the utility or its contractor performs any portion of the work, a utility agreement will be required because WSDOT is responsible for the costs.

Where utilities are located on their own property by fee title, the property should be identified by its own parcel number on the official right of way plan and a title report obtained for the parcel. In this case the cost of adjustment or relocation of the utility will also be at WSDOT's expense, including a possible replacement property interest.

Where utilities are located on another public agency's right of way by permit, franchise, or city ordinance, and adjustment or relocation is required by a WSDOT project, the cost of the work is typically at the expense of the utility. However, in order to verify this, a review of the permit, franchise, or city ordinance should be made. If there is a question, seek legal advice.

(3) Compensation and Replacement of Utility Property Rights

A utility is entitled to just compensation for its compensable real property interest when: the utility documents its existing compensable real property interest; facility adjustment or relocation is required by a highway project; or the property interest is taken to the extent that the facility adjustment or relocation cannot be accomplished inside the utility's existing property right. Under these circumstances, WSDOT will follow (a) or (b) below:

- (a) Compensation The first option should be for WSDOT to compensate the utility for its property rights and issue a permit or franchise to authorize the utility to locate within WSDOT right of way. The region Real Estate Services Office will negotiate the compensation to be paid and prepare a quitclaim deed (see Quitclaim Deeds below) for execution by the utility, in conjunction with the region Utilities Office issuing the permit or franchise.
- (b) **Replacement** If unable to utilize option (a), WSDOT replaces the utility's property rights with the same type of property rights, in accordance with the guidelines listed below.
 - 1. Utility to Remain Within the Limits of Its Existing Property Rights and Within the New State Right of Way Limits The utility conveys its fee title or easement rights within the new highway right of way limits to WSDOT by quitclaim deed. In turn, WSDOT conveys by quitclaim deed a replacement easement to replace all or a portion of property acquired by the WSDOT, subject to appropriate conditions (see Replacement Easements below). If WSDOT replaces a fee title ownership with an easement, the utility may be entitled to some compensation; the region Real Estate Services Office will negotiate the compensation to be paid.

Note: Where the utility's existing property right is an easement, WSDOT still conveys a new easement rather than acquiring the right of way subject to the existing easement. This procedure is recommended so the easement can include language applicable to the new conditions.

- 2. Utility to Be Relocated Outside the Limits of Its Existing Property Rights and Outside State Right of Way
 - Utility possesses powers of eminent domain Utility conveys to WSDOT by quitclaim deed property rights within the new highway right of way limits. WSDOT acquires on behalf of the utility an easement or fee title (as appropriate) and transfers it to the utility, or the utility acquires an easement or fee title (as appropriate) and is reimbursed by WSDOT for the new corridor outside the state's new right of way limits.
 - **Utility does not possess powers of eminent domain** Utility conveys to WSDOT by quitclaim deed property rights within the new highway right of way limits. WSDOT acquires additional right of way and

thereafter conveys an easement to the utility located within the state's new right of way. If WSDOT replaces a fee title ownership with an easement, the utility may be entitled to some compensation; the region Real Estate Services Office will negotiate the compensation to be paid.

Note: Where the utility's existing property right is an easement, WSDOT still conveys a new easement rather than acquiring the right of way subject to the existing easement. This procedure is recommended so that the easement can include language applicable to the new conditions.

- (c) **Quitclaim Deeds** Quitclaim deeds are prepared by the region Real Estate Services Office. This process must be completed for Real Estate Services to obtain clear title to the right of way. The quitclaim deed may indicate a monetary value for which the utility is to be compensated for relinquishing its rights.
- (d) **Replacement Easements** When WSDOT is acquiring an easement for transfer to a utility or granting an easement within WSDOT right of way, the easements are shown on WSDOT's official right of way plan. The replacement easement deed granted to the utility is described in accordance with the terms of an agreement.

Replacement easements remaining within WSDOT's right of way are subject to specific conditions, which will be negotiated with Real Estate Services.

200.03 Preliminary Engineering Agreements

A Preliminary Engineering (PE) Agreement is required when a utility requests reimbursement for design work, preparation of a cost estimate, and/or preparation of a relocation/construction plan. This applies only if WSDOT is financially responsible for all or a portion of the utility's facility relocation costs. Prior to entering into such an agreement, the utility must be proven to have a documented property right showing that it is eligible for reimbursement (see 200.02, Utility Property Rights). A PE Agreement is also required if WSDOT includes the relocation or construction of the utility's facility in a WSDOT project's contract, regardless of whether or not WSDOT is responsible for the utility's costs.

Federal Highway Administration (FHWA) policies and procedures, with respect to the preliminary engineering for phases of federal-aid highway projects, are explained in plain language in the *Program Guide: Utility Relocation and Accommodation on Federal-Aid Highway Projects* (**) www.fhwa.dot.gov/reports/utilguid/index.htm). The Program Guide includes the sections pertaining to utilities contained in the Code of Federal Regulations (CFR Title 23) that is interpreted in the Program Guide's plain language section. Observance of the federal regulations is required on projects involving any amount of federal funding. WSDOT has adopted this Program Guide and the attendant federal regulations for application to all fully WSDOT-funded highway projects as well.

(1) Preliminary Engineering Cost

The region Utilities Engineer and the utility may jointly determine the estimated cost of preliminary engineering. Preliminary engineering shall include a breakdown of labor hours, rates, materials, equipment, and any overhead costs with their percentages. Preliminary engineering can be performed by the utility, by a consultant hired by the utility, or by WSDOT.

If the utility has a consultant perform the preliminary engineering on its behalf, the utility and its consultant must agree in a written contract on the services to be provided and the fees for these services. Instead of a project-specific consultant agreement, the utility may use its existing continuing consultant contract for preliminary engineering services. However, the utility will need to demonstrate to WSDOT that such work is performed regularly by that consultant and that the costs are reasonable. The split in percentage of the work to be performed by the consultant and the utility is included in the heading of the PE Agreement.

The contract between the utility and its consultant, whether continuing or project-specific, may be subject to review by WSDOT. The utility is required to provide a copy of the consultant contract when requested to do so by the department. Contracts and associated preliminary engineering costs are subject to an audit by WSDOT or the FHWA, as appropriate. The utility and its consultant will be responsible for producing all the required records for any such audit.

(2) Preliminary Engineering Agreement Preparation

A cost estimate for the work to be performed is provided to you by either the utility, if it is doing its own design work, or by the Project Design Engineer, if WSDOT is doing design work for the utility. The estimate from the utility should have as much detailed cost information as possible. You should review the estimate to ensure the costs presented by the utility are reasonable. Overhead percentages are especially important because the overhead rates are often audited, and we want to make sure we are being charged appropriately. If you have questions about whether or not an overhead rate is reasonable, the Agreements Unit of the HQ Utilities, Railroad, and Agreements Section can assist with that determination.

The first step after receiving a cost estimate for the agreement, whether from the utility or WSDOT's Project Design Engineer, is to obtain an agreement number. This is done by initiating an Agreement Review Transmittal (ART) form in the ART system, which will automatically generate your agreement number. Information you need to provide on the transmittal includes:

- · State Route Number.
- Project title.
- Dollar amount of the agreement.
- Contractor (use the name of the utility the agreement is with).
- Contact person and phone number (list yourself).
- · Agreement Manager and org. code
- Start and end dates
- · Milepost limits
- · Vendor number
- If Chapter 39.34 RCW applies
- Retention time for the agreement
- Reason for the agreement (for example, relocation of a utility waterline on an easement or inclusion of utility waterline construction in a WSDOT project)

Indicate (by checking the box) whether the agreement is reportable under the contracting policy, and select the agreement type under the pull-down menu. (Utility agreements associated with a construction project will be Public Works/Capital Projects.)

Following its issuance, <u>include</u> the UT number in the header of the agreement, on each page of the agreement, and on each of the exhibits prior to sending the agreement to Headquarters for review or to the utility for signature.

(a) **Preliminary Engineering Agreement Forms** – There are two types of Utility Preliminary Engineering Agreement forms: Work by State and Work by Utility. The variations of these forms depend on who is paying for the relocations or new installations.

The standard form Utility Preliminary Engineering Agreement variations are:

- Work by State Utility Cost (DOT Form 224-301 EF)
- Work by Utility State Cost (DOT Form 224-072 EF)
- 1. Utility Preliminary Engineering Agreement Work by Utility Standard form agreements are used when preliminary engineering is performed by the utility's own forces or by a consultant retained by the utility, and some or all of the cost is WSDOT's responsibility. The standard form agreement is used whenever possible; however, unique circumstances may require the use of a nonstandard agreement. If a standard form agreement is altered in any way after the statement "IT IS MUTUALLY AGREED AS FOLLOWS," it is a nonstandard agreement and requires "approval as to form" by the Attorney General's Office (AGO). AGO approval as to form is also required if the exhibit changes the terms of the standard form agreement.
- 2. Utility Preliminary Engineering Agreement Work by State Standard form agreements are used when a utility requests that WSDOT include utility relocations or construction of its facilities in the WSDOT project contract. In these cases, at least a minimal amount of preliminary engineering work will have to be performed by WSDOT. The financial responsibility may be the utility's or WSDOT's, depending on the utility's property rights. Even if WSDOT is not doing the actual design of the utility's facilities, WSDOT should recover the costs it incurs to incorporate the utility's plans into WSDOT's project contract unless the costs are WSDOT's responsibility.

If the utility is responsible for any preliminary engineering cost for work to be performed by WSDOT, a utility agreement is required. If WSDOT is responsible for all costs, an agreement may or may not be required, depending on the individual circumstances.

(b) **Preliminary Engineering Agreement Elements** – The appropriate standard form agreement or nonstandard agreement will be used for the main body of the agreement. The legally binding sections of the agreement begin after the statement "IT IS MUTUALLY AGREED AS FOLLOWS." The "WHEREAS" sections explain the conditions and any relevant information pertaining to why the agreement is being entered into. These sections can be modified without being considered a change to the standard form agreement or requiring a nonstandard agreement, only as long as the changes do not modify the terms of the agreement.

(c) Exhibit A: Special Provisions – Exhibit A is used to further define those items of work that may be generally addressed in the body of the agreement or to clarify the specific work to be done. An Exhibit A should be limited to the actual work to be done and not used to modify or create agreement terms that address, for example, payment, right of entry, or indemnification. An Exhibit A is required if a standard form agreement is used. If a nonstandard agreement is used, work specifications may be included in the body of the agreement as long as it is appropriate to do so. Caution should be used to ensure the language in Exhibit A does not contradict the language in the standard form or nonstandard agreements; otherwise, the agreement could be found null and void and be indefensible in court. It is particularly important to avoid inconsistent terms between the Exhibit A and the standard form agreements, as they are usually not reviewed by the Attorney General's Office.

Exhibit A includes a statement of the reason the agreement is being entered into (usually needed if a standard form agreement is used). Do not repeat an agreement term in Exhibit A if it is the same. Remember to number each paragraph section.

Sections that Exhibit A should or may contain are as follows:

- 1. **Scope of Work** This section defines the work to be accomplished under the agreement, with a statement of the cost responsibilities of that work.
- 2. **Division of Work** This section describes the proposed work separately under the headings "Work to Be Performed by the State" and "Work to Be Performed by the Utility." Under each heading, the description of work should have sufficient detail to allow an accurate comparison between the work described in this section and the plan sheet exhibit. If no work is performed under one of the above headings, the heading is followed by the word "None." A comparison between this Exhibit A, the cost estimate exhibit, and the plan sheet exhibit must show continuity among all three.
- 3. **Betterment** This section states whether or not there is a "betterment" of the utility's facility that is not due to a statute, industry standards, or other justification acceptable to WSDOT. A betterment is any upgrade in a utility facility that is in excess of the "replacement in kind" (see Appendix A, Glossary) that the utility is entitled to as a result of its documented property right. When there is a betterment, the utility is responsible for all costs, including preliminary engineering costs, in excess of those it is entitled to for "replacement in kind."
 - *Note:* It is not a betterment if the increased capacity is due solely to a statute, industry standard, or other acceptable requirement that the utility has to meet.
- 4. **Financial Responsibility** This section states which party is responsible for the costs of the work and, if there is a shared cost, explains how the "proportional share" of cost responsibility for each party was determined. Percentages are often used for this purpose, and the percentages are derived from the estimated costs and applied to the actual costs. The percentages are most often determined by dividing the work between those portions of the facility to be relocated that are currently located with documented property rights (such as an easement, fee title, or court finding of prescriptive right) and those portions of the facility that have no documented property rights.

Note: Care needs to be taken with this method. If you divide based on just the lineal feet of the facility *on easements* versus the number of feet *not on easements*, the proportion may not reflect a real shared cost. The reason is that more expensive facilities may exist on one site and not on the other; for example, where a power facility has all the poles and aerial lines, except for one large vault not on an easement. If the shared cost does not recognize the higher cost of the vault in calculating the percentages, the shared cost will be skewed to the benefit of the utility facility on the easement.

- (d) **Exhibit B: Cost Estimate** Exhibit B must include the position title of the person doing the work (specific employee names are not to be used, as personnel may change during the life of the agreement), the rate per hour, the number of estimated hours, and the total for each position. It may also include such items as consumables (such as paper or printing), equipment, and transportation. When possible, the costs supplied by the utility should be used; however, the region Utilities Agreements Engineer may choose to transfer the information over to a WSDOT format for clarification. If this is done, a copy of the utility's estimate must accompany the agreement when you send the agreement to Headquarters. If the work is performed by WSDOT at the utility's expense, sales tax is not applied to engineering costs. Advance payments for work to be performed by the utility are not legally authorized (see Article 8, Section 5, Washington State Constitution, Gift of State Funds).
- (e) Exhibit C: Plan Sheets Exhibit C must consist of at least a vicinity map and the current location of any facility being relocated. The plans may show the proposed route for relocation, if known, with the understanding that this route may change during the course of the design of the relocation. If a new facility is being constructed where there was no existing facility, include a right of way plan showing the proposed area where the facility will be placed.
- (f) **Agreement Binding** The agreements are to be bound in light blue jackets with 40-pound bond paper backing. The jackets for the originals of the agreements are to be labeled "State Original" and "Utility Original." If a nonstandard agreement is with a city, the word CITY may be substituted for UTILITY in all appropriate sections of the agreement, including the label on the jacket of the agreement.
- (g) Preparation of a Nonstandard Preliminary Engineering Agreement The usual reason nonstandard agreements are required is because a utility's legal department has objected to the standard "Legal Relations" clause in the standard form agreement. When this is the case, the utility's legal representative will need to provide alternate language to be included in the agreement. If the language supplied by the utility is unacceptable to WSDOT, some negotiations involving both legal representatives may be necessary. Since it is a change to the agreement's legal language, this kind of change cannot be addressed in Exhibit A, Special Provisions, without creating a conflict in the agreement's language. Such a change would nullify the terms of the agreement, rendering it invalid and indefensible; therefore, a nonstandard agreement must be written.
 - 1. There is no format prescribed for nonstandard PE Agreements. The method typically used is to copy the standard form agreement language for the type of agreement being written into a separate Microsoft Word document and then make modifications to the agreement form as necessary. The nonstandard agreement should contain all of the information and exhibits

from the standard form agreement that are relevant to the nonstandard agreement.

Note: It is required that any nonstandard agreement be reviewed by Headquarters and, if necessary, be approved as to form by the Attorney General's Office before the agreement is sent to the utility for signature.

2. If the Exhibit A is not used in a nonstandard agreement because everything was covered in the main body of the agreement, Exhibit B, Cost Estimate, may become Exhibit A, and the plan sheets that are normally Exhibit C become Exhibit B.

Note: This is applicable only to an original agreement and may not be applied to an amended agreement where an Exhibit A, titled Special Provisions, was included in the original agreement.

3. If it is a nonstandard Agreement Amendment, the references must remain consistent with the original exhibit designations of Exhibits A, B, and C, with the number of the amendment added; for example, an Amendment 1 would have Exhibit A-1, Exhibit B-1, or Exhibit C-1 if the exhibits are modified. If the original nonstandard agreement referenced Exhibit A as the Cost Estimate, Exhibit A-1 must also be Cost Estimate. However, if final actual costs are known and are shown in the exhibit, the title should change to Exhibit (A or B) of Costs instead of Cost Estimate, since it is no longer an estimate. This applies whether the cost exhibit is Exhibit A or B.

(3) Preliminary Engineering Agreement Amendments

Typically, PE Agreements are amended whenever WSDOT or the utility will exceed the allowable cost estimates of the original and any previous amendments to the PE Agreement. Such amendments to the agreement should be finalized prior to the utility or WSDOT exceeding the cost estimate of the original agreement or prior amendments. It is not always possible to amend the agreement in time to avoid a project delay. If this is the case, the region Project Design Engineer, or the appointed authority for that project, needs to write a letter to the utility giving it permission to proceed with its design. The letter must inform the utility that WSDOT will not be able to reimburse the utility for its work until the Agreement Amendment is executed.

Amendments to standard and nonstandard Preliminary Agreements are written in the form of a nonstandard agreement and are sent to Headquarters for review. If the language, scope of work, and/or intent of the standard form agreement does not change, Headquarters can recommend region execution. If the amendment to the standard form does change the scope of work, intent, and/or language of the agreement, the amendment may require approval as to form by the Attorney General's Office (AGO). An Agreement Amendment's references to the exhibits must remain faithful to the original exhibit, with the number of the amendment added after the alphabetic exhibit designation; for example, if it is Amendment 1, it would have Exhibit A-1, Exhibit B-1, or Exhibit C 1. The review procedures for amendments to all nonstandard agreements will follow the same process as the original agreement, which requires review by Headquarters and the AGO.

Note: Previously, Agreement Amendments were called Agreement Supplements. The AGO determined that we should be amending agreements and not supplementing them. Therefore, if you see older agreements that either refer to or are named supplements, they were completed prior to this change in terminology.

(4) Agreement Processing for Region Approval

(a) Agreement Processing for Work by Utility's Own Forces or Work by State

- 1. The region prepares the standard form PE Agreement. The region then sends two originals (one labeled "State" and one labeled "Utility" or "City") of the agreement to the utility requesting signature by its designated authority. The designated authority is the person who has the right to sign the agreement on behalf of the utility. It is best to confirm who has such authority before sending the agreement to the utility for signature. The request needs to inform the utility to return BOTH (if you don't emphasize "both," you may get back only one) of the originals for final execution by WSDOT and that, upon final execution, the duplicate original marked "Utility Original" (or "City Original") will be returned to the utility.
- Following signature by the utility and return to the region of the duplicate originals, the Regional Administrator or a delegated representative signs the duplicate originals of the agreement. This authority varies from region to region.
- 3. Upon approval of a Work Order Authorization, the region notifies the utility that preliminary engineering work covered under the agreement may proceed as of the effective date of the agreement.
- 4. The region transmits the original of the fully executed PE Engineering Agreement to the HQ Division of Accounting & Financial Services (AFS), with a completed copy of the current Agreement Review Transmittal form (see Appendix B).

Note: The Agreement Review Transmittal form is required to set up the agreement in the accounting system and must accompany every agreement sent to the AFS. The effective date on the front or last page of the agreement and the Start Date in the Agreement Review Transmittal form must match. The Start Date is the date from which the utility can be reimbursed. If advanced authorization was given to the utility to perform the work prior to the execution date, the date it was authorized to start work—not the execution date—must show on the last page of the agreement.

(5) Agreement Processing

(a) Standard Form Agreement: Headquarters Review

- 1. The only time it is required that a standard form agreement be reviewed by Headquarters is when the facility is to be located longitudinally within Interstate right of way or there is to be open cutting of the roadway or shoulder by the utility. In these cases, the region prepares the standard form PE Agreement and electronically transmits the complete agreement to Headquarters in its preferred format. The region retains standard form agreement originals pending the HQ Utilities Unit's review and approval.
- 2. The HQ Utilities Unit prefers that all agreements to be reviewed be electronically submitted using level-playing-field software such as, but not limited to, MS Word, MS Excel, and, for scanned Exhibit C plans, Adobe PDF files. An Agreement Review Transmittal form (see Appendix B) is added to the database by the agreement writer, and the agreement documents are attached to an e-mail and sent to the Headquarters reviewer. The e-mail must include the request for review and the reason for the agreement.

(b) Nonstandard Agreements

1. An Agreement Review Transmittal form (see Appendix B) is added to the database by the agreement writer. The region prepares the nonstandard PE Agreement and electronically (by email attachment) submits the documents to the HQ Utilities Unit for review using level-playing-field software such as, but not limited to, MS Word, MS Excel, and, for scanned Exhibit C plans, Adobe PDF files.

- 2. The HQ Utilities Unit reviews the agreement and secures approval as to form from the Attorney General's Office for nonstandard agreements. The review includes, but is not limited to:
 - Inclusion of necessary documents: cost sheet, plan sheet, scope of work, Memorandums of Understanding (MOUs), Letters of Understanding (LOUs), and other documents mentioned in the body of the agreement.
 - Engineering issues: location of facility (vertical and horizontal), crossing locations, access breaks, material quantities, easements, and quantities.
 - Compliance with the *Utilities Accommodation Policy*.
 - Financial accuracy: materials, quantities, unit costs, hourly rates, benefits, travel costs, overhead rates, and calculations. Be sure the appropriate percentages are applied for engineering, contingencies, mobilization, and sales tax.

Note: LOUs do not create legally binding commitments.

3. The HQ Design Office obtains FHWA review/approval for all nonstandard PE Agreements for projects on the Interstate System.

(6) Headquarters Approval

The HQ Utilities Unit reviews the agreement for completeness, accuracy, acceptability of accounting, and compliance with applicable laws and policies. Upon completion of the Headquarters review, the agreement is returned to the region for consideration of Headquarters' suggestions/comments and for the opportunity to make changes. After region consideration, the agreement is returned to Headquarters. The HQ Utilities Unit then submits the nonstandard agreement to Attorney General's Office (AGO) for "approval as to form" (see Appendix A, Glossary). The language of the standard form agreement is preapproved as to form and no AGO review is required. However, you must make sure that the language in the exhibits does not contradict the language in either the standard form or nonstandard agreements, as this could render the agreement null and void and make it indefensible in court. If you have questions about whether or not language you are using in an exhibit is going to conflict, it is best to consult the HQ Utilities Unit for assistance and a determination.

The HQ Utilities Unit will either notify the region that the originals of the standard form agreement may be sent to the utility for signature or will return the originals of the nonstandard agreement with the AGO approval signature to the region for the utility's signature.

Do not have the utility sign the agreement until the HQ Utilities Unit's review and approval are completed.

(7) Post-Headquarters Processing

(a) **Region Processing Following Headquarters Review** – The region sends the duplicate originals of the agreement to the utility requesting signature by its designated authority. The request also needs to inform the utility that it must return BOTH of the originals for final execution by WSDOT and that, upon final execution, the duplicate original marked "Utility Original" (or "City Original") will be returned to the utility.

Following signature by the utility and return to the region, the Regional Administrator or delegated representative signs the duplicate originals of the agreement. This constitutes "final execution" of the agreement, and it is now a legally binding document. The region then sends the Utility/City original to the Utility/City and the WSDOT original to the HQ Utilities Unit, which will attach the Agreement Review Transmittal form and deliver it to the HQ Division of Accounting & Financial Services. This is for reviewed agreements only.

(8) Region Disbursement

Copies of the agreements are sent to the appropriate region recipients according to the requirements or needs as determined by each region. For Preliminary Engineering (PE) Agreements, the minimum dispersal would be to the Project Design Engineer and region Program Management. Other recipients could include the plan review staff, Project Construction Engineer, region Real Estate Services Office, and region Financial Services Office. The region Utilities Office shall maintain copies of all PE Agreements in its files.

- (a) **Programming of Funds** The region must have an approved Work Order Authorization and, when federal funds are involved, an approved Request for Federal-Aid Project Approval and Authorization. These forms are usually filled out and submitted by region Program Management when setting up the agreement in the accounting system.
- (b) Authorization to Proceed The date on the front or last page of the fully executed PE Agreement is the effective date of that agreement and must reflect the start of the work covered by the agreement. The effective date of the agreement and the start of work date on the Agreement Review Transmittal form (see Appendix B) must match. The Start Date is the date from which the utility can be reimbursed. If advanced authorization was given to the utility to perform the work prior to the execution date, the date it was authorized to start work—not the execution date—must show on the first page of the agreement.

Note: It is acceptable to send a scanned or faxed copy to the utility so the work can proceed without waiting for the mailed copy.

200.04 Construction Agreements

A Construction Agreement is required to be completed when:

- A WSDOT project impacts existing utility facilities located pursuant to a documented property right (see 200.02, Utility Property Rights); or
- A utility requests that its facility relocation and/or new installation work be included in the construction contract for a WSDOT project.

(1) Construction Agreement Forms

There are two types of Construction Agreement forms: Work by State and Work by Utility. The variations of these forms depend on who is paying for the relocations or new installation work (see 200.02, Utility Property Rights). The standard form Utility Construction Agreement variations are:

- Work by State Utility Cost (DOT Form 224-062 EF)
- Work by State Shared Cost (DOT Form 224-071 EF)
- Work by Utility State Cost (DOT Form 224-053 EF)
- Work by State State Cost (DOT Form 224-077 EF)
- City Construction and Maintenance Permit (DOT Form 224-035 EF)

These standard forms may not be altered in any way after the statement "IT IS MUTUALLY AGREED AS FOLLOWS"; otherwise, a nonstandard agreement must be used. Which standard agreement form to use will be determined by which party is responsible for what costs, whether a utility occupies state right of way by franchise/permit, or whether the utility is located on a documented property right (see 200.02, Utility Property Rights).

(2) Letter of Understanding (LOU)

The LOU is used by WSDOT to establish the scope, schedule, and responsibility of costs for adjusting utility facilities (such as manholes, valve boxes, or vaults) to finished grade as required by a department paving project. The utility has the option of adjusting its own facilities or letting WSDOT adjust the utility facilities under the WSDOT project. The department generally prefers to adjust these utility facilities as part of the paving project; as a result, the LOU is written to encourage the utility to allow WSDOT the right to adjust its facilities.

The use and application of the LOU for utility adjustments is at the region's discretion. (LOUs do not create legally binding commitments.) The document(s) are numbered and tracked according to each region's requirements.

(3) Nonstandard Agreement

When unusual or unique conditions exist, or when a standard form agreement is not applicable, a nonstandard agreement may be used. However, it should be used with the understanding that this type of agreement will need to be reviewed by the HQ Utilities Unit and approved as to form by the Attorney General's Office, thereby increasing the time required to complete the agreement.

(4) Agreement Exhibits

The Construction Agreement contains Exhibit A, Exhibit B, and Exhibit C, which are described in detail as follows:

(a) Exhibit A: Special Provisions

Exhibit A includes a description of work and a division of work. Please make sure the provisions of Exhibit A do not contradict the provisions of the standard form agreement or nonstandard agreement. Such contradictions cause ambiguity in the agreement, which will make it not enforceable. There is no need to repeat an agreement term in Exhibit A if it is the same. Further, number each paragraph

section. The following are brief summaries of some of the items that can be included in this exhibit:

- 1. **Scope of Work** This section defines the work to be accomplished under the agreement, with a statement of the cost responsibilities of the work to be done.
- 2. **Division of Work** This section describes the proposed work separately under the headings "Work to Be Performed by the State" and "Work to Be Performed by the Utility." Under each heading, the description of work should have sufficient detail to allow an accurate comparison between the work described in this section and the Exhibit C Plans. If no work is performed under one of the above headings, the heading is followed by the word "None." A comparison between Exhibit A, Exhibit B (Cost Estimate), and Exhibit C (Plans) must show continuity, not inconsistencies, among all three.
- 3. **Work by Contract** When the utility has a valid and continuing contract with a contractor(s) to perform utility facility relocation or new work, and if WSDOT has reviewed and approved the contract, the following statement is included in this exhibit:

The work shall be performed by (name and address of contractor) under a continuing contract authorized by the state.

If the utility enters into a specific contract or agreement with a contractor to perform all or part of the work required under the agreement, a reference is not required in Exhibit A. However, written approval of the bid and the contractor by WSDOT may be required. Submit the contractor's contract or agreement along with the bid documents to the HQ Utilities Unit for approval if required.

- 4. **Salvage** If salvage is anticipated, and the utility is expected to see a cost benefit from the salvage materials, that cost benefit is to be credited to the state. A brief description of the salvage is shown in Exhibit A and an estimate of salvage credit is included in Exhibit B, Cost Estimate. In a nonstandard agreement, the salvage issue may be addressed in the body of the agreement.
- 5. **Disconnect and Removal** If utility facilities will be removed by WSDOT's contractor and if WSDOT is liable for the costs, the following statement is included as part of Exhibit A:

The utility agrees to disconnect the facilities shown on Exhibit C	
that will be removed by the state's contractor at state expense with	in
() days of the request by the state.	

When a nonstandard agreement is used, the "disconnect and removal" statement may be included in the body of the agreement.

6. **Betterments** – A "betterment" is any upgrade in a utility facility in excess of the "replacement in kind" (see Appendix A, Glossary) that the utility is entitled to as a result of its documented property right. When there is a betterment, the utility is responsible for all costs in excess of those it is entitled to for "replacement in kind." It is not a betterment if the increased capacity is due solely to a statute, industry standard, or other acceptable

requirement that the utility has to meet. This section states whether or not there is a betterment of the utility's facility that is not due to a statute, industry standard, or other justification acceptable to WSDOT.

If the work involved does not contain a betterment, include a statement in Exhibit A stating that no betterment is involved in the work. In nonstandard agreements, this statement may be included in the body of the agreement.

Betterment credits are the financial obligation of the utility. No betterment credit is required when an existing facility's size or capacity is increased if the increase is required by governmental policy or regulations, local ordinance, or current design practices regularly followed by the utility in its own work or when there is a direct benefit to the WSDOT project. The region must retain copies of these regulations, ordinances, policies, and so on, as supporting project documentation. Documentation should show whether the betterment is for WSDOT's benefit or for the benefit of the utility.

- 7. **Accrued Depreciation Credit** This credit is required when there is a replacement of a major facility such as a building, pumping station, filtration plant, power plant, substation, or any other similar operational unit. The credit, if applicable, is included by an explanation in Exhibit A. A credit is not required for a segment of a utility's mains, pipelines, service, distribution, transmission lines, or similar facility, regardless of length. The accrued depreciation credit is based on a ratio between the period of actual facility service and the total useful life expectancy applied to the original cost. The value of the accrued depreciation credit and the calculations used to compute this credit shall be included in Exhibit B, Cost Estimate.
- 8. **Easements** When WSDOT grants a replacement easement to the utility for its relocated facilities, Exhibit A shall include a legal description of the easement, as well as the terms and conditions of the easement.
- 9. **Permit or Franchise** If a permit, franchise, or amendment to a franchise or permit will be issued to the utility for relocation or new work done under the agreement, include a statement that the utility shall apply for, and WSDOT will grant, the necessary permits, franchises, and franchise amendments (Chapter 47.44 RCW).
- (b) Exhibit B: Cost Estimate Exhibit B details the cost of utility relocation work or new installation work to be performed under the agreement. If the costs are known, this exhibit shall be titled "Cost Estimate." For Work by Utility Agreements, the cost estimate must show removal costs separate from installation costs. Removal and installation costs should be further broken down by labor, materials, and equipment. The cost estimate supplied by the utility for a Work by Utility Agreement is used in the format provided by the utility. As a guide, WSDOT may provide an example cost estimate for the utility to use in constructing its estimate. However, the utility is not required to follow the department's format. If WSDOT reformats the cost estimate prepared by the utility, include the original utility cost estimate as part of Exhibit B. Standard Bid Items, with their corresponding Standard Bid Item Numbers, are contained in the cost estimate when the agreement is for Work by State. Specific portions of some of the items in the cost estimate are as follows:

1. **Labor, Materials, and Equipment** – Provide labor costs for the number of hours estimated for each job title such as foreman, lineman, operator, and so on. The hourly rate for each title may include labor overhead, or the percentages for these may be added to the total direct labor costs. In either case, provide a breakdown list of these percentages in the estimate. List the material and supply costs in sufficient detail so it can be determined by review whether or not estimated costs are reasonable. The material items shall be identified by a common name (such as 50-foot wooden pole, 8-foot cross-arm, or 6-inch gate valve) and not just a letter or number code designation.

The utility may use code designations in the estimate if the utility provides WSDOT with a list of the corresponding common names for the material codes used. Overhead or handling costs for materials may be included in the estimate if the utility routinely charges these costs as a part of doing business and this can be supported by the utility's records. Under equipment costs, include the name or description of each piece of equipment, the unit rate of charge (such as miles or hours), and the estimated number of units.

- 2. **Betterment Credit** Additional costs resulting from the upgrade in size, material, or capacity of utility facilities, other than what is currently required by governmental policy or regulations, local ordinance, or design practices followed by the utility, shall be the responsibility of the utility. These additional costs shall be reflected in the cost estimate as a credit to WSDOT.
- 3. **Salvage Credit** When utility items removed from service are sold or reused by the utility, the value of these items shall be shown as a salvage credit in Exhibit B, which should list the description, quantity, and value of the items. The total salvage value shall be subtracted from the costs shown in Exhibit B, resulting in a decrease in the bottom line of the cost estimate.
- 4. Accrued Depreciation Credit A credit to WSDOT is required for the accrued depreciation of a utility facility being replaced, such as a building, pumping station, filtration plant, power plant, substation, or any other similar operational unit. Find a detailed discussion on accrued depreciation in FHWA's Program Guide: Utility Relocation and Accommodation on Federal-Aid Highway Projects, Publication No. FHWA-IF-03-014: www.fhwa.dot.gov/reports/utilguid/index.htm

A separate estimate detailing the computation of the credit is required as part of Exhibit B. If original cost figures for the facility being replaced are not available, contact the HQ Utilities Unit for the procedures used to establish the amount of accrued depreciation credit.

5. **Mobilization** – In Work by State Agreements, the utility is financially responsible for a portion of the total WSDOT mobilization costs if the utility does not have a documented property right. Mobilization is shown in Exhibit B as a cost to the utility based upon a proration of the cost of the work attributed to the utility to the total cost of the project. This proration is based on the actual bid prices received for the awarded WSDOT contract.

The cost estimate for Work by Utility Agreements may or may not include mobilization costs. When the utility uses its own labor and equipment, the mobilization costs may be included in the hourly rate submitted for labor and

equipment. Include a note in Exhibit B, after the Agreement Cost Summary, explaining the mobilization costs used in the agreement.

6. Sales Tax Applicability – Use the following guide to determine whether state sales tax is appropriate as an added item in the cost estimate. Use the Control Section Tax Tables (contact region Program Management for the current tables or rates) to determine the applicable sales tax rate. This is especially useful in determining whether sales tax is appropriate for work to be done inside the corporate limits of a city.

Conditions	Highway Owned by the State	Highway Not Owned by the State
The readjustment of utilities by utility forces at state expense (no sale made).	No	No
The readjustment of utilities by a contractor procured by the utility at state expense.	Yes	No
The readjustment of utilities by WSDOT's contractor at WSDOT's expense.	Yes	No
The readjustment of utilities by WSDOT's contractor at the utility's expense.	Yes	Yes

Sales Tax Applicability Figure 200-1

To further clarify when sales tax should be added to the estimate, see Sections 107.2(1) and 1-07.2(2) of the *Standard Specifications for Road, Bridge, and Municipal Construction*.

7. **Engineering Costs** – Engineering costs for Work by State Agreements are computed as a proration of the total cost of the agreement to the total cost of the project. The engineering percentage rate to be used for estimating and progress payment purposes shall be taken from the *Plans Preparation Manual*. Include a note in Exhibit B, after the Agreement Cost Summary, explaining the engineering costs used in the agreement.

8. Administrative Overhead

- a. **Indirect Cost Rate** When WSDOT performs work for a utility, WSDOT shall apply its current Indirect Cost Rate to the total project costs. The current Indirect Cost Rate is calculated by the HQ Division of Accounting & Financial Services (AFS). New rates must be approved by FHWA prior to WSDOT being able to charge them. The rates are then effective during the current federal fiscal year, which is October 1 through September 31 of the following year.
- Reciprocating Overhead Agreement If the utility is owned and operated by a municipality, and a Reciprocating Overhead Agreement¹ exists between the municipality and WSDOT, then the Indirect Cost Rate

¹ In a Memorandum from the Chief Engineer on April 29, 2010, the department was instructed that as of July 1, 2011, these agreements are no longer in effect, and as of June 2013, the use of Overhead Agreements will be discontinued.

is not applied. Include a note in Exhibit B, at the end of the Agreement Cost Summary, explaining that the Indirect Cost Rate was not applied to the agreement costs due to the existence of a Reciprocating Overhead Agreement. Show the agreement number and the effective date.

Regions request approval for new Reciprocating Overhead Agreements from the HQ AFS. New agreements will not be approved by the AFS unless WSDOT will actually receive a benefit by doing so. New agreements will also not be approved solely for the benefit of the city, town, or county. The region Accounting Office maintains a current list of Reciprocating Overhead Agreements.

- 9. **Cost Sharing** When WSDOT and the utility share the cost of the relocation, the method of establishing each party's share must be shown in Exhibit B. Show the shared costs in percentages using one of the following two methods:
 - The percentage was established by comparing cost estimates of work for which each party is responsible.
 - The percentage was established by comparing the length of the facility
 for which each party is responsible. This is acceptable only if the
 construction features are reasonably similar for each party's portion of
 the facility.

The first method is preferred because it eliminates the impact that variables can have on the cost of the work. Exhibit B should note that this percentage split is fixed and shall be applied to the actual cost of the work.

10. **Agreement Summary Sheet** – A page titled "Agreement Summary Sheet" may be included as the last page of Exhibit B of a Construction Agreement or an Agreement Amendment. The Agreement Summary Sheet will contain all costs attributed to a single agreement number, such as the original Construction Agreement and all subsequent Agreement Amendments. Following is an example of information on an Agreement Summary Sheet:

UT 97301 Construction Agreement	\$25,000
UT 97301 Amendment No. 1 Construction Agreement	\$15,000
UT 97301 Amendment No. 2 Construction Agreement	\$10,000
Total to Date	\$50,000

- (c) Exhibit C: Plans Maps and plan sheets included as part of a Construction Agreement are labeled as Exhibit C. The plans are a necessary and valuable part of the agreement and should be prepared with the same care and attention to detail as WSDOT's highway project plans. Plan exhibits must show the highway centerline and stationing, existing right of way line, new right of way line, and limited access line. If the utility work is involved in a current proposed highway project, the highway project plans may be used in place of the current right of way plan or combined right of way/limited access plans.
 - Show existing facilities that are (1) to remain in place and in use, or (2) to remain in place but be deactivated (or abandoned, under limited circumstances), but still owned by the utility.

• Show existing facilities that are to be removed or relocated as a heavy solid green line.

- Show relocated facilities or new facilities as a heavy solid red line.
- (d) Construction Agreement Processing If a Construction Agreement is warranted, the following procedures apply to the preparation and execution of the agreement:
 - 1. Obtain an agreement number by initiating an Agreement Review Transmittal (ART) form in the ART system, which automatically generates your agreement number.
 - 2. Prepare the agreement using one of the standard form agreements, or prepare a nonstandard agreement if necessary, and attach the appropriate exhibits. The agreement originals require jackets made of 40-pound light blue bond paper. The jackets of the original agreements are labeled as "State Original" and "Utility or City Original."
 - 3. All Construction Agreements are executed by the Regional Administrator or a delegated representative.
 - 4. When utility work is included in a proposed highway project, the Construction Agreement will be compared to the preadvertisement Plans, Specifications, and Estimates (PS&E) by the region Utilities Office. Inconsistencies may require an agreement amendment.
 - 5. All Construction Agreements involving longitudinal work within the right of way of the Interstate System require review by the HQ Utilities Unit and FHWA for compliance with state and federal laws and policies and accounting provisions.
 - 6. A Headquarters review may include input from the following offices:
 - The Agreements Unit of the HQ Utilities, Railroad, and Agreements
 Section will do an acceptability review. Any alterations to the agreement
 following the Agreements Unit's acceptability review require a
 subsequent review by the HQ Utilities Unit.
 - Headquarters offices that have specific expertise in areas of work included in the agreement will review the agreement and PS&E when the work is associated with a proposed highway project.
 - HQ Real Estate Services will review the agreement when there are changes in property ownership, including easement and/or quitclaim deeds or right of way revisions.
 - The Attorney General's Office will be asked for an "approval as to form" for all nonstandard agreements.

(e) Agreement Approval and Execution Procedure

1. **Standard Form Agreement: No Interstate Issues** – Send two originals to the utility for signature: one for a "State Original" and another for a "Utility or City Original." After both signed documents are received from the utility, obtain the signature of the Regional Administrator or delegated representative on both originals. Retain one copy for the region Utilities Office. Send the

executed State Original and a copy of the Agreement Review Transmittal form (see Appendix B) to the HQ Division of Accounting & Financial Services. Return the Utility or City Original to the utility. Send a copy of the agreement to region Program Management, the region Financial Services Office, and the Project Engineer's Office.

- 2. **Standard Form Agreement: Longitudinal Interstate Issues** E-mail a copy of the agreement to the HQ Utilities Unit for Headquarters and FHWA review and concurrence. After resolving any concerns by the HQ Utilities Unit and FHWA, follow the procedure for agreement approval and execution as outlined under Standard Form Agreement: No Interstate Issues (above).
- 3. **Nonstandard Agreements** E-mail a copy of the agreement to the HQ Utilities Unit for Headquarters review and concurrence. FHWA may need to review for an Interstate Agreement. After successful review by all interested parties, and an approval as to form by the Attorney General's Office, the HQ Utilities Unit will send a signed original back to the region. For approval and execution of the agreement, follow the procedure as outlined under Standard Form Agreement: No Interstate Issues (above).
- 4. **Letter of Understanding (LOU)** Send the LOU, signed by the region Utilities Engineer, to the utility by Certified Mail. The signed Certified Mail receipt will document that the utility received the LOU and was aware of all the terms and conditions stated in the LOU. When the utility decides to adjust its own facilities, it will either not return the LOU by the required date or it will return the LOU, indicating its rejection of the terms and conditions. For these situations, send a copy of the LOU to:
 - The Project Design Engineer, with a letter stating that adjustment of the
 utility's facilities should not be included in the WSDOT contract and
 that any utility facilities may be paved over unless they are provided
 for adjustment.
 - The Project Construction Engineer, with a letter stating that the utility will adjust its own facilities and that the utility should be invited to the Preconstruction Conference.

When the LOU is returned from the utility with a signature of acceptance, the document(s) are numbered and tracked according to each region's requirements. (LOUs do not create legally binding commitments.)

5. **Authorization to Proceed** – The date shown on the last page of the agreement is established as the date of authorization to proceed. This date is set after all Headquarters requirements are met and after the agreement is executed and an approved Work Order Authorization (WOA) is completed. Without an approved WOA, costs incurred under this agreement may be ineligible for coverage.

(5) Utility Agreement Amendment

An amendment is needed when unforeseen conditions require an increase that exceeds a set percentage of overrun agreed to in the original agreement, above the cost estimate in Exhibit B, or when the scope of work is significantly changed. The original agreement is modified by an Agreement Amendment covering said increase.

Amendments to standard and nonstandard Construction Agreements are written in the form of a nonstandard agreement and are sent to Headquarters for review. If the language, scope of work, and/or intent of the standard form agreement does not change, Headquarters can recommend region execution. If the amendment to the standard form does change the scope of work, intent, and/or language of the agreement, the amendment may require approval as to form by the Attorney General's Office (AGO).

An Agreement Amendment's references to the exhibits must remain faithful to the original exhibit, with the number of the amendment added after the alphabetic exhibit designation; for example, if it is Amendment 1, it would have Exhibit A-1, Exhibit B-1, or Exhibit C-1. Review procedures for amendments to all nonstandard agreements will follow the same process as the original agreement, which requires review by Headquarters and the AGO.

The region must have an approved Work Order Authorization and, when federal funds are involved, an approved Request for Federal-Aid Project Authorization and Agreement prior to commencement of the amendment work.

Appendix B

Utility Forms and Documents

DOT Form 130-017 EF	Agreement Review Transmittal	B-2
DOT Form 224-012 EF	Blanket Bond for Franchises and Permits	B-3
DOT Form 224-030 EF	Special Provisions for Permits and Franchises, Exhibit A	B-4
DOT Form 224-035 EF	City Construction and Maintenance Permit	В-7
DOT Form 224-048 EF	Individual Bond for Franchise or Permit	B-11
DOT Form 224-051 EF	Acceptance of Assignment	B-12
DOT Form 224-053 EF	Utility Construction Agreement Work by Utility – State Cost	B-13
DOT Form 224-062 EF	Utility Construction Agreement Work by State – Utility Cost* .	B-18
DOT Form 224-071 EF	Utility Construction Agreement Work by State – Shared Cost	B-24
DOT Form 224-072 EF	Utility Preliminary Agreement Work by Utility – State Cost	B-30
DOT Form 224-077 EF	Utility Construction Agreement Work by State – State Cost	B-34
DOT Form 224-301 EF	Utility Preliminary Agreement Work by State – Utility Cost	B-38
DOT Form 224-696 EF	Application for Utility Permit or Franchise*	B-42
DOT Form 224-697 EF	Utility Facility Description	B-44
DOT Form 224-699 EF	Application for Utility Permit or Franchise for United States	
	Government Agencies	B-45
DOT Form 422-004 EF	Inspector's Daily Report	B-47
DOT Form 422-004A EF	Inspector's Daily Report – Diary Page	B-48
DOT Form 422-014	Construction Project Diary	B-49
Authority Matrix		B-54
Assignment of Escrow Ac	ecount*	B-55
Blanket Crossing Agreem	ent With USBR	B-56
Category 4 Notice of Con	npliance	B-84
Control Zone Location I a	and II Variance Request Justification Questionnaire	B-85
Environmental Impact Ch	necklist	B-90
Limited Access Encroach	ment and Break Justification Questionnaire	B-92
Longitudinal Median Inst	allation Variance Request Justification Questionnaire	B-95
Notice of Filing		B-98
Open Cut Crossing Utility	y Trench Backfill Detail	B-99
Open Cut Pavement Requ	iest Letter	B-100
Open Cut Pavement Varia	nnce Request Justification Questionnaire	B-101
Quitclaim Deed		B-104
Roadway Prism Open Tre	ench Variance Request Justification Questionnaire	B-108
Scenic Classification Vari	ance Request Justification Questionnaire	B-111
Shallow Depth Installation	n Variance Request Justification Questionnaire	B-114
•	Record	
Utility Trench Backfill De	etail	B-118

Agreement Number	Task	Amendment	Region		Agreement Mana	ger	Org. Code
Agreement Review Type		Form No.	HQ Agreem	ent Revi	ewer		Received in HQ
Agreement Retention Six (6)	vooro F	Twonty Five (2)5) voors	Covent	/-Five (75) years		Completed Date
7 Igreement (Totalian 🗀 Six (0)		Chapter 39.34 I			7-Five (75) years		Completed Date
Payor/Payee Name and Address			- -	_			Start Date
							Date Executed
Project Title							End Date
							loyer ID Number / ndor Number
Project Description							
						roject Loca	
						R IP	То
						ontrol Sect	
					W	ork Order I	Number
					-	ad Aid Desi	at Number
					FE	ea Ala Proje	ect Number
Agreement Budget							
Agreement Budget Amount Payable by WSDOT	Allowed	d Overrun Perce	nt 📗	Report	able Under Per	formand	e Based
		%		Contra	cting Policy		
Amount Reimbursable to WSDO	Γ Advano	ce Payment Amo	ount				
	/ Reviewe	er)					
Notes to HQ (Specify Accounting							
Notes to HQ (Specify Accounting							
Notes to HQ (Specify Accounting							
Notes to HQ (Specify Accounting							
	ıte.						
Notes to HQ (Specify Accounting HQ Agreement Review Commer	ıts						
	ıts						
	uts						
	its						
	ts						
	ots						
	uts			Date		Phone	

Agreement Review Transmittal
DOT Form 130-017 EF



Blanket Bond for Franchises and Permits

		No
KNOW ALL MEN BY THESE PRESENTS: That we,		
of County		as Principal, and
<u> </u>		bound unto the STATE OF WASHINGTON
in the sum of \$10,000 DOLLARS, for payment of which to the	· ·	n, we jointly and severally bind ourselves,
our heirs, executors, administrators, and assigns, firmly by the	ese presents.	
WHEREAS, the Principal in pursuance of its operations has fi	iled with the Washingto	on State Department of Transportation,
under the provisions of Chapter 47.50 RCW and/or Chapt		•
applications for various permits and franchises and will file	• •	•
and maintain its facilities along, under, and across various Transportation.	s highways under juris	sdiction of the Washington State Department of
NOW, THEREFORE, the condition of this obligation is such	n that if all the condition	ons of said permits and franchises, including the
proper restoration of slopes, slope treatment, topsoil, land	dscape treatment, drai	nage facilities, and cleanup of right of way, are
complied with according to the terms contained in said perm	its and franchises by s	aid Principal, through a period in accordance with
Chapter 468.34.020 (3) WAC and upon receipt of a written d	lischarge from the Stat	e, then this obligation shall become null and void
otherwise, this bond to remain in full force and effect.		
WITNESS our hands and seals this	day of	,
NOTE: Please type or print below the signatures	Principal:	
the names of parties executing this bond, together with official title of each.	Address:	
		Telephone:
	Ву:	
	Title:	
	Surety:	
WASHINGTON STATE DEPARTMENT OF TRANSPORTATION	Address:	
		Telephone:
Ву:		
Title:	Бу	

Blanket Bond for Franchises and Permits

DOT Form 224-012 EF

	Washington State Department of Transportation	Special Prov Permits and F	
Permit/	/Franchise No.		
	cable provisions are denoted by ()		
thhir	cable provisions are denoted by ()		
1 .	No Work provided for herein shall be performed unti Transportation (Department) representative listed in		Department of
2.	The Utility shall notify in writing the identified Departs of commencing Work on state-owned highway right		dar days in advance
	Department Representative:		
	Name:	Name:	
	Title:	Title:	
	Address:	Address:	
	City, State, Zip	• • • •	
	E-mail: FAX:	E-mail: Phone:	FAX:
□ 3.	Should the Utility choose to perform the Work outline Section 2 notification the name, address, and telephone.	ed herein with other than its own forces, the Utility	
4.	Should the Utility choose to perform the Work outline of the Utility shall be present or available at all times of authorized representatives shall be submitted priodefined as persons having signatory authority for the	unless otherwise agreed to by the Department rer to the construction start date. (Authorized repre	presentative. A list
5.	All contact between the Department and the Utility's		
_ J.	chooses to perform the Work with its own forces, it in construction as its representative. Failure to comply the Utility within the state-owned highway right of wa adequately police and supervise all Work performed to endanger or injure any person or property.	with this provision shall be grounds for restricting y until said requirement is met. The Utility, at its o	gaged in the any further Work by wn expense, shall
☐ 6.	chooses to perform the Work with its own forces, it n construction as its representative. Failure to comply the Utility within the state-owned highway right of wa adequately police and supervise all Work performed	nay elect to appoint one of its own employees end with this provision shall be grounds for restricting y until said requirement is met. The Utility, at its object, its contractor, subcontractor, agent, and see, safe conduct, and adequate policing and super epartment's approval of plans, specifications, or very subcontractors.	gaged in the any further Work by wen expense, shall l/or others, so as not rvision of the Work
	chooses to perform the Work with its own forces, it n construction as its representative. Failure to comply the Utility within the state-owned highway right of wa adequately police and supervise all Work performed to endanger or injure any person or property. The responsibility of the Utility for proper performance shall not be lessened or otherwise affected by the December 2.	nay elect to appoint one of its own employees engine with this provision shall be grounds for restricting yountil said requirement is met. The Utility, at its object by itself, its contractor, subcontractor, agent, and see, safe conduct, and adequate policing and superpartment's approval of plans, specifications, or vote.	gaged in the any further Work by own expense, shall lor others, so as not rvision of the Work work, or by the
6 .	chooses to perform the Work with its own forces, it in construction as its representative. Failure to comply the Utility within the state-owned highway right of wa adequately police and supervise all Work performed to endanger or injure any person or property. The responsibility of the Utility for proper performance shall not be lessened or otherwise affected by the Department representative's presence at the work significant to beginning the Work, the Department and the	nay elect to appoint one of its own employees end with this provision shall be grounds for restricting y until said requirement is met. The Utility, at its oby itself, its contractor, subcontractor, agent, and see, safe conduct, and adequate policing and superpartment's approval of plans, specifications, or vite. **Utility shall hold a preconstruction conference with vicinity of the Utility's Work, the Utility agrees to see the provision of the Utility's Work, the Utility agrees to see the provision of the Utility's Work, the Utility agrees to see the provision of the Utility's Work, the Utility agrees to see the provision of the Utility's Work, the Utility agrees to see the provision of the Utility's Work, the Utility agrees to see the provision of the Utility's Work, the Utility agrees to see the provision of the Utility agrees to see the provision of the Utility's Work, the Utility agrees to see the provision of the Utility's Work, the Utility agrees to see the provision of the Utility's Work, the Utility agrees to see the provision of the Utility's Work, the Utility agrees to see the provision of the Utility agrees to ag	gaged in the any further Work by own expense, shall lor others, so as not rivision of the Work work, or by the
☐ 6. ☐ 7.	chooses to perform the Work with its own forces, it in construction as its representative. Failure to comply the Utility within the state-owned highway right of wa adequately police and supervise all Work performed to endanger or injure any person or property. The responsibility of the Utility for proper performance shall not be lessened or otherwise affected by the Department representative's presence at the work sidentification of the Work, the Department and the engineer, contractor, and inspector.	nay elect to appoint one of its own employees engine with this provision shall be grounds for restricting yountil said requirement is met. The Utility, at its object its contractor, subcontractor, agent, and see, safe conduct, and adequate policing and superpartment's approval of plans, specifications, or vote. **Utility shall hold a preconstruction conference with vicinity of the Utility's Work, the Utility agrees to stand the hours of and holidays, unless authorized by the Department. A	gaged in the any further Work by we expense, shall l/or others, so as not rvision of the Work work, or by the th the Utility's schedule and perform No work shall any lane closures must
☐ 6. ☐ 7. ☐ 8.	chooses to perform the Work with its own forces, it in construction as its representative. Failure to comply the Utility within the state-owned highway right of wa adequately police and supervise all Work performed to endanger or injure any person or property. The responsibility of the Utility for proper performance shall not be lessened or otherwise affected by the Dopartment representative's presence at the work si Prior to beginning the Work, the Department and the engineer, contractor, and inspector. If the Department has a contractor doing work in the its Work in such a manner as not to delay the Depart Work within the right of way shall be restricted to bet be allowed on the right of way Saturday, Sunday, or be submitted for approval in advance of use. The ho	nay elect to appoint one of its own employees engined with this provision shall be grounds for restricting yountil said requirement is met. The Utility, at its or by itself, its contractor, subcontractor, agent, and see, safe conduct, and adequate policing and superpartment's approval of plans, specifications, or vote. **Utility shall hold a preconstruction conference with vicinity of the Utility's Work, the Utility agrees to stand the hours of and holidays, unless authorized by the Department. A surs of permitted closure may differ from the above and/or maintenance of the highway facility become the Utility will be working within the highway right as representative, the Utility will promptly identify and the strength of the uniting the strength of the utility will promptly identify and the utility and utility and the utility and the utility and the utility and the	gaged in the any further Work by we expense, shall l/or others, so as not rvision of the Work work, or by the th the Utility's schedule and perform . No work shall any lane closures must e noted hours. nes necessary within of way, it is expressly and locate by suitable
6. 7. 8. 9. 10.	chooses to perform the Work with its own forces, it is construction as its representative. Failure to comply the Utility within the state-owned highway right of wa adequately police and supervise all Work performed to endanger or injure any person or property. The responsibility of the Utility for proper performance shall not be lessened or otherwise affected by the Department representative's presence at the work sit. Prior to beginning the Work, the Department and the engineer, contractor, and inspector. If the Department has a contractor doing work in the its Work in such a manner as not to delay the Depart Work within the right of way shall be restricted to bet be allowed on the right of way Saturday, Sunday, or be submitted for approval in advance of use. The ho The Utility agrees that, in the event any construction the proximity of the utility installation during the time of understood that, upon request from the Department's field markings any and all of its underground facilities.	nay elect to appoint one of its own employees engined with this provision shall be grounds for restricting yountil said requirement is met. The Utility, at its or by itself, its contractor, subcontractor, agent, and see, safe conduct, and adequate policing and superpartment's approval of plans, specifications, or vote. **Utility shall hold a preconstruction conference with vicinity of the Utility's Work, the Utility agrees to stand the hours of and holidays, unless authorized by the Department. A surs of permitted closure may differ from the above and/or maintenance of the highway facility become the Utility will be working within the highway right as representative, the Utility will promptly identify and the strength of the uniting the strength of the utility will promptly identify and the utility and utility and the utility and the utility and the utility and the	gaged in the any further Work by we expense, shall l/or others, so as not rvision of the Work work, or by the th the Utility's schedule and perform . No work shall any lane closures must e noted hours. hes necessary within of way, it is expressly and locate by suitable

Special Provisions for Permits and Franchises, Exhibit A DOT Form 224-030 EF (Page 1 of 3)

□ 11.	Construction of this facility will not be permitted from the shoulders or through the traffic lanes and/or ramps of SR All construction access will be from
<u> </u>	All vehicles and equipment that are not essential for the Work shall not be parked on the shoulders or thru-traffic lanes and/or ramps of SR
	BOND AND INSURANCE COVERAGE
□ 13.	The Utility has provided bond coverage for the Work under this Permit or Franchise by furnishing a blanket surety bond held by the Department at the WSDOT Headquarters Utilities Unit in Olympia, WA.
<u> </u>	The Utility shall provide a surety bond to the Department in the amount of \$, written by a surety company authorized to do business in the State of Washington, or shall set up a Department-approved escrow account prior to the start of construction to cover the Work under this Permit or Franchise. The surety bond or escrow account shall remain in force for a period of one (1) year after the completion of the Work, except that when the construction impacts the traveled lanes, the Utility shall be required to maintain the surety bond or escrow account for a period of two (2) years after completion of the Work.
☐ 15.	The Utility shall provide proof of insurance coverage prior to performing any Work within state-owned highway right of way, as follows:
	 (a) Commercial General Liability covering the risks of bodily injury (including death), property damage, and personal injury, including coverage for contractual liability, with a limit of not less than \$1 million per occurrence/\$2 million general aggregate;
	(b) Business Automobile Liability (owned, hired, or non-owned) covering the risks of bodily injury (including death) and property damage, including coverage for contractual liability, with a limit of not less than \$1 million per accident;
	(c) Employers Liability covering the risks of Utility's employees' bodily injury by accident or disease, with limits of not less than \$1 million per accident for bodily injury by accident and \$1 million per employee for bodily injury by disease.
	Such insurance policies or related certificates of insurance shall name the Washington State Department of Transportation as an additional insured on all general liability, automobile liability, employers' liability, and excess policies. A forty-five (45) calendar day written notice shall be given to the Department prior to termination of or any material change to the policy(ies) as such relate (s) to this Permit or Franchise.
☐ 16.	If the Utility is a City, it may choose to provide verification of insurance coverage to the Department by establishing its membership in "Washington Cities Insurance Authority," or to verify that the City is self-insured, to comply with the insurance terms and conditions of this Permit or Franchise.
	UNDERGROUND FACILITIES
□ 17.	For underground facilities, markers shall be placed at each right of way line at one end of a normal crossing, at both ends of an oblique crossing, and at all changes in offset distance from right of way line or centerline of the highway and placed every 500 feet for longitudinal installations. Marker information shall include owner name, pipeline or cable identification and station, and telephone number or other means to contact a local office. Markers may also include depth of cover, size, pressure and contents of carrier, and potential of ducted wires and cables. Markers must meet an industry standard that will not create a safety hazard, and all markers shall be placed and maintained so as to minimize interference with Department maintenance operations. It is the Utility's responsibility to maintain its markers. Maintenance of markers includes but is not limited to update of Utility's name (if changed) or Utility's successors' or assigns' contact information, and replacement of damaged or missing markers.
☐ 18.	The Utility shall install detector tape or cable approximately 12 inches above the underground facility. The tape shall conform to the standards of the American Public Works Association Uniform Color Code.
□ 19.	The highway shoulders, where disturbed, shall be resurfaced in kind with crushed surfacing top course atinch minimum compacted depth, or as directed by the Department's representative. The surface of the finished shoulder shall slope down from the edge of pavement at the rate of 5% unless otherwise directed. Any restored shoulders shall not have any sections less than 2 feet wide.
	224-030 EF

Special Provisions for Permits and Franchises, Exhibit A DOT Form 224-030 EF (Page 2 of 3)

□ 20.	Utility facilities or casings for facilities crossing under highways surfaced with oil, asphalt concrete pavement, or cement concrete pavement shall be by trenchless construction, using the appropriate equipment to jack, bore, or auger the facility through the highway prism with a minimum depth of 5 feet along any point from the top of facility to the lowest point of the
□ 21.	finished highway grade, at a minimum of 3.5 feet depth from bottom of ditch to top of facility. Trenchless construction shall include a component by which the utility can be located with conventional methods.
☐ 22.	Casing requirements (WAC 468-34-210) for utilities are specified individually or in whole on the attached exhibits. Any variances to these casing requirements need to be justified, in writing, and approved by the Department.
□ 23.	Open trenching (cutting a trench for direct placement of a utility that does not include cutting an existing paved highway surface will only be allowed at the locations identified on the plan sheets and/or listed on Exhibit(s) , with restoration to be performed as noted on the attached "Open Trench Detail," Exhibit
□ 24.	Open cuts (cutting a trench for direct placement of a utility that does include cutting the existing paved highway surface) of the highway are a variance to Department policy, requiring justification (Open Cut Variance Request) and approval by the Department prior to the Work beginning. Open cuts are only allowed at approved locations identified on the plan sheets and/or listed on Exhibit(s), with restoration to be performed as noted on the attached "Open Cut Detail," Exhibit
□ 25.	If determined necessary by the Department representative, any or all of the excavated material shall be removed and replaced with suitable material as specified by the Department. It is the Utility's responsibility to obtain any necessary permits or comply with applicable requirements to haul or dispose of any excavated material.
□ 26.	If determined by the Washington State Department of Labor and Industries and/or the Department representative that extra Shoring (beyond that specified in Section 7-08.3(1)B of the Department's Standard Specifications for Road, Bridge, and Municipal Construction) is necessary for the safety of the workers or the protection of the highway pavement, the trenching or excavation work shall be stopped and no Work in the trench or excavation area will be allowed until satisfactory modifications are made.
□ 27.	During working hours, all open trenches shall be marked by warning signs, barricades, and flashing beacons. If necessary, flagmen shall be employed for the purpose of protecting the traveling public.
□ 28.	All trenches, boring or jacking pits, etc., shall be backfilled as soon as possible. If left open during nonworking hours, they shall be covered with material of sufficient strength to withstand traffic loads. Methods of protection shall be submitted a minimum of () calendar days in advance for approval by the Department prior to use.
	AERIAL/ABOVEGROUND FACILITIES
□ 29.	Neutral conductors associated with circuits of 0 to 22 Kilovolts, where the neutral is considered to be 0-750 Volts, will be required to have a minimum clearance of 24 feet as indicated in WAC 468-34-290, Vertical Clearance, provided the facility is grounded at each pole at each end of the crossing.
□ 30.	The Utility agrees to underground the aboveground facilities covered by this Franchise in Scenic Classes "A," "AX," "B," and/or "BX," as defined on the attached Exhibit(s), at the time the pole owner undergrounds its facility. The existing aboveground facility may remain or be relocated as aboveground in Scenic Classes "AX" or "BX," if acceptable to the Department.
□ 31.	The Utility agrees to underground or relocate the existing aboveground facilities covered by this Franchise in Scenic Classes "A," "AX," "B," and/or "BX," as defined on the attached Exhibit(s), to a location acceptable to the Department either at the time of reconstruction, for the portion of line to be reconstructed, or prior to the expiration of this Franchise. The existing aboveground facility may remain or be relocated as aboveground in Scenic Classes "AX" or "BX," if acceptable to the Department.
	MAINTENANCE
□ 32.	No routine maintenance of the facility authorized by this Permit or Franchise will be allowed within the limited access area.
□ 33.	Maintenance of this facility will not be permitted from the shoulders, thru-traffic lanes, and/or ramps of SR, and all service to this facility will be accessed from
□ 34.	The Utility will notify the Department representative, listed in section 2, five (5) calendar days prior to any maintenance work to be performed in the state-owned highway right of way.

Special Provisions for Permits and Franchises, Exhibit A DOT Form 224-030 EF (Page 3 of 3)

Please print or type	all information			[·	Permit Number
Application is hereb	y made for Constructio			Lities Located Withir	n state-owned Limited
	ght of Way Pursuant to mited Access State-ow			ict and Maintain a:	
The interface osc of Eli	micu Access Glate-ow	rica ragin or w	ay is to constit		on a portion of
State Route	(at/from) Mile l	Post	to Mile Post		County
to begin in the	Section	Township		North: Range _	West/East W.M
and end in the	Section	Township		North: Range	West/East W.M
Applicant (Referred to a	s City)		Applicant Author	orized Signature	
Address			Print or Type N	ame	
City	State Zip	Code	Title Dated this	day of	
Telephone				Day Month	Year
	Authori	zation to Con	4 4 N		
provisions of RCW 4 and conditions stated reference made a pa	7.52.090, hereby grad in the General Provent hereof: Construction	Transportation ants this Cons visions, Specia on of facilities	n, referred to struction and al Provisions, proposed un	as the "Departr Maintenance Perr and Exhibits attac der this application	nit subject to the terms ched hereto and by this
provisions of RCW 4 and conditions stated reference made a pa	7.52.090, hereby grad in the General Provent hereof: Construction mpleted within three	Transportation ants this Cons visions, Specia on of facilities years from da	n, referred to struction and al Provisions, proposed un te of authoriz	as the "Departr Maintenance Perr and Exhibits attac der this application ation.	ment," pursuant to the mit subject to the terms ched hereto and by this n shall begin within one
provisions of RCW 4 and conditions stated reference made a pa year and must be co	7.52.090, hereby grad in the General Provent hereof: Construction mpleted within three	Transportation ants this Cons visions, Specia on of facilities	n, referred to struction and al Provisions, proposed un te of authoriz	as the "Departr Maintenance Perr and Exhibits attac der this application ation.	nit subject to the terms ched hereto and by this
provisions of RCW 4 and conditions stated reference made a pa year and must be co	7.52.090, hereby grad in the General Provent hereof: Construction mpleted within three	Transportation ants this Cons visions, Specia on of facilities years from da	n, referred to struction and al Provisions, proposed un- te of authoriz	as the "Departr Maintenance Perr and Exhibits attac der this application ation.	nit subject to the terms ched hereto and by this
provisions of RCW 4 and conditions stated reference made a pa year and must be co	7.52.090, hereby grad in the General Provent hereof: Construction mpleted within three	Transportation ants this Cons visions, Specia on of facilities years from da	n, referred to struction and al Provisions, proposed un- te of authoriz ent Use Only	as the "Departr Maintenance Perr and Exhibits attac der this application ation.	nit subject to the terms ched hereto and by this
provisions of RCW 4 and conditions stated reference made a pa	7.52.090, hereby grad in the General Provent hereof: Construction mpleted within three	Transportation ants this Cons visions, Specia on of facilities years from da	n, referred to struction and all Provisions, proposed unite of authorizent Use Only Department A By Title	as the "Departr Maintenance Perr and Exhibits attac der this application ation.	mit subject to the terms ched hereto and by this n shall begin within one

City Construction and Maintenance Permit DOT Form 224-035 EF (Page 1 of 4)

ing, at least nce work within state-owned I	() limited
e Zip Code	
e City shall diligently proceed	with the
shall be held at which the De	partment,
er than its own forces, a repre- ced to by the Department. All an authorized representative of any elect to appoint one of its to comply with this provision owned limited access highwall adequately police and super tractor, or agent, and others,	contact of the City. own o shall be ay right of rvise all
t of way shall comply with appents as specified in the Washvisions thereto.	
er than its own forces, a suret authorized to do business in a ning any work to ensure comp Permit and shall remain in fo completed, and the City's con atisfaction of the Department.	the State bliance with orce until otractor has
or to performing any work with	nin right of
ury (including death), property ty, with a limit of not less than	
covering the risks of bodily ir for contractual liability, with a	
r bodily injury by accident and	d \$1 tate nce
	inployees' bodily injury by accion bodily injury by accident and shall name the Washington Stagement liability, automobile hay comply with these insurars or exceeds these minimum

City Construction and Maintenance Permit DOT Form 224-035 EF (Page 2 of 4)

The City must provide the Department with adequate documentation of self insurance prior to performing any work within state-owned limited access highway right of way. Should the City no longer benefit from a program of self-insurance, the City agrees to promptly obtain insurance as provided above. A forty-five (45) Calendar Day written notice shall be given to prior to termination of or any material change to the policy(ies) as it relates to this Permit.

- 8. Work within the state-owned limited access highway right of way shall be restricted between the hours of ______, and _____, and no work shall be allowed on the right of way on Saturday, Sunday, or holidays as defined by RCW 1.16.050, or the day before a holiday or a holiday weekend, unless authorized by the Department.
- 9. All of the work shall be done to the satisfaction of the Department. All material and workmanship shall conform to the Washington State Department of Transportation's Standard Specifications for Road, Bridge, and Municipal Construction, current edition, and amendments thereto, and shall be subject to inspection by the Department. All Department inspections and acceptance of state-owned limited access right of way restoration are solely for the benefit of the Department and not for the benefit of the City's contractor (if any), or any third party.
- During the construction and/or maintenance of this facility, the City shall comply with the Manual on Uniform Traffic Control Devices for Streets and Highways (Federal Highway Administration) and the state of Washington's modifications thereto (chapter 468-95 WAC). If determined necessary by the Department, the City shall submit a signing and traffic control plan to the Department's Representative for approval prior to construction or maintenance operations. No lane closures shall be allowed except as approved by the Department's Representative. Approvals may cause revision of special provisions of this Construction and Maintenance Permit, including hours of operation.
- 11. No excavation shall be made or obstacle placed within the limits of the state-owned limited access highway right of way in such a manner as to interfere with the construction of, operation of, maintenance of and/or travel over the highway, unless authorized by the Department in writing.
- 12. If the work done under this Construction and Maintenance Permit interferes in any way with the drainage of the state highway, the City shall wholly and at its own expense make such provisions as the Department may direct to fully mitigate the drainage impacts.
- 13. For any of the City's work that requires permit coverage under the "CONSTRUCTION STORMWATER GENERAL PERMIT National Pollutant Discharge Elimination System and State Waste Discharge General Permit for Stormwater Discharges Associated with Construction Activity" (hereinafter "Construction Stormwater General Permit"), the City shall obtain said permit coverage and shall comply with all requirements of the Construction Stormwater General Permit. Upon Department request, the City shall provide a copy of the Construction Stormwater General Permit. In addition, the City, on behalf of itself and its contractors, officers, officials, employees, and agents, agrees to indemnify, hold harmless, and defend at its sole cost and expense the Department, its officers, officials, employees, and agents from any and all fines, costs, claims, judgments, and/or awards of damages (to regulatory agencies, persons, and/or property), arising out of, or in any way resulting from the City's failure to (1) obtain coverage under the Construction Stormwater General Permit for utility work or (2) comply with the Construction Stormwater General Permit requirements.
- 14. Upon completion of the work authorized by this Construction and Maintenance Permit, all rubbish and debris shall be immediately removed and the state-owned limited access highway right of way shall be left neat and presentable to the Department's satisfaction. City agrees to take corrective action if directed by the Department.
- 15. If any construction or future maintenance of the facilities covered under this Construction and Maintenance Permit involves equipment or personnel crossing limited access boundaries at grade, the City shall secure an access break from the Department prior to commencement of construction or maintenance activities.
- 16. All facilities placed within state-owned limited access highway right of way by the City under this Construction and Maintenance Permit shall remain the property of the City and may be removed at any time by the City. Prior to removal, the City shall notify the Department and submit a plan for removal of the facilities. Additionally, in the event that all or any portion of the facilities are no longer used, the City shall submit a plan and schedule removal of the facilities. Upon removal of any facilities under this section, the City shall restore any affected Department property or state-owned limited access highway right of way to a condition satisfactory to the Department.

DOT Form 224-035 07/2011

> City Construction and Maintenance Permit DOT Form 224-035 EF (Page 3 of 4)

Page 3 of 4

- 17. If the Department, in its sole discretion, shall determine that any or all of the City's facilities must be modified, removed or relocated from the state-owned limited access highway right of way as being necessary, incidental, or convenient for the construction, repair, improvement, alteration, relocation, or maintenance of the state highway, or for the safety of the traveling public, the City, its successors or assigns, shall at its sole cost and expense, upon written notice by the Department, modify, relocate or remove any or all of its facilities from the state-owned limited access highway right of way as may be required by the Department. The City shall timely perform all facility modifications, relocations and/or removals as the Department directs to avoid highway project delays and in such manner as will cause the least interference with the continued operation and/or maintenance of the highway or disruption of traffic.
- 18. Should the City fail or refuse to comply with the Department's direction to modify, remove, or relocate any City facilities, the Department may undertake and perform the work, and the City agrees to pay the Department's reasonable cost and expense for performing the work. The Department shall provide to the City a detailed invoice for the work, and the City agrees to make payment within thirty (30) calendar days of the date of the invoice.
- 19. If the Department determines in good faith that emergency maintenance work to the City's facilities is immediately needed to protect (a) any aspect of the state highway, or (b) to secure the safety of the traveling public, as a result of a failure of the City's facility, such work may be performed by the Department without prior approval of the City, and the City agrees to pay the Department's reasonable cost and expense for performing the work. The City will be notified of the emergency work and the necessity for it at the Department's earliest opportunity. The Department shall provide to the City a detailed invoice for such emergency work, and the City agrees to make payment within thirty (30) calendar days of the date of the invoice.
- 20. The City, its successors and assigns, agree to indemnify, defend, and hold harmless the State of Washington and its officers and employees, from all claims, demands, damages (both to persons and/or property), expenses, regulatory fines, and/or suits that: (1) arise out of or are incident to any acts or omissions by the City, its agents, contractors, and/or employees, in the use of the state-owned limited access highway right of way as authorized by the terms of this Construction and Maintenance Permit, or (2) are caused by the breach of any of the conditions of this Construction and Maintenance Permit by the City, its contractors, agents, and/or employees. The City, its successors and assigns, shall not be required to indemnify, defend, or hold harmless the State of Washington and its officers and employees, if the claim, suit, or action for damages (both to persons and/or property) is caused by the acts or omissions of the State of Washington, its officers and employees; provided that, if such claims, suits, or actions result from the concurrent negligence of (a) the State of Washington, its officers and employees and (b) the City, its agents, contractors, and/or employees, or involves those actions covered by RCW 4.24.115, the indemnity provisions provided herein shall be valid and enforceable only to the extent of the acts or omissions of the State of Washington, its officers and employees and the City, its agents, contractors, and/or employees.
 - 20.1. The City agrees that its obligations under this section extend to any claim, demand and/or cause of action brought by, or on behalf of, any of its employees or agents while performing construction and/or maintenance under this Construction and Maintenance Permit while located on state-owned limited access highway right of way. For this purpose, the City, by mutual negotiation, hereby waives with respect to the Department only, any immunity that would otherwise be available to it against such claims under the Industrial Insurance provisions chapter 51.12 RCW.
 - 20.2 This indemnification and/or waiver shall survive the termination of this Permit.
- 21. Any action for damages against the State of Washington, its agents, contractors, or employees, arising out of damages to a utility or other facility located on the state-owned limited access highway right of way shall be subject to the provisions and limitations of RCW 47.44.150.
- 22. This Construction and Maintenance Permit shall not be deemed or held to be an exclusive one and shall not prohibit the Department from granting rights of like or other nature to other public or private utilities, nor shall it prevent the Department from using any of its highways, rights of ways, or other state-owned property, or affect its right to full supervision and control over all or any state-owned property, none of which is hereby surrendered.
- 23. No assignment or transfer of this Construction and Maintenance Permit in any manner whatsoever shall be valid, nor vest any rights hereby granted, until the Department consents thereto and the assignee accepts all terms of this Construction and Maintenance Permit. Attempting to assign this permit without Department consent shall be cause for cancellation as herein provided.

DOT Form 224-035 07/2011 Page 4 of 4

City Construction and Maintenance Permit DOT Form 224-035 EF (Page 4 of 4)



Individual Bond for Franchise and Permit

KNOW ALL MEN BY THESE PRESENTS: That we,		
of County	as Pi	rincipal, and
as Surety, a	are jointly and severally bound unto the STATE OF WASH	HINGTON
in the sum of	DOLLARS, for payment of which to the State of Wa	shington,
we jointly and severally bind ourselves, our heirs, executors	, administrators, and assigns, firmly by these presents.	
WHEREAS, the Principal in pursuance of its operations has	filed with the Washington State Department of Transport	ation,
under the provisions of Chapter 47.50 RCW and/or Chapter	47.32 RCW and/or Chapter 47.44 RCW and amendment	ts
· · · · · · · · · · · · · · · · · · ·	on a portion of State Route No.	in
County, Washington.		
NOW, THEREFORE, the condition of this obligation is sucrestoration of slopes, slope treatment, topsoil, landscape t	•	
with according to the terms contained in said franchise/g		•
468.34.020 (3) WAC and upon receipt of a written discr	, , , , , , , , , , , , , , , , , , , ,	•
otherwise, this bond to remain in full force and effect.		
WITNESS our hands and seals this	day of ,,	-
NOTE: Please type or print below the signatures	Principal:	
the names of parties executing this bond, together with official title of each.	Address:	
	Telephone:	
	Ву:	
	Title:	
	Surety:	
WASHINGTON STATE DEPARTMENT OF TRANSPORTATION	Address:	
	Telephone:	
By:		
Title:	By:	
B 1		
Date:		

Individual Bond for Franchise or Permit

DOT Form 224-048 EF



Acceptance of Assignment

	(Assignor) hereby assigns
to	(Assignee) effective
	, Franchise Number(s)
	the aforesaid franchise(s) granted by, or on behalf of, the portation and agree to keep, perform, and observe the terms
Assignor:	
Ву:	
Title:	
Date:	
Assignee:	
Ву:	
Title:	
Date:	
NOTE: Please type or print (below the together with their official title.	e signatures) the names of the parties signing this acceptance,
Consent to the above-mentioned assign	ment given this day of,
	State of Washington Department of Transportation
By:	
Title:	
DOT Form 224-051 EF Revised 6/96	

Acceptance of Assignment DOT Form 224-051 EF



Utility Construction Agreement Work by Utility - State Cost Agreement Number Region Project Title / Location Control Section State Route Mileposts From To Estimated Agreement Amount

This Utility Construction Agreement is made and entered into between the State of Washington Department of Transportation (STATE) and the above named UTILITY.

WHEREAS, the STATE is planning the construction or improvement of the State Route as shown above for the identified STATE project, and in connection therewith, it is necessary to remove and/or relocate and/or construct certain UTILITY facilities (Work), and

WHEREAS, the STATE is responsible for the cost of the Work affecting the UTILITY's facilities located pursuant to a documented ownership of and/or interest in real property, such as an easement, fee title, or court finding of prescriptive right, which is impacted by the STATE project, and

WHEREAS, the Work shall be defined as all materials, equipment, labor, contract administration and any other effort required to perform the relocation, construction, and/or removal of the UTILITY's facilities, and

WHEREAS, it is deemed to be in the best public interest for the UTILITY to perform the relocation, removal, or construction of its facilities

NOW, THEREFORE, pursuant to RCW 47.01.210 and chapter 47.44 RCW and in consideration of the terms, conditions, covenants, and performances contained herein, as well as the attached Exhibits which are incorporated and made a part hereof,

IT IS MUTUALLY AGREED AS FOLLOWS:

1. CONSTRUCTION, INSPECTION, AND ACCEPTANCE

- 1.1 Program Guide: Utility Relocation and Accommodation on Federal Aid Highway Projects shall determine and establish the definitions and applicable standards and payments under this Agreement. By this reference this document is adopted and made a part of this Agreement as if fully contained herein.
- 1.2 <u>Betterment</u>: A betterment is any improvement to the UTILITY's facilities not required by code, regulation, standard industry practice, or any other applicable regulation. If any of the Work constitutes a betterment as defined in the Program Guide: *Utility Relocation and Accommodation on Federal Aid Highway Projects*, the UTILITY is solely responsible for the costs of such improvement.
- 1.3 Accrued Depreciation: Accrued depreciation may be applied to any of the UTILITY's major facilities, such as a building, pump station, power plant, etc. Accrued depreciation shall not apply to the UTILITY's primary facilities, such as pipelines, conductors, poles, cable, conduit, etc. If any UTILITY facility does qualify for an adjustment due to accrued depreciation as defined in Program Guide: Utility Relocation and Accommodation on Federal Aid Highway Projects, the costs are calculated according to the formula in the Program Guide and the result is shown as a UTILITY cost in Exhibit B Cost Estimate.

DOT Form 224-053 EF Revised 5/10 Page 1 of 5

Utility Construction Agreement Work by Utility – State Cost DOT Form 224-053 EF (Page 1 of 5)

- 1.4 The UTILITY shall furnish the labor, materials, equipment, and tools required for and perform the Work in constructing, removing and/or relocating the UTILITY facilities, in accordance with Exhibit A, Special Provisions, and Exhibit C, Plans.
- 1.5 If the UTILITY is not adequately staffed or equipped to perform all the Work required herein, the UTILITY may have all or part of this Work done by a contract let by the UTILITY, as follows:
 - 1.5.1 Before contracting out any Work, the UTILITY shall obtain written authorization from the STATE, and the STATE may require the UTILITY to advertise and solicit bids for the contract Work.
 - 1.5.2 If the STATE requires the Work to be advertised and bid, the UTILITY shall provide a copy of all bid documents to the STATE seven (7) calendar days prior to the advertisement date, or as specified in Exhibit A, for STATE comment.
 - 1.5.3 The UTILITY shall notify the STATE at least three (3) working days in advance of the location and time of the bid opening so that a STATE representative may attend the bid opening.
 - 1.5.4 The UTILITY shall supply a copy of the three lowest bids with itemized bid amounts to the STATE within seven (7) calendar days of bid opening
 - 1.5.5 If the UTILITY elects to use other than the lowest bid contractor, the UTILITY shall provide written justification to the STATE for the use of that contractor and bid price. The STATE shall review the UTILITY's written justification, and if the STATE does not agree therewith and the UTILITY awards the bid to other than the lowest bid contractor, the UTILITY shall be responsible for the cost difference between the amount of the lowest bid and the amount of the awarded contract.
- 1.6 If the UTILITY desires to have the Work performed under an existing contract, the STATE may require the UTILITY to provide the STATE with a copy of the contract for the STATE's written approval of the contractor and contract charges.
- 1.7 The Parties agree that nothing in the STATE's approval of a UTILITY contractor or bid shall be for the benefit of the UTILITY; all such approvals, whether written or verbal, shall be solely for the benefit of the STATE and shall not establish a contractual relationship among the STATE, the UTILITY, and the UTILITY's contractor.
- 1.8 All of the UTILITY's Work, construction procedures, materials, and/or utility installation, as provided under this Agreement, shall be subject to STATE inspection for solely the benefit of the STATE's payment, state highway and/or STATE project. The UTILITY shall promptly notify the STATE in writing when the Work is completed. The STATE shall inspect the Work for compliance with the Exhibits attached to this Agreement. The STATE will notify the UTILITY in writing of any non-compliance that would impact the STATE's payment, state highway and/or STATE project. The UTILITY agrees to make the necessary changes to satisfy the STATE requirements or adjust the invoice. The STATE's inspection shall not reduce or modify the UTILITY's responsibility for the Work.
- 1.9 Upon completion of the Work, the UTILITY agrees that it shall be solely responsible for all future ownership, operation and maintenance costs of its facilities, without STATE liability or expense.

2. AUTHORITY TO BEGIN WORK AND WORK SCHEDULE

- 2.1 The UTILITY agrees not to begin Work until the STATE has provided written notice, authorizing the UTILITY to begin Work. The STATE shall not be obligated to reimburse the UTILITY for any Work performed before the date of notification.
- 2.2 The UTILITY agrees to schedule and perform the Work in such manner as not to delay or interfere with the STATE's contractor in the performance of the STATE's project. The UTILITY shall be responsible for any costs resulting from delay of, or interference with, the STATE's project contractor, to the extent the delay or interference is attributable to the UTILITY or the UTILITY's contractor. Any mutually agreed conditions or requirements for avoidance of delay of, or interference with, the STATE's project contractor shall be included in Exhibit A.

DOT Form 224-053 EF Revised 5/10 Page 2 of 5

Utility Construction Agreement Work by Utility – State Cost DOT Form 224-053 EF (Page 2 of 5)

3. COMPLIANCE

- 3.1 The UTILITY agrees to comply with all applicable requirements of the STATE in accordance with the Utilities Accommodation Policy, Chapter 468-34 WAC, and amendments thereto, and said policy and amendments are hereby incorporated in and made a part of this Agreement for all intents and purposes as if fully set forth herein.
- 3.2 The UTILITY agrees to comply with all applicable laws and environmental requirements of any jurisdictional agency and is responsible for obtaining any necessary environmental permits required in order to perform the Work.
- 3.3 The UTILITY agrees to obtain and comply with any other permits from any jurisdictional agency that are required in order for the UTILITY to perform the Work.

4. PAYMENT

- 4.1 The STATE is responsible for the cost of the Work, excluding all betterment work, for the UTILITY's facilities that are located pursuant to a documented ownership interest in real property, such as an easement, fee title, or court finding of prescriptive right, which are impacted by the STATE project, as shown in Exhibits A and B. Exhibit B, Cost Estimate, contains an itemized cost estimate of STATE-responsible costs for the Work to be performed by the UTILITY.
- 4.2 The STATE, in consideration of the faithful performance of the Work to be done by the UTILITY, agrees to reimburse the UTILITY for the actual direct and related indirect cost of the Work, excluding all betterment work, for which the STATE is responsible as defined in Exhibits A and B. The UTILITY agrees to invoice the STATE and provide supporting documentation for all charges, and the STATE agrees to pay the UTILITY within thirty (30) days of receipt of an invoice. Payments shall not be more frequent than one per month. A partial payment will not constitute agreement as to the appropriateness of any item and that, at the time of final invoice, the Parties will resolve any discrepancies.
- 4.3 The UTILITY shall submit a final invoice to the STATE within ninety (90) calendar days following completion of the Work. In the event that the final invoice reveals an overpayment to the UTILITY, the UTILITY agrees to refund such overpayment to the STATE within thirty (30) days.

5. CHANGE IN WORK OR COST INCREASE

- 5.1 The STATE agrees that the amount shown in Exhibit B may not reflect the actual costs of the Work. Should the UTILITY determine that the Work costs for which the STATE is responsible might exceed the cost estimate by more than ______ (_____) percent, the UTILITY shall immediately notify the STATE before performing any Work in excess of the Exhibit B estimate plus the additional percentage. The STATE and the UTILITY will, if necessary, amend Exhibit B to revise the cost estimate before the UTILITY incurs costs above the amount shown in Exhibit B plus the additional percentage.
 - Should it be necessary to modify Exhibit A, Special Provisions, the UTILITY agrees to immediately notify the STATE of all proposed changes, and the STATE agrees to provide written notice of its acceptance or rejection of the change(s), in writing, within ______ (_____) working days.

6. FRANCHISE, PERMIT OR EASEMENT

- 6.1 The UTILITY shall apply for a permit, franchise or an amendment to its current franchise for those new or modified UTILITY facilities that will be located within the STATE's right of way. After receiving the application, the STATE will issue the UTILITY a permit or a new or amended franchise.
- 6.2 Upon completion of the Work covered under this Agreement, the UTILITY agrees to prepare, execute and deliver to the STATE a quit claim deed for all existing easements, fee title, or court finding of prescriptive right, which will be vacated as a result of the relocation of UTILITY facilities and as identified in Exhibit A.
- 6.3 In exchange for the quit claim deed, the STATE agrees to grant or issue the UTILITY an easement, permit, or franchise, as defined in Exhibit A, for those UTILITY facilities which will remain on or which cross the STATE's right-of-way and for which the UTILITY had an easement, fee title or court finding of prescriptive right. A legal description of and use conditions for an easement to be granted encumbering STATE right of way shall be included in Exhibit A.

DOT Form 224-053 EF Revised 5/10 Page 3 of 5

Utility Construction Agreement Work by Utility – State Cost DOT Form 224-053 EF (Page 3 of 5)

7. RIGHT OF ENTRY

- 7.1 Subject to the UTILITY obtaining all required permits and meeting any other requirements for Work conducted within state-owned right of way, the STATE hereby grants the UTILITY a right of entry upon all land in which the STATE has interest for the purpose of performing the Work. Upon completion of the Work, this right of entry shall terminate except as otherwise provided in Section 6.
- 7.2 A STATE grant of access and right of entry onto an interstate limited access right of way may require additional conditions, for example, a traffic control plan will be required if the UTILITY's Work will impact highway traffic. The Parties agree that all UTILITY access and right of entry provisions affecting an interstate limited access right of way will be identified in Exhibit A, Special Provisions. Upon completion of the Work, this right of entry shall terminate except as otherwise provided in Section 6.
- 7.3 The UTILITY shall not enter state-owned right of way without first having a STATE-issued written right of entry.

8. GENERAL PROVISIONS

- 8.1 <u>Indemnification</u>: To the extent authorized by law, the UTILITY and STATE shall indemnify and hold harmless one another and their employees and/or officers from and shall process and defend at its own expense any and all claims, demands, suits at law or equity, actions, penalties, losses, damages (both to persons and/or property), or costs, of whatsoever kind or nature, brought against the one Party arising out of, in connection with, or incident to the other Party's performance or failure to perform any aspect of this Agreement, provided, however, that if such claims are caused by or result from the concurrent negligence of (a) the UTILITY and (b) the STATE, their respective employees and/or officers, or involves those actions covered by RCW 4.24.115, this indemnity provision shall be valid and enforceable only to the extent of the negligence of the UTILITY or STATE, and provided further, that nothing herein shall require the UTILITY or STATE to hold harmless or defend the other or its employees and/or officers from any claims arising from that Party's sole negligence or that of its employees and/or officers. The terms of this section shall survive the termination of this Agreement.
- 8.2 <u>Disputes</u>: If a dispute occurs between the UTILITY and the STATE at any time during the prosecution of the Work, the Parties agree to negotiate at the management level to resolve any issues. Should such negotiations fail to produce a satisfactory resolution, the Parties agree to enter into arbitration and/or mediation before proceeding to any other legal remedy. Each Party shall be responsible for its own fees and costs. The Parties agree to equally share the cost of a mediator or arbiter.
- 8.3 <u>Venue</u>: In the event that either Party to this Agreement deems it necessary to institute legal action or proceedings to enforce any right or obligation under this Agreement, the Parties agree that any such action or proceedings shall be brought in the superior court situated in ______ County, Washington, unless the filing in ______ County conflicts with the provisions of RCW 47.28.120. Further, the Parties agree that each shall be responsible for its own attorneys fees and costs.

8.4 <u>Termination</u>:

- 8.4.1 The UTITLTY understands that the STATE retains the right to terminate this Agreement for convenience upon thirty (30) calendar days written notice to the UTILITY. In the event that the STATE exercises this termination right, the STATE will reimburse the UTILITY for all allowable costs under this Agreement incurred prior to the date of termination.
- 8.4.2 In the event funding for the Work is withdrawn, reduced, or limited in any way after the execution date of this Agreement and prior to normal completion, the STATE may terminate the Agreement upon less than the thirty (30) calendar day notice requirement in section 8.4.1, subject to renegotiation at STATE's sole option pursuant to the revised funding limitations and conditions.
- 8.5 Amendments: This Agreement may be amended by the mutual agreement of the Parties. Such amendments or modifications shall not be binding unless put in writing and signed by persons authorized to bind each of the Parties.

DOT Form 224-053 EF Revised 5/10 Page 4 of 5

Utility Construction Agreement Work by Utility – State Cost DOT Form 224-053 EF (Page 4 of 5)

LITH ITV

- 8.6 <u>Independent Contractor</u>: Both Parties shall be deemed independent contractors for all purposes, and the employees of each Party and any of its contractors, subcontractors, consultants, and the employees thereof, shall not in any manner be deemed to be the employees of the other Party.
- 8.7 Audit and Records: During the progress of the Work and for a period of not less than three (3) years from the date of final payment. The UTILITY shall maintain the records and accounts pertaining to the Work and shall make them available during normal business hours and as often as necessary, for inspection and audit by the STATE, State of Washington, and/or Federal Government and copies of all records, accounts, documents or other data pertaining to the Work will be furnished upon request. The requesting Party shall pay the cost of copies produced. If any litigation, claim or audit is commenced, the records and accounts along with supporting documentation shall be retained until any litigation, claim or audit finding has been resolved even though such litigation, claim or audit continues past the three-year retention period.
- 8.9 Working Days: Working days for this Agreement are defined as Monday through Friday, excluding Washington State holidays per RCW 1.16.050.

STATE OF WASHINGTON

IN WITNESS WHEREOF, the Parties hereto have executed this Agreement as of the day and year last written below.

OHEHI	DEPARTMENT OF TRANSPORTATION
Ву	Ву
Name	Name
Title	Title
Date	Date

DOT Form 224-053 EF Revised 5/10 Page 5 of 5

Utility Construction Agreement Work by Utility – State Cost DOT Form 224-053 EF (Page 5 of 5)

Ut	lity Construction	Utility Name and Address
	Agreement	
Wo	rk by State - Utility Cost	
Agreement Number Region		Project Title / Location
State Route	Mileposts	
	From To	
Estimated Agreemer	t Amount	Advance Payment Amount
\$		□ N/A \$
vetterments, and (SWHEREAS, the Wo verform the relocate	a) new facilities, and bork shall be defined as all materials, equition, construction, and/or removal of the took includes ☐ Betterments; ☐ Relocat	tion of Facilities with Property Rights;
		isting Facilities from the STATE right of way, and
NHEREAS, it is de	emed to be in the best public interest for	the STATE to include the Work in the STATE's Project,
	· ·	oter 47.44 RCW and in consideration of the terms, conditions, covenants, d Exhibits which are incorporated and made a part hereof,
T IS MUTUALLY	AGREED AS FOLLOWS:	
	1. PLANS, SP	ECIFICATIONS AND BIDS
definitions		ation on Federal Aid Highway Projects shall determine and establish the is for this Agreement. By this reference this document is adopted and difference.
practice,	or any other applicable regulation. If any ocation and Accommodation on Federal	ne UTILITY's facilities not required by code, regulation, standard industry of the Work constitutes a betterment as defined in the Program Guide: Aid Highway Projects, the UTILITY is solely responsible for the costs of

Utility Construction Agreement Work by State – Utility Cost*

DOT Form 224-062 EF (Page 1 of 6)

The STATE, acting on behalf of the UTILITY, agrees to perform the UTILITY facilities Work in accordance with Exhibit A,

Special Provisions, and Exhibit C, Plans, where either: (1) UTILITY supplied the Work plans and special provisions to the

Page 1 of 6

STATE, or (2) STATE developed the Work plans and special provisions from UTILITY-provided information.

1.3

DOT Form 224-062 EF Revised 1/2011 The STATE will incorporate the Plans and Special Provisions into the STATE Project in accordance with UTILITY requirements. The UTILITY agrees that it is solely responsible for insuring that all Special Provisions, Plans and UTILITY standards are met and that it has supplied the STATE with all applicable standards, codes, regulations, or any other requirements the UTILITY is obligated to meet, unless otherwise noted.

- 1.4 The UTILITY has reviewed and approved the Work Special Provisions and Plans that will be incorporated into the STATE Project. The STATE will advertise the Work and Project for bids. The STATE will be the UTILITY's representative during the Ad and award period. When requested by the STATE, the UTILITY shall timely assist the STATE in answering bid questions and resolving any design issues that may arise associated with the Work. All comments and clarifications must go through the STATE. If the UTILITY supplied the Work plans and special provisions, the UTILITY agrees to provide the STATE with any addenda required for the Work during the Ad period, to the Parties' mutual satisfaction.
- 1.5 The STATE will provide the UTILITY with written notification of the bid price no later than five (5) days after award for all Work items for which the UTILITY is responsible for the cost. The UTILITY shall respond in writing to the STATE, stating its Acceptance or Rejection of the Work items, within two (2) working days.
- 1.6 Should the UTILITY reject the bid Work items for which it has cost responsibility:
 - 1.6.1 The STATE shall delete said items from the Project. The UTILITY agrees to reimburse the STATE for engineering costs and direct and related indirect costs incurred by the STATE associated with deleting the bid Work items from the Project, including any redesign, reengineering or re-estimating, if necessary, to delete the Work items, and the UTILITY agrees to pay such costs upon receipt of a STATE invoice.
 - 1.6.2 The UTILITY agrees that should it reject the bid Work items for which it has cost responsibility, it shall continue to be obligated to timely relocate its facilities as required by the STATE Project. The UTILITY further agrees that should its actions delay or otherwise damage the STATE Project, it shall be liable for such costs.

2. CONSTRUCTION, INSPECTION, AND ACCEPTANCE

- 2.1 The STATE agrees to administer the Work on behalf of the UTILITY.
- 2.2 The UTILITY agrees to disconnect and/or reconnect its facilities as required by the STATE when such disconnection or reconnection is required to be performed by the UTILITY. The Parties agree to define disconnect and/or reconnection requirements, including notification and response in Exhibit A. The STATE agrees, as part of the Work, to remove disconnected and/or abandoned facilities at the UTILITY's cost. UTILITY facilities not removed pursuant to this Agreement shall remain the ownership, operation and maintenance responsibility of the UTILITY.
- 2.3 Salvage: All materials removed by the STATE shall be reclaimed or disposed of by the STATE and shall become the property of the STATE. If the UTILITY desires to retain such materials and the STATE agrees, the value of salvaged materials will be paid to the STATE in an amount not less than that required by the Program Guide: Utility Relocation and Accommodation on Federal Aid Highway Projects.
- □ 2.4 The UTILITY may furnish an inspector for the Work. The UTILITY agrees that it is solely responsible for all such inspection costs. The UTILITY's inspector shall not directly contact the STATE's contractor. All contact between the UTILITY's inspector and the STATE's contractor shall be through the STATE's representatives. The STATE's Project Construction Engineer may require the removal and/or replacement of the UTILITY's inspector if the inspector interferes with the STATE's Project, STATE's contractor and/or the Work.

OR

□ 2.4 The UTILITY shall furnish an inspector for the Work. The UTILITY agrees that it is solely responsible for all such inspection costs. The UTILITY's inspector shall not directly contact the STATE's contractor. All contact between the UTILITY's inspector and the STATE's contractor shall be through the STATE's representatives. The STATE's Project Construction Engineer may require the removal and/or replacement of the UTILITY's inspector if the inspector interferes with the STATE's Project, STATE's contractor and/or the Work.

DOT Form 224-062 EF Revised 1/2011 Page 2 of 6

Utility Construction Agreement Work by State – Utility Cost DOT Form 224-062 EF (Page 2 of 6)

2.5	The STATE shall promptly notify the UTILITY in writing when the Work is completed.
2.6	The UTILITY shall, within() working days of being notified that the Work is completed: (a) delive a letter of acceptance to the STATE which shall include a release and waiver of all future claims or demands of any nature resulting from the performance of the Work and the STATE's administration thereof, or (b) deliver to the STATE written reasons why the Work does not comply with the previously approved Plans and Special Provisions.
	The UTILITY agrees to work diligently and in good faith with the STATE to resolve any issues so as not to delay the STATE Project. If all issues are resolved, the UTILITY agrees to deliver to the STATE a letter of acceptance as provided herein.
2.7	If the UTILITY does not respond within() working days as provided in Section 2.6, the Work and the administration thereof will be deemed accepted by the UTILITY, and the STATE shall be released from all future claims and demands.
2.8	Upon completion and acceptance of the Work pursuant to Sections 2.6 or 2.7, the UTILITY agrees that it shall be solely responsible for all future ownership, operation and maintenance costs of its facilities, without STATE liability or expense.
2.9	The STATE will prepare the final construction documentation in general conformance with the STATE's Construction Manual. The STATE will maintain one set of plans as the official "as-built" set, then make notations in red of all plan revisions typically recorded per standard STATE practice, as directed by the STATE's Construction Manual. Once the UTILITY has accepted the Work per Section 2.6 or 2.7, the STATE upon request by the UTILITY will provide one reproducible set of contract as-builts to the UTILITY, and the UTILITY agrees to pay the cost of reproduction upon receipt of a STATE invoice
	3. PAYMENT
3.1	The UTILITY agrees that it shall be responsible for the actual direct and related indirect costs, including mobilization, construction engineering, contract administration and overhead costs, associated with the Work. The cost of this Work is estimated to be Dollars (\$). An itemized estimate of UTILITY-responsible costs for Work to be performed by the STATE on behalf of the UTILITY is included in Exhibit B, Cost Estimate.
3.2	When applicable the UTILITY agrees to pay the STATE the "Advance Payment Amount" stated above within twenty (20) calendar days after the STATE submits its first partial payment request to the UTILITY. The advance payment represents fifteen (15) percent of the estimate of cost for which the UTILITY is responsible. The advance payment will be carried throughout the life of the Work with final adjustment made in the final invoice
3.3	The Parties acknowledge and agree that the STATE does not have the legal authority to advance state funds for the UTILITY's Work under this Agreement. Should the UTILITY fail to make payment according to the terms of this Agreement, the STATE shall have the right to terminate this Agreement, charging the UTILITY for all associated costs of termination, including non-cancellable items, as well as associated Project delay and contractor claims. Such termination shall not relieve the UTILITY's obligation to timely relocate its facilities as provided under Section 1.6.2
3.4	The UTILITY, in consideration of the faithful performance of the Work to be done by the STATE, agrees to pay the STATE for the actual direct and related indirect cost of all Work for which the UTILITY is responsible, including mobilization, construction engineering, administration and overhead costs. The STATE shall invoice the UTILITY and provide supporting documentation therefore, and the UTILITY agrees to pay the STATE within thirty (30) calendar days of receipt of an invoice. A partial payment will not constitute agreement as to the appropriateness of any item and that, at the time of final invoice, the Parties will resolve any discrepancies.

Utility Construction Agreement Work by State – Utility Cost DOT Form 224-062 EF (Page 3 of 6)

4. CHANGE IN WORK OR COST INCREASE

- 4.1 Increase in Cost: In the event unforeseen conditions require an increase in the cost of the Work for which the UTILITY is responsible, above the Exhibit B, Cost Estimate (including sales tax, engineering, and contingencies) by more than _____ (______) percent, the Parties agree to modify Exhibit B to include such cost increase.
- 4.2 If the STATE determines that additional Work or a change in the Work is required, prior written approval must be secured from the UTILITY; however, where the change is required to mitigate a Project emergency or safety threat to the traveling public, the STATE will direct the change without the UTILITY's prior approval. The STATE will notify the UTILITY of such change as soon as possible thereafter. The UTILITY agrees to respond to all STATE change order requests in writing and within five (5) working days. STATE notification shall not be required for UTILITY-requested changes. The UTILITY agrees to pay all costs associated with the changed Work, as well as the costs of Project or Work delays and/or subsequent contractor claims associated with the UTILITY's failure to timely respond as required.
- 4.3 The UTILITY may request additions to the Work through the STATE in writing. The STATE will implement the requested changes as elective changes, provided that a change does not negatively impact the STATE's transportation system and complies with the Standard Specifications, Project permits, state and/or federal law, applicable rules and/or regulations, and/or STATE design policies, and does not unreasonably delay critically scheduled Project contract activities.
- 4.4 All elective changes to the Work shall be approved in writing by the UTILITY before the STATE directs the contractor to implement the changes, even if an executed change order is not required by the Project contract. The UTILITY agrees to pay for the increases in cost, if any, for such elective changes in accordance with Section 3.
- 4.5 The STATE will make available to the UTILITY all change order documentation related to the Work.

5. FRANCHISE OR PERMIT

5.1 The UTILITY shall apply for a permit, franchise or an amendment to its current franchise for those new or modified UTILITY facilities that will be located within the STATE's right of way. After receiving the application, the STATE will issue the UTILITY a permit or a new or amended franchise.

6. RIGHT OF ENTRY

6.1 The UTILITY agrees to arrange for rights of entry upon all privately owned lands upon which the UTILITY has a claimed property right and which are necessary to perform the Work. The UTILITY also agrees to obtain all necessary permissions for the STATE to perform the Work on such lands, which may include reasonable use restrictions on those lands. The UTILITY agrees to provide the rights of entry and applicable permissions under this section to the STATE within _____ (_____) calendar days of entering into this Agreement. Upon completion of the Work on such lands, the rights of entry and permissions shall terminate.

7. GENERAL PROVISIONS

7.1 Indemnification: To the extent authorized by law, the UTILITY and STATE shall indemnify and hold harmless one another and their employees and/or officers from and shall process and defend at its own expense any and all claims, demands, suits at law or equity, actions, penalties, losses, damages (both to persons and/or property), or costs, of whatsoever kind or nature, brought against the one Party arising out of, in connection with, or incident to the other Party's performance or failure to perform any aspect of this Agreement, provided, however, that if such claims are caused by or result from the concurrent negligence of (a) the UTILITY and (b) the STATE, their respective employees and/or officers, or involves those actions covered by RCW 4.24.115, this indemnity provision shall be valid and enforceable only to the extent of the negligence of the UTILITY or STATE, and provided further, that nothing herein shall require the UTILITY or STATE to hold harmless or defend the other or its employees and/or officers from any claims arising from that Party's sole negligence or that of its employees and/or officers. The terms of this section shall survive the termination of this Agreement.

DOT Form 224-062 EF Revised 1/2011 Page 4 of 6

Utility Construction Agreement Work by State – Utility Cost

DOT Form 224-062 EF (Page 4 of 6)

- 7.2 <u>Disputes</u>: If a dispute occurs between the UTILITY and the STATE at any time during the prosecution of the Work, the Parties agree to negotiate at the management level to resolve any issues. Should such negotiations fail to produce a satisfactory resolution, the Parties agree to enter into arbitration and/or mediation before proceeding to any other legal remedy. Each Party shall be responsible for its own fees and costs. The Parties agree to equally share the cost of a mediator or arbiter.
- 7.3 Venue: In the event that either Party deems it necessary to institute legal action or proceedings to enforce any right or obligation under this Agreement, the Parties hereto agree that any such action or proceedings shall be brought in the superior court situated in Thurston County, Washington. Each Party shall be responsible for its own attorney's fees and costs.

7.4 <u>Termination</u>:

- 7.4.1 Unless otherwise provided herein, the UTILITY may terminate this Agreement upon thirty (30) calendar days written notice to the STATE. If this Agreement is terminated by the UTILITY prior to the fulfillment of the terms stated herein, the UTILITY shall reimburse the STATE for all actual direct and related indirect expenses and costs, including mobilization, construction engineering, contract administration and overhead costs, incurred up to the date of termination associated with the UTILITY Work, as well as the cost of non-cancelable obligations, including any redesign, reengineering or re-estimating, if necessary, to delete the Work, and contractor claims, if any, payment in accordance with Section 3. Further, the UTILITY acknowledges and agrees that should it terminate this Agreement, such termination shall not relieve the UTILITY from its responsibility to design, remove, relocate and/or construct its facilities so as not to delay or conflict with the STATE's Project. The STATE agrees to provide to the UTILITY all Work-related documents upon final payment by the UTILITY.
- 7.4.2 Unless otherwise provided herein, the STATE may terminate this Agreement upon thirty (30) calendar days written notice to the UTILITY. Should the STATE terminate this Agreement, the UTILITY shall reimburse the STATE for all actual direct and related indirect expenses and costs, including mobilization, construction engineering, contract administration and overhead costs, incurred by the STATE up to the date of termination associated with the UTILITY Work. The UTILITY acknowledges and agrees that should the STATE terminate this Agreement, such termination shall not relieve the UTILITY from its responsibility to design, remove, relocate and/or construct its facilities so as not to delay or conflict with the STATE's Project. The STATE agrees to provide to the UTILITY all Work-related documents upon final payment by the UTILITY.
- 7.5 <u>Amendments</u>: This Agreement may be amended by the mutual agreement of the Parties. Such amendments or modifications shall not be binding unless put in writing and signed by persons authorized to bind each of the Parties.
- 7.6 Independent Contractor: Both Parties shall be deemed independent contractors for all purposes, and the employees of each Party and any of its contractors, subcontractors, consultants, and the employees thereof, shall not in any manner be deemed to be the employees of the other Party.
- 7.7 Audit and Records: During the progress of the Work and for a period of not less than three (3) years from the date of final payment, both Parties shall maintain the records and accounts pertaining to the Work and shall make them available during normal business hours and as often as necessary, for inspection and audit by the other Party, State of Washington, and/or Federal Government and copies of all records, accounts, documents or other data pertaining to the Work will be furnished upon request. The requesting Party shall pay the cost of copies produced. If any litigation, claim or audit is commenced, the records and accounts along with supporting documentation shall be retained until any litigation, claim or audit finding has been resolved even though such litigation, claim or audit continues past the three-year retention period.
- 7.8 Working Days: Working days for this Agreement are defined as Monday through Friday, excluding Washington State holidays per RCW 1.16.050.

DOT Form 224-062 EF Revised 1/2011 Page 5 of 6

Utility Construction Agreement Work by State – Utility Cost DOT Form 224-062 EF (Page 5 of 6)

UTILITY	STATE OF WASHINGTON DEPARTMENT OF TRANSPORTATION
Ву	Ву
Name	Name
Title	Title
Date	Date

Utility Construction Agreement Work by State – Utility Cost DOT Form 224-062 EF (Page 6 of 6)

	•	ent of Transporta		Utility Name and Address		
Ut	ility Cons	truction Agree	ment			
	Work by	State - Shared Cost				
Agreer	ment Number	Region		Project Title / Location		
Contro	ol Section State F	Route Mileposts From To	o			
Estima	ated Agreement Amo	unt Advance Payment Amo	ount St	ate Share Amount	Utility Share Amount	
				%		%
erforr HER ights HER nd/or	n the relocation, content the relocation, content the relocation of the relation of the relati	enstruction, and/or removal sludes Betterments; New Facilities; Removal responsible for (1) the corperty, such as being locate facilities, and to be in the best public interests.	of the UTIL Relocation of all of Existing est of the Wild pursuant of	of Facilities with Property Rights; g Facilities from the STATE rightork for UTILITY facilities located to a franchise, a permit, or undoc	☐ Facilities without Protest of way, and without a documented or umented permission, (2)	operty wnership of
WHER	THEREFORE, pui	suant to RCW 47.10.210 a	nd chapter 4	47.44 RCW and in consideration		covenants,
WHER NOW, and pe	erformances contai	ned herein, as well as the a		47.44 RCVV and in consideration hibits which are incorporated and		covenants,
WHER NOW, and pe	erformances contai	ned herein, as well as the a	ttached Ext	hibits which are incorporated and		covenants,
VHER NOW, and pe	erformances contai	ned herein, as well as the a REED AS FOLLOWS: 1. PLAN	ttached Exh	nibits which are incorporated and	made a part hereof,	
WHER NOW, and pe	erformances contain MUTUALLY AGI Program Guiden definitions and a	ned herein, as well as the a REED AS FOLLOWS: 1. PLAN Utility Relocation and According	S, SPEC	IFICATIONS AND BIDS on Federal Aid Highway Project der this Agreement. By this refere	made a part hereof, s shall determine and es	tablish the
WHER NOW, and pe	Program Guide: definitions and a made a part of ti Betterment: A b practice, or any	ned herein, as well as the a REED AS FOLLOWS: 1. PLAN Utility Relocation and Accompliance and particular and particular and particular and particular and particular and particular and Accommodation on F	S, SPEC mmodation yments und ntained here ent to the U If any of th	IFICATIONS AND BIDS on Federal Aid Highway Project der this Agreement. By this refere	s shall determine and es nce this document is add code, regulation, standa as defined in the Program	tablish the opted and rid industry m Guide:

Utility Construction Agreement Work by State – Shared Cost DOT Form 224-071 EF (Page 1 of 6)

- 1.3 Accrued Depreciation: Accrued depreciation may be applied to any of the UTILITY's major facilities, such as a building, pump station, power plant, etc. Accrued depreciation shall not apply to the UTILITY's primary facilities, such as pipelines, conductors, poles, cable, conduit, etc. If any UTILITY facility does qualify for an adjustment due to accrued depreciation as defined in Program Guide: Utility Relocation and Accommodation on Federal Aid Highway Projects, the costs are calculated according to the formula in the Program Guide and the result is shown as a UTILITY cost in Exhibit B Cost Estimate.
- 1.4 The STATE, acting on behalf of the UTILITY, agrees to perform the UTILITY facilities Work in accordance with Exhibit A, Special Provisions, and Exhibit C, Plans, where either: (1) UTILITY supplied the Work plans and special provisions to the STATE, or (2) STATE developed the Work plans and special provisions from UTILITY-provided information. The STATE has incorporated the Plans and Special Provisions into the STATE Project in accordance with UTILITY requirements. The UTILITY agrees that it is solely responsible for insuring that all Special Provisions, Plans and UTILITY standards are met and that it has supplied the STATE the with all applicable standards, codes, regulations, or any other requirements the UTILITY is obligated to meet, unless otherwise noted.
- 1.5 The UTILITY has reviewed and approved the Work Special Provisions and Plans that have been incorporated into the STATE Project. The STATE will advertise the Work and Project for bids. The STATE will be the UTILITY's representative during the Ad and award period. When requested by the STATE, the UTILITY shall timely assist the STATE in answering bid questions and resolving any design issues that may arise that are associated with the Work. All comments and clarifications must go through the STATE. If the UTILITY supplied the Work plans and special provisions, the UTILITY agrees to provide the STATE with any addenda required for the Work during the Ad period, to the Parties' mutual satisfaction.
- 1.6 The STATE will provide the UTILITY with written notification of the bid price on the day of bid opening for all Work items for which the UTILITY is responsible for the cost. The UTILITY shall respond in writing to the STATE, stating its Acceptance or Rejection of the Work items, within two (2) working days.
- 1.7 Should the UTILITY reject the bid Work items for which it has cost responsibility:
 - 1.7.1 The STATE shall delete said items from the Project. The UTILITY agrees to reimburse the STATE for engineering costs and direct and related indirect costs incurred by the STATE associated with deleting the bid Work items from the Project, including any redesign, reengineering or re-estimating, if necessary, to delete the Work items, and the UTILITY agrees to pay such costs upon receipt of a STATE invoice.
 - 1.7.2 The UTILITY agrees that should it reject the bid Work items for which it has cost responsibility, it shall continue to be obligated to timely relocate its facilities as required by the STATE Project. The UTILITY further agrees that should its actions delay or otherwise damage the STATE Project, it shall be liable for such costs.

2. CONSTRUCTION, INSPECTION, AND ACCEPTANCE

- 2.1 The STATE agrees to administer the Work on behalf of the UTILITY.
- 2.2 The UTILITY agrees to disconnect and/or reconnect its facilities as required by the STATE when such disconnection or reconnection is required to be performed by the UTILITY. The Parties agree to define disconnect and/or reconnection requirements, including notification and response in Exhibit A. The STATE agrees, as part of the Work, to remove disconnected and/or abandoned facilities at the cost of either the STATE or UTILITY, whichever is responsible for such costs. UTILITY facilities not removed pursuant to this Agreement shall remain the ownership, operation and maintenance responsibility of the UTILITY.
- 2.3 Salvage: All materials removed by the STATE shall be reclaimed or disposed of by the STATE and shall become the property of the STATE. If the UTILITY desires to retain such materials and the STATE agrees, the value of salvaged materials will be paid to the STATE in an amount not less than that required by the Program Guide: Utility Relocation and Accommodation on Federal Aid Highway Projects.

DOT Form 224-071 EF Revised 10/09 Page 2 of 6

Utility Construction Agreement Work by State – Shared Cost DOT Form 224-071 EF (Page 2 of 6)

2.4	The UTILITY may furnish an inspector for the Work. The UTILITY agrees that it is solely responsible for all such inspection costs. The UTILITY's inspector shall not directly contact the STATE's contractor. All contact between the UTILITY's inspector and the STATE's contractor shall be through the STATE's representatives. The STATE's Project Construction Engineer may require the removal and/or replacement of the UTILITY's inspector if the inspector interferes with the STATE's Project, STATE's contractor and/or the Work.
2.5	The STATE shall promptly notify the UTILITY in writing when the Work is completed.
2.6	The UTILITY shall, within () working days of being notified that the Work is completed: (a) deliver a letter of acceptance to the STATE which shall include a release and waiver of all future claims or demands of any nature resulting from the performance of the Work and the STATE's administration thereof, or (b) deliver to the STATE written reasons why the Work does not comply with the previously approved Plans and Special Provisions.
2.7	If the UTILITY does not respond within () working days as provided in section 2.6, the Work and the STATE's administration thereof will be deemed accepted by the UTILITY, and the STATE shall be released from al future claims and demands.
2.8	Upon completion and acceptance of the Work pursuant to Sections 2.6 or 2.7, the UTILITY agrees that it shall be solely responsible for all future ownership, operation and maintenance costs of its facilities, without STATE liability or expense.
2.9	The STATE will prepare the final construction documentation in general conformance with the STATE's Construction Manual. The STATE will maintain one set of plans as the official "as-built" set, then make notations in red of all plan revisions typically recorded per standard STATE practice, as directed by the STATE's Construction Manual. Once the UTILITY has accepted the Work per Section 2.6 or 2.7, the STATE upon request by the UTILITY will provide one reproducible set of contract as-builts to the UTILITY, and the UTILITY agrees to pay the cost of reproduction upon receipt of a STATE invoice.
	3. PAYMENT
3.1	The UTILITY agrees that it shall be responsible for the actual direct and related indirect costs, including mobilization, construction engineering, contract administration and overhead costs, associated with the Work for (1) new UTILITY facilities, (2) betterments, and/or (3) Work where the UTILITY does not have a documented ownership of and/or interest in real property, such as an easement, fee title, or a court finding of prescriptive right for its facilities. The cost of this Work is estimated to be
3.2	The STATE agrees that it shall be responsible for all Work costs where the UTILITY does have a documented ownership of and/or interest in real property, such as an easement, fee title, or a court finding of prescriptive right for its facilities. Exhibit B contains an itemized estimate of STATE-responsible costs for Work to be performed by the STATE on behalf of the UTILITY.
3.3	The UTILITY agrees to pay the STATE the "Advance Payment Amount" stated above within twenty (20) days after the STATE submits its first partial payment request to the UTILITY. The advance payment represents fifteen (15) percent of the estimate of cost for which the UTILITY is responsible. The advance payment will be carried throughout the life of the Work with final adjustment made in the final invoice.
3.4	The Parties acknowledge and agree that the STATE does not have the legal authority to advance state funds for the UTILITY's cost portion of the Work under this Agreement. Should the UTILITY fail to make payment according to the terms of this Agreement, the STATE shall have the right to terminate this Agreement, charging the UTILITY for all associated costs of termination, including non-cancellable items, as well as associated Project delay and contractor claims. Such termination shall not relieve the UTILITY's obligation to timely relocate its facilities as provided under section 1.7.2

Utility Construction Agreement Work by State – Shared Cost DOT Form 224-071 EF (Page 3 of 6) 3.5 The UTILITY, in consideration of the faithful performance of the Work to be done by the STATE, agrees to pay the STATE for the actual direct and related indirect cost of all Work for which the UTILITY is responsible, including mobilization, construction engineering, contract administration and overhead costs. The STATE shall invoice the UTILITY and provide supporting documentation therefore, and the UTILITY agrees to pay the STATE within thirty (30) calendar days of receipt of an invoice. A partial payment will not constitute agreement as to the appropriateness of any item and that, at the time of final payment, the Parties will resolve any discrepancies.

4. CHANGE IN WORK OR COST INCREASE

- 4.1 Increase in Cost: In the event unforeseen conditions require an increase in the cost of the Work for which the UTILITY is responsible, above the Exhibit B, Cost Estimate (including sales tax, engineering, and contingencies) by more than _____ (______) percent, the Parties agree to modify Exhibit B to include such cost increase.
- 4.2 If the STATE determines that additional Work or a change in the Work is required, prior written approval must be secured from the UTILITY; however, where the change is required to mitigate a Project emergency or safety threat to the traveling public, the STATE will direct the the change without the UTILITY's prior approval. The STATE will notify the UTILITY of such change as soon as possible thereafter. The UTILITY agrees to respond to all STATE change order requests in writing and within the time limits identified in Exhibit A. The UTILITY agrees to pay all change order Work costs for which it is responsible, as well as the costs of Project or Work delays and/or subsequent contractor claims associated with the UTILITY's failure to timely respond as required.
- 4.3 The UTILITY may request additions to the Work through the STATE in writing. The STATE will implement the requested changes as elective changes, provided that a change does not negatively impact the STATE's transportation system and complies with the Standard Specifications, Project permits, state and/or federal law, applicable rules and/or regulations, and/or STATE design policies, and does not unreasonably delay critically scheduled Project contract activities.
- 4.4 All elective changes to the Work shall be approved in writing by the UTILITY before the STATE directs the contractor to implement the changes, even if an executed change order is not required by the Project contract. The UTILITY agrees to pay for the increases in cost, if any, for such elective changes in accordance with Section 3.
- 4.5 The STATE will make available to the UTILITY all change order documentation related to the Work.

5. FRANCHISE, PERMIT OR EASEMENT

- 5.1 Upon completion of the Work covered under this Agreement, the UTILITY agrees to prepare, execute and deliver to the STATE a quit claim deed for all existing easements, fee title, or court finding of prescriptive right, which will be vacated as a result of the relocation of UTILITY facilities.
- 5.2 In exchange for the quit claim deed, the STATE agrees to grant or issue the UTILITY an easement, permit, or franchise, as defined in Exhibit A, for those UTILITY facilities which will remain on or which cross the STATE's right-of-way and for which the UTILITY had an easement, fee title or court finding of prescriptive right. A legal description of and use conditions for an easement to be granted encumbering STATE right of way shall be included in Exhibit A.
- 5.3 The UTILITY shall apply for a permit, franchise or an amendment to its current franchise or permit for those new or modified UTILITY facilities that will be located within the STATE's right of way. After receiving the application, the STATE will issue the UTILITY a permit or a new or amended franchise.

6. RIGHT OF ENTRY

6.1 The UTILITY hereby grants to the STATE a right of entry onto all lands in which it has an interest for construction of the Work as defined in Exhibits A and C. Upon completion and acceptance of the Work, this right of entry shall terminate, except as otherwise provided in Section 5.

DOT Form 224-071 EF Revised 10/09

Page 4 of 6

Utility Construction Agreement Work by State – Shared Cost DOT Form 224-071 EF (Page 4 of 6)

6.2	The UTILITY agrees to arrange for rights of entry upon all privately owned lands upon which the UTILITY has an easement,
	documented property interest, or permit that are necessary to perform the Work. The UTILITY also agrees to obtain all
	necessary permissions for the STATE to perform the Work on such lands, which may include reasonable use restrictions
	on those lands. The UTILITY agrees to provide the rights of entry and applicable permissions to the STATE within
	() calendar days of entering into this Agreement. Upon completion of the Work on such lands,
	the rights of entry and permissions shall terminate, except as otherwise provided in Section 5.

7. GENERAL PROVISIONS

- 7.1 Indemnification: To the extent authorized by law, the UTILITY and STATE shall indemnify and hold harmless one another and their employees and/or officers from and shall process and defend at its own expense any and all claims, demands, suits at law or equity, actions, penalties, losses, damages (both to persons and/or property), or costs, of whatsoever kind or nature, brought against the one Party arising out of, in connection with, or incident to the other Party's performance or failure to perform any aspect of this Agreement; provided however, that if such claims are caused by or result from the concurrent negligence of (a) the UTILITY and (b) the STATE, their employees, and/or officers, or involves those actions covered by RCW 4.24.115, this indemnity provision shall be valid and enforceable only to the extent of the negligence of the UTILITY or STATE, and provided further, that nothing herein shall require the UTILITY or STATE to hold harmless or defend the other or its employees and/or officers from any claims arising from that Party's sole negligence or that of its employees and/or officers. The terms of this section shall survive the termination of this Agreement.
- 7.2 Disputes: If a dispute occurs between the UTILITY and the STATE at any time during the performance of the Work, the Parties agree to negotiate at the management level to resolve any issues. Should such negotiations fail to produce a satisfactory resolution, the Parties agree to enter into arbitration and/or mediation before proceeding to any other legal remedy. Each Party shall be responsible for its own fees and costs. The Parties agree to equally share in the cost of a mediator or arbiter.
- 7.3 Venue: In the event that either Party deems it necessary to institute legal action or proceedings to enforce any right or obligation under this Agreement, the Parties hereto agree that any such action or proceedings shall be brought in the superior court situated in Thurston County, Washington. Further, the Parties agree that each shall be responsible for its own attorneys fees and costs.
- 7.4 Termination: Neither the STATE nor the UTILITY may terminate this Agreement without the concurrence of the other Party, except as otherwise provided herein. Should the UTILITY terminate this Agreement prior to the fulfillment of the terms stated herein, the UTILITY agrees to reimburse the STATE for all actual direct and related indirect expenses and costs, including mobilization, construction engineering, contract administration and overhead costs, incurred up to the date of termination, as well as the cost of non-cancelable obligations, work order close out costs, and documentation finalization costs, Project delays, and contractor claims associated with the UTILITY's Agreement termination. Payments shall be made pursuant to the provisions of Section 3.
- 7.5 Amendments: This Agreement may be amended by the mutual agreement of the Parties. Such amendments or modifications shall not be binding unless put in writing and signed by persons authorized to bind each of the Parties.
- 7.6 Independent Contractor: Both Parties shall be deemed independent contractors for all purposes, and the employees of each Party and any of its contractors, subcontractors, consultants, and the employees thereof, shall not in any manner be deemed to be the employees of the other Party.
- 7.7 Audit and Records: During the progress of the Work and for a period of not less than three (3) years from the date of final payment, both Parties shall maintain the records and accounts pertaining to the Work and shall make them available during normal business hours and as often as necessary, for inspection and audit by the other Party, State of Washington, and/or Federal Government and copies of all records, accounts, documents or other data pertaining to the Work will be furnished upon request. The requesting Party shall pay the cost of copies produced. If any litigation, claim or audit is commenced, the records and accounts along with supporting documentation shall be retained until any litigation, claim or audit finding has been resolved even though such litigation, claim or audit continues past the three-year retention period.

DOT Form 224-071 EF Revised 10/09 Page 5 of 6

Utility Construction Agreement Work by State – Shared Cost DOT Form 224-071 EF (Page 5 of 6)

7.8 Working Days: Working day holidays per RCW 1.16.050	ys for this Agreement are defined as Monday through Friday, excluding Washington State
IN WITNESS WHEREOF, the Partie	es hereto have executed this Agreement as of the day and year last written below.
UTILITY	STATE OF WASHINGTON DEPARTMENT OF TRANSPORTATION
Ву	By
Name	Name
Title	Title
Date	Date

Utility Construction Agreement Work by State – Shared Cost DOT Form 224-071 EF (Page 6 of 6)



Utility Preliminary Engineering Agreement Work by Utility - State Cost					ering	Utility Name and Address
Agreement Number Region					Project Title / Location	
Control Section	State R	oute	Mileposts From	1	Го	
Estimated Agreeme	ent Amou	int				

This Utility Preliminary Engineering Agreement, herein "Agreement," is made and entered into between the State of Washington, Department of Transportation, herein "STATE," and the above named Utility, herein "UTILITY."

WHEREAS, the STATE is planning the construction or improvement of the State Route as shown above for the listed STATE project, and in connection therewith, it is necessary to remove, relocate or construct certain UTILITY facilities, and

WHEREAS, the STATE is responsible for the cost of the preliminary engineering for the UTILITY's facilities that are located pursuant to a documented ownership interest in real property, such as an easement, fee title, or court finding of prescriptive right, which is impacted by the STATE project, but the STATE is not responsible for preliminary engineering costs associated with facility betterments, and

WHEREAS, it is deemed to be in the best public interest for the UTILITY to develop the preliminary engineering, including the preparation of plans, specifications and cost estimate, herein the "Work," for the removal, relocation or construction of the UTILITY's facilities as part of the STATE's project, and

WHEREAS, the STATE and the UTILITY intend to enter into a Utility Construction Agreement to cover the actual construction, relocation, and/or removal of the UTILITY's facilities,

NOW, THEREFORE, pursuant to chapter RCW 47.10.210 and chapter 47.44 RCW, and in consideration of the terms, conditions, covenants, and performances contained herein, as well as the attached Exhibits which are incorporated and made a part hereof,

IT IS MUTUALLY AGREED AS FOLLOWS:

1. PLANS, SPECIFICATIONS AND BIDS

- 1.1 Program Guide: Utility Relocation and Accommodation on Federal Aid Highway Projects shall determine and establish the definitions and applicable standards and payments under this Agreement. By this reference this document is adopted and made a part of this Agreement as if fully contained herein.
- 1.2 Betterment: A betterment is any improvement to the UTILITY's facilities not required by code, regulation, standard industry practice, or any other applicable regulation. If any of the Work constitutes a betterment as defined in the Program Guide: Utility Relocation and Accommodation on Federal Aid Highway Projects, the UTILITY is solely responsible for the preliminary engineering costs of such improvement.
- 1.3 The UTILITY agrees to perform the preliminary engineering, including the preparation of plans, specifications and cost estimates (PS&E), herein the "Work," for the removal, relocation, and/or construction of the UTILITY's facilities impacted by the STATE's project. Should the Work include betterments to the facilities, the UTILITY shall identify such betterments for STATE review. The STATE has provided to the UTILITY a copy of the STATE's project plans, identified as Exhibit C.

DOT Form 224-072 EF Revised 1/2011 Page 1 of 4

Utility Preliminary Agreement Work by Utility – State Cost DOT Form 224-072 EF (Page 1 of 4)

- 1.4 The UTILITY agrees to provide the STATE a copy of its PS&E, including the identification of betterments, if any. The STATE will review for acceptance of the PS&E to ensure that it is in compliance with STATE requirements and standards prior to incorporating it into the STATE project plans. The Parties agree to comply with the document submission and review process as identified in Exhibit A, Special Provisions, including the Scope of Work.
- 1.5 If the UTILITY is not adequately staffed or equipped to perform all of the Work required herein, the UTILITY may have all or part of the Work performed by consultant(s) under a contract let by the UTILITY or have the Work performed under an ongoing contract with a UTILITY consultant. UTILITY consultant(s) shall be in good standing with the STATE, and the UTILITY shall provide to the STATE for STATE review a cost estimate for the Work to be performed by the UTILITY's consultant(s).

2. PAYMENT

- 2.1 The STATE is responsible for the cost of the Work, excluding all betterment work, for the UTILITY's facilities that are located pursuant to a documented ownership interest in real property, such as an easement, fee title, or court finding of prescriptive right, which are impacted by the STATE project, as shown in Exhibits A and B. Exhibit B, Cost Estimate, contains an itemized cost estimate of STATE-responsible costs for the Work to be performed by the UTILITY.
- 2.2 The STATE, in consideration of the faithful performance of the Work to be done by the UTILITY, agrees to reimburse the UTILITY for the actual direct and related indirect cost of the Work, excluding all betterment work, for which the STATE is responsible as defined in Exhibits A and B. The UTILITY agrees to invoice the STATE and provide supporting documentation for all charges, and the STATE agrees to pay the UTILITY within thirty (30) calendar days of receipt of an invoice. Payments shall not be more frequent than one per month. A partial payment will not constitute agreement as to the appropriateness of any item and that, at the time of final invoice, the Parties will resolve any discrepancies.
- 2.3 The UTILITY shall submit a final billing to the STATE within ninety (90) calendar days following completion of the Work.

3. CHANGE IN WORK OR COST INCREASE

- 3.1 Increase in Cost: In the event unforeseen conditions require an increase in the cost of the Work for which the STATE is responsible, the Exhibit B, Cost Estimate (including sales tax, engineering, and contingencies) by more than _____ (______) percent, the Parties agree to modify Exhibit B to include such cost increase.
- 3.2 Should it be necessary to modify the Scope of Work, the UTILITY agrees to immediately notify the STATE of all proposed changes, and the STATE agrees to provide written notice of its acceptance or rejection of the change(s), in writing, within _____ (_____) working days.

4. RIGHT OF ENTRY

- 4.1 The STATE hereby grants to the UTILITY a right of entry onto all lands in which it has an interest for the Work as defined in Exhibits A and C. Upon completion and acceptance of the Work, this right of entry shall terminate, except as otherwise provided in Section 5.4.
- 4.2 The UTILITY agrees to obtain rights of entry, if needed, upon all privately owned lands necessary to perform the Work. The UTILITY also agrees to obtain all necessary permissions for the STATE to enter upon such lands, if required, for the duration of this Agreement. The UTILITY agrees to provide the rights of entry and applicable permissions to the STATE within _____ (______) calendar days of entering into this Agreement. Upon completion of the Work on such lands, the rights of entry and permissions shall terminate, except as otherwise provided in Section 5.4.

DOT Form 224-072 EF Revised 1/2011 Page 2 of 4

Utility Preliminary Agreement Work by Utility – State Cost DOT Form 224-072 EF (Page 2 of 4)

5. GENERAL PROVISIONS

- 5.1 Indemnification: The UTILITY shall indemnify and hold harmless the STATE and its agents, employees, and/or officers from and shall process and defend at its own expense any and all claims, demands, suits at law or equity, actions, penalties, losses, damages (both to persons and/or property), or costs, of whatsoever kind or nature, brought against the STATE and its agents, employees and/or officers, arising out of, in connection with, or incident to the Work performed by the UTILITY pursuant to the terms of this Agreement. Provided, however, that if such claims are caused by or result from the concurrent negligence of (a) the UTILITY and (b) the STATE, its agents, employees, and/or officers, or involves those actions covered by RCW 4.24.115, this indemnity provision shall be valid and enforceable only to the extent of the intentional or negligent acts or omissions of the UTILITY; Provided further, that nothing herein shall require the UTILITY to hold harmless or defend the STATE, its agents, employees, and/or officers from any claims arising from the sole negligence of the STATE, its agents, employees, and/or officers. This indemnification shall survive any termination of this Agreement.
- 5.2 <u>Disputes</u>: If a dispute occurs between the UTILITY and the STATE at any time during the performance of the Work pursuant to this Agreement, the Parties agree to negotiate at the management level to resolve any issues. Should such negotiations fail to produce a satisfactory resolution, the Parties agree to enter into arbitration and/or mediation before proceeding to any other legal remedy. Each Party shall be responsible for its own fees and costs. The Parties agree to equally share in the cost of a mediator or arbiter.
- 5.3 Venue: In the event that either Party to this Agreement deems it necessary to institute legal action or proceedings to enforce any right or obligation under this Agreement, the Parties agree that any such action or proceedings shall be brought in the superior court situated in Thurston County, Washington. Further, the Parties agree that each shall be responsible for its own attorneys fees and costs.
- 5.4 <u>Termination</u>: Neither the STATE nor the UTILITY may terminate this Agreement without the concurrence of the other Party. Termination shall be in writing and signed by both Parties.
- 5.5 <u>Amendments</u>: This Agreement may be amended by the mutual agreement of the Parties. Such amendments or modifications shall not be binding unless put in writing and signed by persons authorized to bind each of the Parties.
- 5.6 Independent Contractor: Both Parties shall be deemed independent contractors for all purposes, and the employees of each Party and any of its contractors, subcontractors, consultants, and the employees thereof, shall not in any manner be deemed to be the employees of the other Party.
- 5.7 Audit and Records: During the progress of the Work and for a period of not less than three (3) years from the date of final payment, the UTILTITY shall maintain the records and accounts pertaining to the Work and shall make them available during normal business hours and as often as necessary, for inspection and audit by the State of Washington and/or Federal Government and copies of all records, accounts, documents or other data pertaining to the Work will be furnished upon request. The requesting Party shall pay the cost of copies produced. If any litigation, claim or audit is commenced, the records and accounts along with supporting documentation shall be retained until any litigation, claim or audit finding has been resolved even though such litigation, claim or audit continues past the three-year retention period.
- 5.8 Working Days: Working days for this Agreement are defined as Monday through Friday, excluding Washington State holidays per RCW 1.16.050.

DOT Form 224-072 EF Revised 1/2011

Page 3 of 4

Utility Preliminary Agreement Work by Utility – State Cost DOT Form 224-072 EF (Page 3 of 4)

	ereto have executed this Agreement as of the day and year last w	Mon bolow.
UTILITY	STATE OF WASHINGTON DEPARTMENT OF TRANSPORTA	ATION
Ву	By	
Name	Name	
Title	Title	
Date	Date	

Utility Preliminary Agreement Work by Utility – State Cost DOT Form 224-072 EF (Page 4 of 4)



Uti	•	onstruction eement	Utility Name and Address
Worl	k by Sta	te – State Cost	
Agreement Number		Region	Project Title / Location
State Route	Mileposts From	To	
Estimated Agreemer	nt Amount		
\$			

This Utility Construction Agreement is made and entered into between the State of Washington Department of Transportation, herein (STATE) and the above named UTILITY.

WHEREAS, the STATE is planning the construction or improvement of the State Route as shown above for the identified STATE Project, and in connection therewith, it is necessary to remove and/or relocate and/or construct certain UTILITY facilities (Work), and

WHEREAS, the STATE is responsible for all Work under this Agreement because the UTILITY's facilities are located pursuant to a documented ownership of and/or interest in real property, such as an easement, fee title, or court finding of prescriptive right, which is impacted by the STATE Project, and

WHEREAS, the Work shall be defined as all materials, equipment, labor, contract administration and any other efforts required to perform the relocation, construction, and/or removal of the UTILITY's facilities, and

WHEREAS, it is deemed to be in the best public interest for the STATE to include the Work in the STATE's Project,

NOW, THEREFORE, pursuant to chapter 47.44 RCW and in consideration of the terms, conditions, covenants, and performances contained herein, as well as the attached Exhibits which are incorporated and made a part hereof,

IT IS MUTUALLY AGREED AS FOLLOWS:

1. PLANS, SPECIFICATIONS AND BIDS

- 1.1 Program Guide: Utility Relocation and Accommodation on Federal Aid Highway Projects shall determine and establish the definitions and applicable standards and payments for this Agreement. By this reference this document is adopted and made a part of this Agreement as if fully contained herein.
- 1.2 The STATE, acting on behalf of the UTILITY, agrees to perform the UTILITY facilities Work in accordance with Exhibit A, Special Provisions, and Exhibit C, Plans, where either: (1) UTILITY supplied the Work plans and special provisions to the STATE, or (2) STATE developed the Work plans and special provisions from UTILITY-provided information. The STATE will incorporate the Plans and Special Provisions into the STATE Project in accordance with UTILITY requirements. The UTILITY agrees that it is solely responsible for insuring that all Special Provisions, Plans and UTILITY standards are met and that it has supplied the STATE with all applicable standards, codes, regulations, or any other requirements the UTILITY is obligated to meet, unless otherwise noted.
- 1.3 The UTILITY has reviewed and approved the Work Special Provisions and Plans that will be incorporated into the STATE Project. The STATE will advertise the Work and Project for bids. The STATE will be the UTILITY's representative during the Ad and award period. When requested by the STATE, the UTILITY shall timely assist the STATE in answering bid

DOT Form 224-077 EF Revised 1/2011 Page 1 of 4

Utility Construction Agreement Work by State – State Cost DOT Form 224-077 EF (Page 1 of 4)

questions and resolving any design issues that may arise associated with the Work. All comments and clarifications must go through the STATE. If the UTILITY supplied the Work plans and special provisions, the UTILITY agrees to provide the STATE with any addenda required for the Work during the Ad period, to the Parties' mutual satisfaction.

2. CONSTRUCTION, INSPECTION, AND ACCEPTANCE

- 2.1 The STATE agrees to administer the Work on behalf of the UTILITY.
- 2.2 The UTILITY agrees to disconnect and/or reconnect its facilities as required by the STATE when such disconnection or reconnection is required to be performed by the UTILITY. The Parties agree to define disconnect and/or reconnection requirements, including notification and response in Exhibit A.
- 2.3 Salvage: All materials removed by the STATE shall be reclaimed or disposed of by the STATE and shall become the property of the STATE. If the UTILITY desires to retain such materials and the STATE agrees, the value of salvaged materials will be paid to the STATE in an amount not less than that required by the Program Guide: Utility Relocation and Accommodation on Federal Aid Highway Projects.
- 2.4 The UTILITY may furnish an inspector for the Work. The STATE agrees that it is responsible for all such inspection costs. The UTILITY's inspector shall not directly contact the STATE's contractor. All contact between the UTILITY's inspector and the STATE's contractor shall be through the STATE's representatives. The STATE's Project Construction Engineer may require the removal and/or replacement of the UTILITY's inspector if the inspector interferes with the STATE's Project, STATE's contractor and/or the Work.
- 2.5 The STATE shall promptly notify the UTILITY in writing when the Work is completed.

- 2.8 Upon completion and acceptance of the Work pursuant to Sections 2.6 or 2.7, the UTILITY agrees that it shall be solely responsible for all future ownership, operation and maintenance costs of its facilities, without STATE liability or expense.
- 2.9 The STATE will prepare the final construction documentation in general conformance with the STATE's Construction Manual. The STATE will maintain one set of plans as the official "as-built" set, then make notations in red of all plan revisions typically recorded per standard STATE practice, as directed by the STATE's Construction Manual. Once the UTILITY has accepted the Work per Section 2.6 or 2.7, the STATE upon request by the UTILITY will provide one reproducible set of contract as-builts to the UTILITY, and the UTILITY agrees to pay the cost of reproduction upon receipt of a STATE invoice.

3. PAYMENT

3.1	The STATE agrees that it shall be resp	onsible for the actual direct and	frelated indirect costs, including mobi	lization,
	construction engineering, contract adm	inistration and overhead costs,	associated with the Work. The cost of	f this Work is
	estimated to be	Dollars (\$). An itemized estimate of	STATE-
	responsible costs for Work to be perfor	med by the STATE on behalf of	f the UTILITY is included in Exhibit B,	Cost Estimate

DOT Form 224-077 EF Revised 1/2011 Page 2 of 4

Utility Construction Agreement Work by State – State Cost DOT Form 224-077 EF (Page 2 of 4)

- 3.2 If the UTILITY chooses to have an inspector for the Work, the UTILITY will provide a detailed estimate of such costs to be included in Exhibit B. The UTILITY agrees to provide a detailed invoice to the STATE for UTILITY inspector costs in accordance with the estimate included in Exhibit B, and the STATE agrees to make payment within thirty (30) calendar days of receipt of the invoice.
- 9.3.3 Pursuant to Section 4, if additional Work or a change in the Work is required and UTILITY review is necessary, the UTILITY agrees to provide a detailed invoice to the STATE, and the STATE agrees to make payment for all reasonable costs within thirty (30)calendar days of receipt of the invoice.

4. CHANGE IN WORK

- 4.1 If the STATE determines that additional Work or a change in the Work is required, prior written approval must be secured from the UTILITY; however, where the change is required to mitigate a Project emergency or safety threat to the traveling public, the STATE will direct the change without the UTILITY's prior approval. The STATE will notify the UTILITY of such change as soon as possible thereafter. The UTILITY agrees to respond to all STATE change order requests in writing and within five (5) working days.
- 4.2 The STATE will make available to the UTILITY all change order documentation related to the Work.

5. FRANCHISE OR PERMIT

- 5.1 Upon completion of the Work covered under this Agreement, the UTILITY agrees to prepare, execute and deliver to the STATE a quit claim deed for all existing easements which will be vacated as a result of the relocation of UTILITY facilities.
- 5.2 In exchange for the quit claim deed, the STATE agrees to grant or issue the UTILITY an easement, permit, or franchise, as defined in Exhibit A, for those UTILITY facilities which will remain on or which cross the STATE's right-of-way and for which the UTILITY had an easement, fee title, or court finding of prescriptive right. A legal description of and use conditions for an easement to be granted encumbering STATE right of way shall be included in Exhibit A.

6. RIGHT OF ENTRY

- 6.1 The UTILITY hereby grants to the STATE a right of entry onto all lands in which it has an interest for construction of the Work as defined in Exhibits A and C. Upon completion and acceptance of the Work, this right of entry shall terminate, except as otherwise provided in Section 5.
- 6.2 The UTILITY agrees to arrange for rights of entry upon all privately owned lands upon which the UTILITY has an easement or court finding of a prescriptive right which are necessary to perform the Work. The UTILITY also agrees to obtain all necessary permissions for the STATE to perform the Work on such lands, which may include reasonable use restrictions on those lands. The UTILITY agrees to provide the rights of entry and applicable permissions under this section to the STATE within ______ (______) calendar days of entering into this Agreement. Upon completion of the Work on such lands, the rights of entry and permissions shall terminate.

7. GENERAL PROVISIONS

7.1 Indemnification: To the extent authorized by law, the UTILITY and STATE shall indemnify and hold harmless one another and their employees and/or officers from and shall process and defend at its own expense any and all claims, demands, suits at law or equity, actions, penalties, losses, damages (both to persons and/or property), or costs, of whatsoever kind or nature, brought against the one Party arising out of, in connection with, or incident to the other Party's performance or failure to perform any aspect of this Agreement, provided, however, that if such claims are caused by or result from the concurrent negligence of (a) the UTILITY and (b) the STATE, their respective employees and/or officers, or involves those actions covered by RCW 4.24.115, this indemnity provision shall be valid and enforceable only to the extent of the negligence of the UTILITY or STATE, and provided further, that nothing herein shall require the UTILITY or STATE to hold harmless or defend the other or its employees and/or officers from any claims arising from that Party's sole negligence or that of its employees and/or officers. The terms of this section shall survive the termination of this Agreement.

DOT Form 224-077 EF Revised 1/2011 Page 3 of 4

Utility Construction Agreement Work by State – State Cost

DOT Form 224-077 EF (Page 3 of 4)

	<u>Disputes</u> : If a dispute occurs between the UTILITY and the STATE at any time during the prosecution of the Work, the Parties agree to negotiate at the management level to resolve any issues. Should such negotiations fail to produce a satisfactory resolution, the Parties agree to enter into arbitration and/or mediation before proceeding to any other legal remedy. Each Party shall be responsible for its own fees and costs. The Parties agree to equally share the cost of a mediator or arbiter.								
7.3	Venue: In the event that either Party deems it necessary to institute legal action or proceedings to enforce any right or obligation under this Agreement, the Parties hereto agree that any such action or proceedings shall be brought in the superior court situated in Thurston County, Washington. Each Party shall be responsible for its own attorneys' fees and costs.								
7.4	<u>Termination</u> : In the event funding for the Project or Work is withdrawn, reduced, or limited in any way after the execution date of this Agreement and prior to normal completion, the STATE may terminate the Agreement upon () calendar day notice. In the event of such termination, the STATE and UTILITY shall								
	consult, if necessary, on how the Work shall be brought to a level that is safe for the UTILITY's operation and maintenance. In the event the Work is terminated, the provisions of Sections 2 and 5 shall apply to the Work completed.								
7.5	Amendments: This Agreement may be amended by the mutual agreement of the Parties. Such amendments or modifications shall not be binding unless put in writing and signed by persons authorized to bind each of the Parties.								
7.6	Independent Contractor: Both Parties shall be deemed independent contractors for all purposes, and the employees of each Party and any of its contractors, subcontractors, consultants, and the employees thereof, shall not in any manner be deemed to be the employees of the other Party.								
7.7	Audit and Records: During the progress of the Work and for a period of not less than three (3) years from the termination or completion of this Agreement, the STATE shall maintain the records and accounts pertaining to the Work and shall make them available during normal business hours and as often as necessary, for inspection and audit by the UTILITY and copies of all records, accounts, documents or other data pertaining to the Work will be furnished upon request. The UTILITY shall pay the cost of copies produced. If any litigation, claim or audit is commenced, the records and accounts along with supporting documentation shall be retained until any litigation, claim or audit finding has been resolved even though such litigation, claim or audit continues past the three-year retention period.								
	litigation, claim or audit continues past the three-year retention period.								
7.8	Working Days: Working days for this Agreement are defined as Monday through Friday, excluding Washington State holidays per RCW 1.16.050.								
IN WIT	Working Days: Working days for this Agreement are defined as Monday through Friday, excluding Washington State holidays per RCW 1.16.050. NESS WHEREOF, the Parties hereto have executed this Agreement as of the day and year last written below.								
	Working Days: Working days for this Agreement are defined as Monday through Friday, excluding Washington State holidays per RCW 1.16.050. NESS WHEREOF, the Parties hereto have executed this Agreement as of the day and year last written below.								
IN WIT	Working Days: Working days for this Agreement are defined as Monday through Friday, excluding Washington State holidays per RCW 1.16.050. NESS WHEREOF, the Parties hereto have executed this Agreement as of the day and year last written below. STATE OF WASHINGTON								
IN WIT	Working Days: Working days for this Agreement are defined as Monday through Friday, excluding Washington State holidays per RCW 1.16.050. NESS WHEREOF, the Parties hereto have executed this Agreement as of the day and year last written below. STATE OF WASHINGTON DEPARTMENT OF TRANSPORTATION								
UTILIT By Name	Working Days: Working days for this Agreement are defined as Monday through Friday, excluding Washington State holidays per RCW 1.16.050. NESS WHEREOF, the Parties hereto have executed this Agreement as of the day and year last written below. STATE OF WASHINGTON DEPARTMENT OF TRANSPORTATION By								
UTILIT By Name Title	Working Days: Working days for this Agreement are defined as Monday through Friday, excluding Washington State holidays per RCW 1.16.050. NESS WHEREOF, the Parties hereto have executed this Agreement as of the day and year last written below. STATE OF WASHINGTON DEPARTMENT OF TRANSPORTATION By Name Name								

Utility Construction Agreement Work by State – State Cost DOT Form 224-077 EF (Page 4 of 4)



Utility P			ry Eng	gine	ering	Utility Name and Address
Wo	ork by	State	Utility	Cost		
Agreement Number	r	Region				Project Title / Location
Control Section	State R	oute	Mileposts			
			From	1	Го	
Estimated Agreeme	ent Amou	ınt				Advanced Payment Amount

This Utility Preliminary Engineering Agreement is made and entered into between the State of Washington Department of Transportation, herein (STATE) and the above named UTILITY.

WHEREAS, the STATE is planning the construction or improvement of the State Route as shown above for the identified STATE Project, and in connection therewith, it is necessary to remove and/or relocate or construct certain UTILITY facilities, and

WHEREAS, it is deemed to be in the best public interest for the STATE to develop the preliminary engineering, including the preparation of plans, specifications and cost estimate, herein the "Work," for the removal, relocation and/or construction of the UTILITY's facilities as part of the STATE's Project, and

WHEREAS, the STATE and the UTILITY intend to enter into a Utility Construction Agreement to cover the actual construction, relocation, and/or removal of the UTILITY's facilities, and

WHEREAS, the UTILITY is responsible for (1) the cost of the Work associated with UTILITY facilities located without a documented ownership of and/or interest in real property, such as being located pursuant to a franchise, a permit, or undocumented permission, (2) all betterments, and (3) new facilities,

NOW, THEREFORE, pursuant to RCW 47.01.210 and chapter 47.44 RCW and in consideration of the terms, conditions, covenants, and performances contained herein, as well as the attached Exhibits which are incorporated and made a part hereof,

IT IS MUTUALLY AGREED AS FOLLOWS:

1. PLANS, SPECIFICATIONS AND ESTIMATES

- 1.1 Program Guide: Utility Relocation and Accommodation on Federal Aid Highway Projects shall determine and establish the definitions and applicable standards and payments for this Agreement. By this reference said document is adopted and made a part of this Agreement as if fully contained herein.
- 1.2 Betterment: A betterment is any improvement to the UTILITY's facilities not required by code, regulation, standard industry practice, or any other applicable regulation. If any of the Work constitutes a betterment as defined in the Program Guide: Utility Relocation and Accommodation on Federal Aid Highway Projects, the UTILITY is solely responsible for the preliminary engineering costs of such improvement.
- 1.3 The STATE agrees to perform, at the UTILITY's sole cost and expense, the preliminary engineering, including the preparation of plans, specifications and cost estimate, herein the "Work," for the removal, relocation and/or construction of the UTILITY's facilities as part of the STATE's Project to the UTILITY's specifications and/or requirements. The UTILITY agrees to provide the STATE all applicable standards, industry requirements, regulations, codes, or other pertinent information prior to performing the Work. Exhibit A, Special Provisions, including a Scope of Work, and Exhibit C, Plans, are attached.

DOT Form 224-301 EF 10/09

Page 1 of 4

Utility Preliminary Agreement Work by State – Utility Cost DOT Form 224-301 EF (Page 1 of 4)

1.4	The UTILITY agrees that when the STATE performs the Work and a consultant is designing the STATE Project, the STATE consultant may also be utilized for the purposes of performing the Work, including incorporating the Work into the STATE construction contract.
1.5	The STATE shall provide the Work to the UTILITY for review and approval. The UTILITY agrees to review the Work within () working days and shall: (a) deliver a letter of acceptance to the STATE which shall include a release and waiver of all future claims or demands of any nature resulting from the performance of the Work, or (b) deliver to the STATE written reasons why the Work does not comply with the applicable standards, industry requirements, regulations, codes or other pertinent information supplied by the UTILITY. The UTILITY agrees to work diligently and in good faith with the STATE to resolve any issues so as not to delay advertisement of the STATE Project. If all issues are resolved, the UTILITY agrees to deliver to the STATE a letter of acceptance of the Work which includes a release and waiver of all future claims or demands of any nature resulting from the performance of the Work.
1.6	The UTILITY shall be responsible for all costs it incurs in reviewing the Work.
1.7	The Parties agree that the STATE is under no obligation to the UTILITY to perform the Work, except as agreed to under this Agreement. Therefore, if the inclusion of the UTILITY Work threatens to delay the STATE's Project, the STATE shall have the unilateral authority to delete the UTILITY Work from the STATE Project and terminate this Agreement. The STATE shall immediately notify the UTILITY of such actions. The UTILITY agrees that it will be responsible for costs incurred by the STATE up to the date of termination, and the STATE agrees to provide to the UTILITY all Work-related documents upon final payment by the UTILITY.
	1.8 The UTILITY agrees that should the Work be terminated, it shall continue to be obligated to timely design remove relocate and/or construct its facilities as required by the STATE Project. The UTILITY further agrees that should its actions delay or otherwise damage the STATE Project, it shall be liable for such costs.
2. P	AYMENT
2.1	The UTILITY agrees that it shall be responsible for the actual direct and related indirect costs of the Work to be performed to the STATE. An itemized estimate of UTILITY-responsible costs for Work to be performed by the STATE on behalf of the UTILITY is included in Exhibit B, Cost Estimate, attached.
2.2	The UTILITY agrees to pay the STATE the "Advance Payment Amount" stated above within twenty (20) calendar days after the STATE submits its first partial payment request to the UTILITY. The advance payment represents fifteen (15) percent of the estimate of cost for which the UTILITY is responsible. The advance payment will be carried throughout the life of the Work with final adjustment made in the final invoice.
2.3	The Parties acknowledge and agree that the STATE does not have the legal authority to advance state funds for the UTILITY's Work under this Agreement. Should the UTILITY fail to make payment according to the terms of this Agreement, the STATE shall have the right to terminate this Agreement, charging the UTILITY for all costs up to the date of termination and all non-cancellable items. The STATE agrees to provide to the UTILITY all Work-related documents upon final payment by the UTILITY.
2.4	The UTILITY, in consideration of the faithful performance of the Work to be performed by the STATE, agrees to pay the STATE for the actual direct and related indirect cost of all Work for which the UTILITY is responsible. The STATE shall invoice the UTILITY and provide supporting documentation therefore, and the UTILITY agrees to pay the STATE within thirt (30) calendar days of receipt of an invoice. A partial payment will not constitute agreement as to the appropriateness of any item and that, at the time of final payment, the Parties will resolve any discrepancies.
	3. CHANGE IN WORK OR COST INCREASE
3.1	Increase in Cost: In the event unforeseen conditions require an increase in the cost of the Work for which the UTILITY is responsible, the Exhibit B, Cost Estimate (including sales tax, engineering, and contingencies) by more than

Utility Preliminary Agreement Work by State – Utility Cost DOT Form 224-301 EF (Page 2 of 4)

Page 2 of 4

DOT Form 224-301 EF 10/09

and the di Ag cancel	ange in Project design occurs that will affect the Work, the STATE will inform the UTILITY, in writing, of such change a UTILITY shall respond giving notice of its acceptance or rejection of the change, in writing within (
	4. RIGHT OF ENTRY
docum necess	TILITY agrees to arrange for rights of entry upon all privately owned lands upon which the UTILITY has an easement, ented property interest, or permit that are necessary to perform the Work. The UTILITY also agrees to obtain all eary permissions for the STATE to perform the Work on such lands, which may include reasonable use restrictions see lands. The UTILITY agrees to provide the rights of entry and applicable permissions to the STATE within () calendar days of entering into this Agreement. Upon completion of the Work on such lands, the rights of entry and permissions shall terminate.
ENERA	L PROVISIONS
their er law or o brough perforn neglige RCW 4 or STA other o	hity: To the extent authorized by law, the UTILITY and STATE shall indemnify and hold harmless one another and mployees and/or officers from and shall process and defend at its own expense any and all claims, demands, suits at equity, actions, penalties, losses, damages (both to persons and/or property), or costs, of whatsoever kind or nature, t against the one Party arising out of, in connection with, or incident to the other Party's performance or failure to an any aspect of this Agreement; provided however, that if such claims are caused by or result from the concurrent ence of (a) the UTILITY and (b) the STATE, their employees, and/or officers, or involves those actions covered by 1.24.115, this indemnity provision shall be valid and enforceable only to the extent of the negligence of the UTILITY TE, and provided further, that nothing herein shall require the UTILITY or STATE to hold harmless or defend the r its employees and/or officers from any claims arising from that Party's sole negligence or that of its employees officers. The terms of this section shall survive the termination of this Agreement.
Parties satisfaction	es: If a dispute occurs between the UTILITY and the STATE at any time during the performance of the Work, the agree to negotiate at the management level to resolve any issues. Should such negotiations fail to produce a ctory resolution, the Parties agree to enter into arbitration and/or mediation before proceeding to any other legal process. Each Party shall be responsible for its own fees and costs. The Parties agree to equally share in the cost of a cor or arbiter.
5.3	Venue: In the event that either Party deems it necessary to institute legal action or proceedings to enforce any right or obligation under this Agreement, the Parties hereto agree that any such action or proceedings shall be brought in the superior court situated in Thurston County, Washington. Further, the Parties agree that each shall be responsible for its own attorney fees and costs.
5.4	Termination:
5.4.1	Unless otherwise provided herein, the UTILITY may terminate this Agreement upon thirty (30) calendar days written notice to the STATE. If this Agreement is terminated by the UTILITY prior to the fulfillment of the terms stated herein, the STATE shall be reimbursed for all actual direct and related indirect expenses and costs incurred up to the date of termination associated with the UTILITY Work. Further, the UTILITY acknowledges and agrees that should it terminate this Agreement, such termination shall not relieve the UTILITY from its responsibility to design, remove, relocate and/or construct its facilities so as not to delay or conflict with the STATE's project. The STATE agrees to provide to the UTILITY all Work-related documents upon final payment by the UTILITY.
	and the di Ag cancel UT removed The UT remove

Utility Preliminary Agreement Work by State – Utility Cost DOT Form 224-301 EF (Page 3 of 4)

Page 3 of 4

DOT Form 224-301 EF 10/09

	5.4.2	to the UTILITY. Should the STATE terminate th actual direct and related indirect expenses and UTILITY acknowledges and agrees that should relieve the UTILITY from its responsibility to de-	nay terminate this Agreement, upon thirty (30) days written notice its Agreement, the UTILITY shall reimburse the STATE for all costs incurred by the STATE up to the date of termination. The the STATE terminate this Agreement, such termination shall not sign, remove, relocate and/or construct its facilities so as not to STATE agrees to provide to the UTILITY all Work-related
5.5		, ,	mutual agreement of the Parties. Such amendments or and signed by persons authorized to bind each of the Parties.
5.6	each Pa		ndependent contractors for all purposes, and the employees of insultants, and the employees thereof, shall not in any manner be
5.7	paymer normal Federal upon re records	nt, both Parties shall maintain the records and acc l business hours and as often as necessary, for ins al Government and copies of all records, accounts, equest. The requesting Party shall pay the cost of	for a period of not less than three (3) years from the date of final counts pertaining to the Work and shall make them available during spection and audit by the other Party, State of Washington, and/or documents or other data pertaining to the Work will be furnished copies produced. If any litigation, claim or audit is commenced, the on shall be retained until any litigation, claim or audit finding has continues past the three-year retention period.
5.8	Working 1.16.05	• , • ,	ough Friday, excluding Washington State holidays per RCW
IN WIT	NESS WH	HEREOF, the Parties hereto have executed this A	greement as of the day and year last written below.
UTILIT	Υ		STATE OF WASHINGTON DEPARTMENT OF TRANSPORTATION
Ву			Ву
Name _.			Name
Title _			Title
Date			Date

DOT Form 224-301 EF 10/09

Page 4 of 4

Utility Preliminary Agreement Work by State – Utility Cost DOT Form 224-301 EF (Page 4 of 4)

		Permit/Franchise No		
Applicant - Please print or				
Application is Hereby Made For:	Permit Franchise Franchise Consol Franchise Renew	idation \$300.00	☐ Category 1 \$500.00 ☐ Category 2 \$300.00 ☐ Category 3 \$150.00	
Intended Use of State Right of	Way is to Construct, Ope	erate, and Maintain a:		
				on a portion of
State Route (at/fro	om) MilePost	to Mile Post	in	County,
to begin in the	Section	Township	North: Range	East W.M.
and end in the	Section	Township	North: Range	East W.M.
Applicant (Referred to as Utility)		Applicant Aut	norized Signature	
Address		Print or Type	Name	
City	State Zip Code	Title		
Telephone	_	Dated this	day of	
Applicant Reference (WO) Number	er	Federal Tax II	O Number or Social Security Numbe	r
	Authorization to	Occupy Only If App	proved Below	
The Department hereby grants Provisions, Special Provisions,			to the terms and conditions statence made a part hereof.	ed in the General
Publicity Attacked	For	Department Use On		
Exhibits Attached		Бер	artment Approval	
		Ву:		
		Title:		
		Date:		
		Expira	ation Date:	

Application for Utility Permit or Franchise* DOT Form 224-696 EF (Page 1 of 2)

General Provisions

This Permit or Franchise is issued pursuant to the terms of RCW 47.32, RCW 47.44, and WAC 468-34, and amendments thereto. Renewal of a Franchise must be by application prior to expiration of this Franchise as required by RCW 47.44.020(3).

- 1. A copy of this Permit or Franchise must be on the job site, protected from the elements, at all times during any construction authorized by this Permit or Franchise.
- 2. The Utility agrees to pay the reasonable costs for investigating, handling, and granting the Permit or Franchise, including, but not limited to basic overhead charges and for providing an inspector during construction and/or maintenance of the Utility's facilities. Further, the Utility agrees that it shall be responsible for and pay the Department's direct and indirect costs associated with applicable sections of the Permit or Franchise.
 - (a) The Department will assign a reimbursable account to the Utility as a means of invoicing the Utility for the costs associated with this Permit or Franchise.
 - (b) The Department will invoice the Utility and the Utility agrees to pay the Department within thirty (30) calendar days of receipt of an invoice.
- 3. Upon approval of this Permit or Franchise, the Utility shall diligently proceed with the Work and comply with all General and Special provisions herein. Construction of facilities proposed under this Permit or Franchise shall begin within one (1) year and must be completed within three (3) years from date of Department approval. "Work" under this Permit or Franchise shall mean construction, operation, and maintenance of the Utility's facilities as authorized herein.
- 4. The Utility shall contact the identified Department representative two (2) weeks prior to conducting Work, to determine the location of survey control monuments within the area in which the Utility will be working. In the event any monument or right of way marker will be altered, damaged, or destroyed by the Utility, the Department, prior to Utility Work, will reference or reset the monument or right of way marker. During the Work, upon discovery of a monument or right of way marker, the Utility shall cease Work in that area and immediately notify the Department of the discovery. The Department will coordinate with the Utility to ensure that the monument or right of way marker is recorded or replaced. The Utility agrees to pay all Department costs to perform monument or right of way marker work, as provided in this section, in accordance with section 2.
- 5. In the event any milepost, fence, or guardrail is located within the limits of the Utility's Work and will be disturbed during Utility Work, the Utility agrees to carefully remove these highway facilities prior to Utility Work and reset or replace these highway facilities after the Utility Work, to the Department's sole satisfaction and at the sole cost of the Utility. The Utility agrees that all highway signs and traffic control devices shall not be removed or disturbed during Utility Work.
- 6. The Utility agrees that all Work shall be done to the satisfaction of the Department. All material and workmanship shall conform to the Department's Standard Specifications for Road, Bridge, and Municipal Construction, current edition, and amendments thereto, and shall be subject to Department inspection. All Department inspections and acceptance of state-owned right of way restoration and highway facilities restoration identified in section 5, are solely for the benefit of the Department and not for the benefit of the Utility, the Utility's contractor (if any), or any third party. The Utility agrees that it shall pay all Department inspection costs in accordance with section 2.
- 7. The Utility shall comply with the Manual on Uniform Traffic Control Devices for Streets and Highways (Federal Highway Administration) and the State of Washington modifications thereto (chapter 468-95 WAC) while it performs the Work. If the Department requires, the Utility shall submit a signing and traffic control plan to the Department's representative for approval prior to construction or maintenance Work. No lane closures shall be allowed except as approved by the Department's representative. Approvals may cause revision of Special Provisions of this Permit or Franchise, including hours of operation.
- 8. This Permit or Franchise may not be amended or modified without the Department's prior review and approval. Upon completion of the Work, the Utility shall notify the Department's representative within ten (10) calendar days for the Department's final inspection, and the Utility shall provide the Region Utilities Engineer with detailed as-built drawings within ninety (90) calendar days of Work completion, if the originally approved Permit or Franchise construction plans have been revised during the course of construction.

DOT Form 224-696 EF Revised 03/2012

Page 2

Application for Utility Permit or Franchise*

DOT Form 224-696 EF (Page 2 of 2)

Utility Facility Description DOT Form 224-697 EF

		Permit/Franchise No.		
Applicant - Please p	rint or type all information		•	
Application is Hereby Ma			☐ Category 1 ☐ Category 2 ☐ Category 3	
Intended Use of State F	Right of Way is to Construct, Ope	erate, and Maintain a:		
				on a portion
State Route	(at/from) MilePost	to Mile Post	in	Coun
to begin in the	Section	Township	North: Range	West/East W.M
and end in the	Section	Township	North: Range	West/East W.N
Applicant (Referred to as Address	s Utility)	Applicant Autr	norized Signature	
			Name	
City	State Zip Code	Title Dated this	day of	
Telephone				
Applicant Reference (WC	O) Number	Federal Tax II	D Number or Social Security Nu	ımber
	Authorization to	Occupy Only If App	proved Below	
		ferred to as the "Departr		*
Franchise as applicable attached hereto and by	Department of Transportation ref e) subject to the terms and condit this reference made a part here completed within three years fron For D	itions stated in the General construction facilities	es proposed under this appli	ication shall begin with
Franchise as applicable attached hereto and by one year and must be c	s) subject to the terms and condit this reference made a part here completed within three years from	itions stated in the Gene of: Construction facilitie m date of approval. Department Use Onl	es proposed under this appli	ication shall begin with
Franchise as applicable attached hereto and by one year and must be c	s) subject to the terms and condit this reference made a part here completed within three years from	itions stated in the Gene of: Construction facilitie m date of approval. Department Use Onl	es proposed under this appli	ication shall begin with
Franchise as applicable attached hereto and by one year and must be c	s) subject to the terms and condit this reference made a part here completed within three years from	itions stated in the Gene of: Construction facilities in date of approval. Department Use Onl Department Use Sy:	es proposed under this appli	ication shall begin with
Franchise as applicable attached hereto and by	s) subject to the terms and condit this reference made a part here completed within three years from	itions stated in the Gene of: Construction facilitie n date of approval. Department Use Onl By: Title:	es proposed under this appl	ication shall begin with

Application for Utility Permit or Franchise for United States Government Agencies DOT Form 224-699 EF (Page 1 of 2)

General Provisions Applicable to United States Government Agencies

- 1. This permit/franchise is subject to the applicable provision of WAC 468-34 and amendment there to, except that any provision in this permit/franchise not consistent with Chapter 468-34 WAC shall be controlling.
- 2. No excavation shall be made or obstacle placed within the limits of the State highway in such a manner as to interfere with the travel over said road unless authorized by the Department.
- 3. If the work done under this permit/franchise interferes in any way with the drainage of the state highway, the Utility shall wholly and at its own expense, make such provision as the Department may direct to take care of said drainage.
- 4. On completion of this work, all rubbish and debris shall be immediately removed and the roadway and roadside shall be left neat and presentable and satisfactory to the Department.
- 5. All of the work herein contemplated shall be done to the satisfaction of the Department.
- 6. The Department hereby reserves the right to order the change of location or the removal of any structure or structures authorized by this permit/franchise at any time, said change or removal to be made at the sole expense of the Utility or their successors and assigns. Any changes, reconstruction or relocation by the Utility shall be done in such manner as will cause the least interference with any of the State's work and the State of Washington shall in no wise be held liable for any damage to the Utility by reason of any such work by the State of Washington, its agents or representatives, or by the exercise of any rights by the State upon roads, streets, public places or structures.
- 7. This document shall not be deemed or held to be an exclusive one and shall not prohibit the Department from granting rights of like or other nature or other public or private utilities, nor shall it prevent the Department from using any of its roads, streets, or public places, or affect its right to full supervision and control over all or any part of them, none of which is hereby surrendered.
- 8. The Department may for violation for any of the terms revoke, amend or cancel this permit or any of the provisions hereof after 60 days written notice to the Utility. The Utility shall then remove all facilities from the right of way. Any facilities remaining upon the right of way 30 days after cancellation of this permit shall be removed by the Department at the expense of the Utility.
- 9. The Utility shall maintain at its sole expense the structure or object for which this permit/franchise is granted in a condition satisfactory to the Department.
- 10. The Utility shall be responsible for any loss or damage to property or injury to persons resulting from any acts or omissions in accordance with the provisions of the Federal Tort Claims Act 62 Stat. 982, as amended.
- 11. All installations placed upon the right of way by the Utility shall be and remain the property of the Utility and may be removed any time by the Utility upon prior notification to the Department.
- 12. Whenever it is deemed necessary for the benefit and safety of the traveling public, the Department hereby reserves the right to attach and maintain upon any facility by the Utility under this document any required traffic control devices, such as traffic signals, luminaires, and overhead suspended signs, when the use of such devices or attachments does not interfere with the use for which the facility was constructed. The Department shall bear the cost of attachment and maintenance of such traffic control devices, including the reasonable cost of any extra construction beyond normal; such extra cost to be determined jointly by the Department and the Utility of this document. It is not to be construed that the Department is to share in the normal cost of installation, operation, or maintenance of any of the facilities installed under this document.
- 13. All expenditures to be made by the Utility under the provisions of this permit/franchise shall be subject to appropriations being available for the purpose.
- 14. On or before the termination of this permit/franchise, the Utility will remove all installations and appurtenances from the premises of the Department and restore said premises to the conditions existing at the time of entering upon the same under this permit/franchise, reasonable and ordinary wear and tear and damage by the elements or by circumstances over which the Utility has no control excepted.
- 15. No member of or delegate to Congress, or resident commissioner, shall be admitted to any share or part of this permit/franchise or to any benefit to arise therefrom, but this provision shall not be construed to extend to this contract if made with a corporation for its general benefit.
- 16. No assignment or transfer of this franchise in any manner whatsoever shall be valid nor vest any rights hereby granted until the Department consents thereto and the assignee accepts all terms of this franchise. Attempting to assign this franchise without Department consent shall be cause for cancellation as herein provided.
- 17. The Utility hereby certifies that the facilities described in this document are either (1) in compliance with the Control Zone Guidelines, or (2) any existing Location I or Location II utility objects will be corrected in accordance with Control Zone Guidelines.

DOT Form 224-699 EF Revised 1/2010

Application for Utility Permit or Franchise for United States Government Agencies

DOT Form 224-699 EF (Page 2 of 2)

		gton Sta ment of						pector'				
IDR She		0	Nos.	She	ets	l n			I D-4-			
Contract		SR	NOS.			Da	iy		Date			
Weather	(See Instructio					PM			•			
Prime Co	ontractor	AM			Repr	esentative / Ti						
Α												
Subco i 3.	ntractor or	Lower Tier S	Sub	Appr'd	DBE		R	epresentativ	e / Title			
). <u> </u>												
E. Nork A	ctivity Su	mmary					Des	y Note Made T	- d?			
B							W pe NO Red	ynote on con No - LS Item ill complete p recentage at e TE: Any "No" t quired Backup ttls Document	n. Work aynote o stimate elow will o Sample ation App	is not con comp cutoff. be expla s Taken	omplete letion o	ed. r
em, De tem No.			tion of Wo		ny "NO" is to		in Diary) Ma ocation	tls Source Ap	proved Y/N	Y/N	Y/N	Y/N
			•									
										<u> </u>		
	ctor's Equ	ipment tor's ID (A-E	soo ahoy	a)								
operati	No.	tol 3 lD (A-L	•	uipment - ID	No. and Des	cription		Op	r St	dby [own	ldle
											+	
	ctor's Wor								!			
Operati	ng Contrac	tor's ID (A-E	, see above								nber	
	Laborers	Carpenters	Operators		Total Hours Ironworkers		Flaggers	Electricians	Male	Female		Trnee
	1	1	1	1	1	1	1	1				
	/	/	- /	<i>\</i>	/	/	/	/	-		<u> </u>	
	1 /	 	1	1	 	1 /	 	1				
	1	1	1	1	1	1	1	1				
	Control											
Was Tra	affic Control	Required To	oday?	Yes [No	Was WZTC	according t	o approved T	CP?		Yes	No
	'ideos taken 's On Site H	, _	Yes 🗌	No	Do all Flagg	gers and Spo	tters have c	urrent flaggir	g card?		Yes [□ No
enantor	3 OH SILE F	10013		Inspector								
spector From		l		mopeotor								

Inspector's Daily Report
DOT Form 422-004 EF

Washington State Department of Trans	portation	ins	Inspector's Daily Repor			
	IDR Sheet	of	Sheets			
Contract	Day		Date			
DIARY - Including but not limited to: discussions with contractor, and any), orders given and received,			

Inspector's Daily Report – Diary Page DOT Form 422-004A EF



County Region CS Contract Region Administrator Project Engineer	Region	l 	
Return Postage Guaranteed Washington State Department of Transportatio P.O. Box 47300 Transportation Building Olympia, WA 98504 Construction Project Diary SR Section County Region CS Contract Region Administrator Project Engineer Book from to	Project Engineer		
Transportation Building Olympia, WA 98504 Construction Project Diary SR Section Section County Region CS Contract Region Administrator Project Engineer Book from to		Return Postage G Washington State	Guaranteed
SR		Transportation Bu	
F. A. No.	Cons	truction	Project Diary
County Region CS Contract Region Administrator Project Engineer Book from to			
CS Contract Region Administrator Project Engineer Book from to	SR		
Region Administrator Project Engineer Book from to	SR		
Book from to	SR Section		
	SR	Region	
	SRSection F. A. No County CS	Region Contract	Project Engineer

Construction Project Diary DOT Form 422-014 (Page 1 of 5)

DOT Form 422-014 Revised 03/2007

This Diary

Instructions

- 1. Read Chapter 10-3.6 of the Construction Manual.
- 2. Record all matters of Importance not covered by the routine reports or of routine matters if the circumstances are unusual, conferences with the Contractor or the Contractor's field representative, agreements made, special notes regarding equipment or organization, labor conditions, weather or other causes for delays if of any consequence, and any other maters that have a bearing on the completion of the project.
- 3. Start a new page for every day there is information.
- 4. **Stick to facts.** If an opinion is considered essential to explain project conditions, it **must** be identified as such.
- 5. The author of each day's entry must be identified by placing their signature or initials immediately under the last diary entry. If entries are made by more than one person, each must clearly identify the portions of the record which they have entered.
- 6. Subsequent entries may be made for pertinent information but must be properly identified and dated.

In the event this book is found, return to this address:

Phone No.	
	All entries must be signed or initialed; if more than one person makes entries, each must sign.
	(award date) (date of execution)

(working days)

DOT Form 422-014 Revised 03/2007

Construction Project Diary **DOT Form 422-014** (Page 2 of 5)

F.A. No.	SR No.		Contract No.
M.P. Station	I	M.P. to Station	I
readily accessible. Su the contract), number	uggested items would include	pertinent dates (bid and subcontractors	administration of a contract by being opening, award, and execution date of with telephone numbers, and contracts contract.

Construction Project Diary DOT Form 422-014 (Page 3 of 5)

Weather			Day	Date	9
	Sigr	nature			
DOT Form 422-014 Revised 03/2007	All	entries made by perso ature adjacent to entr	n signed above unless	otherwise ind	icated by other

Construction Project Diary DOT Form 422-014 (Page 4 of 5)

Construction Project Diary DOT Form 422-014 (Page 5 of 5)

Variance Type	Access Type	A	pproval Authority	FHWA
Longitudinal Utility installations				
Interstate median			HQ Utilities	Yes
Within full limited access			HQ Utilities	
Within partial or modified limited access highways		Region		
Medians			HQ Utilities	
Uncased Installations				
Involving tranmitting material that is flammable, corrosive, expansive, energized, or unstable	Interstate		HQ Utilities	
Longitudinal open trench method Involving tranmitting material that is flammable, corrosive, expansive, energized, or unstable	All others	Region		
NOTE: All crossings except for those requiring an Access Break				
Access Breaks				
From property adjacent to freeway right of way				
Interstate			HQ Access & Hearings	Yes
Non-interstate	Limited		HQ Access & Hearings	ASDE
	All others	Region	Ğ	
Site access from freeway ramps or main line		T		
Interstate			HQ Access & Hearings	Yes
Non-interstate	Limited		HQ Access & Hearings	ASDE
	All others	Region	Ğ	
Open cuts of pavement	Interstate		HQ Utilities	Yes
	All others	Region		
Shallow Depth		T		
·	Interstate		HQ Utilities	
	All others	Region		
Scenic Class		T		
Overhead installations scenic Classes C & D		Region		
Overhead installations scenic Classes AX & BX with no				
variances		Region		
Overhead installations scenic Classes A & B			HQ Utilities	
Documents that include control zone object that comply with the 5\15 Rule (See Utility Manual, Chapter 9, Page 27, section 900.16)		Region		
Control Zone Location				
Location I Utility Object Variances		Region		
Location II Utility Object Reclassifications		Region		
Location III Utility Objects above ground installations		Region		
Acceptance Assignment for Franchises				
Within a single Region		Region	HQ Notification	
For which HQ holds a Blanket Surety and the Utility is in		7		
more than one region			HQ Utilities	
Individual Bonds for Permits and Franchises per Utilities		Region		
Manual Chapter 1, Section 110.04 Blanket Bonds for Permits or Franchises		+ -	HO Halition	
		Docina	HQ Utilities	
General Permits		Region		

Authority Matrix



ASSIGNMENT OF ESCROW ACCOUNT

		o the State of Washington all righ	
	in the	branch o	
bank, in the name of demand, collect, and receive said	donosit and to give reco	with and acquittance therefore for	full power and authority to
prescribed above. It is understoo		eipt and acquittance therefore, to branch	
han	k holds the Certificate co	vering said account in its posses	
		n the State of Washington, Depar	
s received. The interest shall be			
		Accepta	
		The undersigned hereby a Assignment of Escrow Acc	ccepts the foregoing
		. •	count, in the amount of
		\$	
Company or Organization			
		Signature	Date
Signature	Date		
		Print Name and Title	
rint Name and Title			
		Name of Financial Institution	
ddress			
		Branch Address	
Sity, State, Zip Code			
		City, State, Zip Code	
otary Public		City, State, Zip Code	
	_, State of Washington o	City, State, Zip Code n, befo	re me the undersigned notary
the County of iblic, appeared the representative	e of the above-named co	n, befo	
the County ofblic, appeared the representative	e of the above-named co	n, befo	
the County of ublic, appeared the representative	e of the above-named co	n, befo	
the County of	e of the above-named co	n, befo	
the County of	e of the above-named co	n, befo	
the County of	e of the above-named co	n, befo	
the County of	e of the above-named co	n, befo	
the County of	e of the above-named co	n, befo	
the County of ublic, appeared the representative vidence of identification to be the grature	e of the above-named co	n, befo	
the County of	e of the above-named co	n, befo	
the County of	e of the above-named co	n, befo	
the County of	e of the above-named co	n, befo empany or organization and prove y presence.	ed to me through satisfactory
the County of	e of the above-named co	n, befo empany or organization and prove y presence.	
the County of	e of the above-named co	n, befo empany or organization and prove y presence.	ed to me through satisfactory
the County of	e of the above-named co	n, befo empany or organization and prove y presence.	ed to me through satisfactory
n the County of	e of the above-named co	n, beformpany or organization and provergence.	ed to me through satisfactory
lotary Public In the County of ublic, appeared the representative vidence of identification to be the gnature In the county of In the county of	e of the above-named co	n, beformpany or organization and provergence.	ed to me through satisfactory
n the County of	e of the above-named co	n, beformpany or organization and provergence. Washington Depa	ed to me through satisfactory
the County of	e of the above-named co	n, beformpany or organization and provergence. Washington Depa	ed to me through satisfactory

Assignment of Escrow Account*

BLANKET CROSSING AGREEMENT

with U.S.B.R.
State contract no. GC-1020-B
USBR contract no. 14-06-100-2193
(Administered by UTILITIES ENGINEER)

UNITED STATES DEPARTMENT OF THE INTERIOR BUREAU OF RECLAMATION

AGREEMENT WITH STATE OF WASHINGTON AS TO CROSSINGS

INDEX

<u>Article</u>	•	Page
No.		No.
1	Preamble	1
2	Acquisition of Land for Project Works	1-2
3	Acquisition of Land for State Highways	2
4	Agreement for Mutual Crossing Facilities Necessary .	2
5	Surfacing by State of Crossings Constructed by the	
	United States	2-3
6	Definitions	3-4
7	Rights of Way Granted to the State	4-5
8	Rights of Way Granted to the United States	5
9	Notice of Exercise of Rights of Way	6-7
10	Cost of Crossings Initiated by State	7-8
11	Cost of Crossings Initiated by the United States	8-10
12	Constructing Crossings by the United States	10-12
13	Constructing Crossings by the State	12-13
14	Abandonment of State Structures	13
15	Abandonment of United States Structures	13-14
16	Title to and Maintenance of Crossing Facilities	14-15
17	United States Does Not Assume Liability	16
18	State Does Not Assume Liability	16
19	Right to Enter on Other's Right of Way	16-17
20	Revocations	17
21	Conditions of Labor	18-20
22	Contingent on Appropriations	20
23	Discrimination Against Employees or Applicants for	
	Employment Prohibited	20-23
24	Domestic Preferences	23-24
25	Officials Not to Benefit	24
26	Covenant Against Contingent Fees	24-25

Blanket Crossing Agreement With USBR Page 1 of 28

Contract No. 14-06-100-2193

UNITED STATES DEPARTMENT OF THE INTERIOR BUREAU OF RECLAMATION

AGREEMENT WITH STATE OF WASHINGTON AS TO CROSSINGS

WITNESSETH, THAT:

2. WHEREAS, the United States is and will be engaged in the construction, reconstruction, operation and maintenance, under the Federal Reclamation Laws, within the State of Washington, of irrigation, drainage, water delivery, and reclamation projects (hereinafter called projects), and the works of the projects include and will include networks

Blanket Crossing Agreement With USBR Page 2 of 28

of waterways and water conduits, telephone, telegraph, and electric transmission lines, and other irrigation and power works, for which the United States has acquired or will acquire lands in fee simple or rights of way of various kinds, or for which it claims rights of way under Section 90.40.050, Revised Code of Washington, the Act of Congress of August 30, 1890 (26 Stat. 391), or other acts of Congress; and

- 3. WHEREAS, the State now has a network of highways adjacent to and within the projects areas and may from time to time relocate or add to these highways, and for these highways it now owns, or may hereafter acquire, lands in fee simple or rights of way of various kinds; and
- 4. WHEREAS, the activities of each party in and adjacent to the projects' areas will require the construction, reconstruction, modification, and operation and maintenance of mutual crossing facilities and the parties wish to avoid the burden and expense of negotiating separate contracts or arranging for and issuing franchises or permits, and to confirm by contract the understandings heretofore had with respect to crossing highway works designated or established by the State as limited access facilities; and
- 5. WHEREAS, the State, in most instances, desires to place on its roads the upper surfacing courses and the wearing surface whenever those are necessary in connection with the crossing of its highways by facilities of the United States under this contract, and it has been mutually

2

Blanket Crossing Agreement With USBR Page 3 of 28

determined to be in the best interests of both parties to have the State perform such work:

NOW THEREFORE, in consideration of the grants and agreements herein contained, the parties hereto grant and agree as follows:

DEFINITIONS

6. The following terms, wherever used in this contract, shall have the following respective meanings:

"Waterway works" shall mean any canal, ditch, lateral, sublateral, drain, spillway, wasteway, siphon, pipeline, or other waterway or water conduit, and any road required in connection with the construction or operation of such works, built or to be built as part of the projects works.

"Transmission line" shall mean any telephone, telegraph, or electric transmission line or other power works, and any road required in connection with the construction or operation of such works, built or to be built as part of the projects' works.

"Project waterway" shall mean any land owned in fee or any right of way, excluding "reserved ways", designated by the United States as the site for any waterway works.

"Transmission way" shall mean any land owned in fee or any right of way, excluding "reserved ways", designated by the United States as the site for any transmission line.

3

Blanket Crossing Agreement With USBR Page 4 of 28

"Reserved way" shall mean any right of way reserved to the United States under Section 90.40.050, Revised Code of Washington, the Act of August 30, 1890 (26 Stat. 391), or other acts of Congress, and which has been or is to be designated for use in the construction, operation and maintenance of project works as permitted by law.

"Highway works" shall mean any highway and appurtenant works built or to be built in connection with the highway system of the State.

"Highway" shall mean any land owned in fee or any right of way designated by the State as the site for its highway works.

"Project Officer" shall mean that employee of the United

States in charge of a Bureau of Reclamation project in which
is located a crossing to be handled pursuant to the provisions
of this agreement.

"Regional Director" shall mean the Regional Director, Region 1, Bureau of Reclamation, or his duly authorized representative.

RIGHTS OF WAY GRANTED TO THE STATE

7. The United States hereby grants to the State, subject to the provisions of this contract, perpetual rights to construct, reconstruct, modify, operate and maintain highway works upon or across any project waterway, transmission way, and reserved way. The rights in each instance shall be effective from the date of the approval of the State's application made under the provisions of Article 9 hereof or provisions

4

Blanket Crossing Agreement With USBR Page 5 of 28

similar thereto in contracts referred to in Article 20 hereof. In any stance where the grant herein made is with respect to land in which the United States has only a right of way or easement, the State will obtain any additional grants or consents from the owners of such other interests in the land as may be necessary to permit full use of the land by the State for its purposes.

RIGHTS OF WAY GRANTED TO THE UNITED STATES

8. The State hereby grants to the United States, subject to the provisions of this contract, perpetual rights to construct, reconstruct, modify, operate and maintain waterway works and transmission lines upon or across any highway, and hereby ratifies and confirms the reservation under and by virtue of the Act of August 30, 1890 (26 Stat. 391), or other acts of Congress, and Section 90.40.050, Revised Code of Washington, of the reserved way across, along, or under any highway on land subject to such reserved way. The rights in each instance shall be effective from the date of the approval of the application of the United States made under the provisions of Article 9 hereof or provisions similar thereto in contracts referred to in Article 20 hereof or from the date of any highway use franchise or permit issued by the State. . In any instance where the grant herein made is with respect to land in which the State has only a right of way or easement, the United States will obtain any additional grants or consents from the owners of such interest in the land as may be necessary to permit full use of the land by the United States for its purposes.

5

Blanket Crossing Agreement With USBR Page 6 of 28

NOTICE OF EXERCISE OF RIGHTS OF WAY

9. The party desiring to exercise the rights granted under Articles 7 and 8 shall notify the other party in writing prior to the beginning of construction. Such notice shall be given immediately before the rights are to be utilized by the construction of a crossing, and, in the case of the United States, the notice shall be given to the Broject Officer, if any, otherwise the Regional Director, and, in the case of the State, to the Director. The notice shall be accompanied by a location map showing the proposed crossing and by plans for the facilities proposed to be constructed. The party receiving the notice shall promptly initiate action, including insofar as the United States is concerned consultation with the irrigation district, if any, operating its waterway works and transmission lines, on approval or disapproval of the proposed crossing, indicating in the latter instance the reasons therefor. The State will not refuse approval of reasonable plans submitted by the United States if such plans provide for a class of construction equal or superior to the standard of construction used by the State itself for similar purposes; and the United States will not refuse approval of reasonable plans submitted by the State, if such plans provide for a class of construction equal or superior to the standard of construction used by the United States for similar purposes. Approval of the plans shall be made by the execution and dating of the location map; approval of the

6

Blanket Crossing Agreement With USBR Page 7 of 28

United States shall be given by the Regional Director; and approval of the State shall be given by the Director.

COST OF CROSSINGS INITIATED BY STATE

- 10. (a) Where the State's exercise of the rights granted under Article 7 has been approved under the provisions of Article 9 hereof, and at the time of that approval, waterway works or transmission lines at the point of crossings are in existence, or are being built by Government forces or are under contract to be built for the United States, the State shall, at its sole expense, construct and install whatever facilities are required and do whatever work is necessary to effect the crossing in accordance with the plans approved under Article 9 hereof. The words "are being built by Government forces", as used herein, shall not be construed to mean that which is confined solely to the clearing of rights of way and/or the building of haul or pioneer roads.
- (b) Where the State's exercise of the rights granted under Article 7 has been approved under the provisions of Article 9 hereof, and at the time of that approval no waterway works or transmission lines are in existence at the point of crossing or are being built or are under contract to be built, the State, when building its highway works at the place of crossing, will (1) provide, at the request of the United States, if the latter has funds available to pay therefor, facilities necessary to accommodate the waterway works or transmission lines to be built later by the United States; or (2) construct, at the

7

Blanket Crossing Agreement With USBR Page 8 of 28

request of the United States, if practicable, its highway works in a manner that will enable the United States, within a reasonable time after the completion thereof, to construct the facilities necessary to accommodate its waterway works or transmission lines without added undue expense or inconvenience on account thereof. The added cost to the State of providing facilities under (1) and (2) of this subarticle will be borne by the United States. In determining these costs, there shall be included all costs of materials and labor directly chargeable to the facilities as approved under subarticle (c) hereof, and in addition an amount equal to ten per cent (10%) of said costs to cover supervision, engineering, inspection, and general overhead. Promptly on the completion of the facilities in any case under (1) and (2) of this subarticle, the State shall submit to the United States an itemized bill of the added cost required to be paid by the United States hereunder. Payment of such cost shall be made promptly after the presentation of such bill.

(c) Whatever facilities are required to be constructed by the State for the United States under this article shall be constructed in accordance with plans and specifications therefor approved by the Regional Director.

COST OF CROSSINGS INITIATED BY UNITED STATES

11. (a) Where the United States' exercise of the rights granted under Article 8 has been approved under the provisions of Article 9 hereof, and at the time of that approval highway works are

8

Blanket Crossing Agreement With USBR Page 9 of 28

in existence or are being built by State forces or are under contract to be built for the State, the United States shall, at its sole expense, construct and install whatever facilities are required and do whatever work is necessary to effect the crossing in accordance with the plans approved under Article 9 hereof. The words "are being built by State forces", as used herein, shall not be construed to mean that which is confined solely to the clearing of rights of way and/or the building of haul or pioneer roads.

(b) Where the United States' exercise of the rights granted under Article 8 has been approved under the provisions of Article 9 hereof, and at the time of that approval no highway works are in existence at the place of crossing or are being built or under contract to be built, the United States, when building its waterway works or transmission lines at the place of crossing, will (1) provide, at the request of the State, if the latter has funds available to pay therefor, facilities necessary to accommodate the highway works to be built later by the State; or (2) construct, at the request of the State, if practicable, its waterway works or transmission lines in a manner that will enable the State, within a reasonable time after the completion thereof, to construct the facilities necessary to accommodate its highway works without added undue expense or inconvenience on account thereof. The added cost to the United States of providing facilities under (1) and (2) of this subarticle will be borne by the State. In determining these costs, there shall

9

Blanket Crossing Agreement With USBR Page 10 of 28

be included all costs of materials and labor directly chargeable to the facilities as approved under Subarticle (c) hereof, and in addition an amount equal to ten per cent (10%) of said costs to cover supervision, engineering, inspection, and general overhead. Promptly on the completion of the facilities in any case under (1) and (2) of this subarticle, the United States shall submit to the State an itemized bill of the added cost required to be paid by the State hereunder. Payment of such cost shall be made promptly after the presentation of such bill.

(c) Whatever facilities are required to be constructed by the United States for the State under this article shall be constructed in accordance with plans and specifications therefor approved by the Director.

CONSTRUCTING CROSSINGS BY UNITED STATES

- 12. (a) The United States, in performing work pursuant to a grant under the provisions of Article 8 of this contract, shall observe the following conditions:
 - (1) Such work shall be conducted in a proper and workman-like manner;
 - (2) Such work shall be conducted so that the highway works will be closed to traffic for as brief a period as possible.

 Upon request of the State, a suitable detour shall be constructed, at the sole cost and expense of the United States, around or over such construction so that traffic may pass freely at all times,

10

Blanket Crossing Agreement With USBR Page 11 of 28

and such detour shall be maintained by the United States at its sole cost and expense; and

- (3) The material removed from the highway shall be replaced or renewed so that, upon completion of the crossing, the highway and highway works will be in as good condition as they were prior to such work by the United States.
- (b) With respect to highway surfacing work which the State desires to perform in connection with the crossing of its highways by facilities of the United States, the State will notify the Project Officer, prior to beginning such work, of its desire to perform the surfacing work. The notice shall specify the work that the State proposes to perform and shall include an itemized estimate of the cost thereof. The Project Officer shall promptly forward the notice with his recommendation to the Regional Director for approval or disapproval of the proposed work in connection with the crossing and the cost estimate therefor. The Regional Director shall indicate in case of disapproval the reasons therefor, and shall notify the representative of the State giving the notice. Upon approval of the work and estimate in behalf of the United States, the State shall furnish, lay, and finish the upper surfacing courses and the wearing surface required in connection with the crossing of its highways by facilities of the United States and shall perform all necessary work in connection therewith. The State, upon completion of the surfacing work, will submit to the United States a record of the actual costs and

11

Blanket Crossing Agreement With USBR Page 12 of 28

expenditures incurred by the State, supported by such information as may be required by the United States, and officers of the United States shall be permitted to check the work records pertaining to any such work and all other books, accounts and records of the State to determine the correctness of the statement. Payment by the United States to the State of the portion of the cost for which the United States is liable under the terms of this subarticle, not to exceed the estimated amount approved in behalf of the United States as hereinbefore provided, shall be made after verification and approval of the cost statement by the Regional Director.

CONSTRUCTING CROSSINGS BY THE STATE

- 13. The State, in performing work pursuant to a grant under the provisions of Article 7 of this contract, shall observe the following conditions:
 - (a) Such work shall be conducted in a proper and workman-like manner.
 - (b) The State shall not in any case or circumstance stop, impede, or interfere with the flow of water in any waterway works, and in the event that the State performs such work during an irrigation season, which for the purpose of this contract shall ordinarily be considered to be from the 15th day of March to the 15th day of October of each year, or while the waterway works are being used for the generation of electric power, or such work is carried into an irrigation season, the State shall provide such temporary ditch,

12

Blanket Crossing Agreement With USBR Page 13 of 28

siphon, or other structure as may be necessary and as directed and as approved by the Project Officer, to assure the continued flow of water in the waterway works along the regular course thereof without waste or loss.

(c) The material removed from the project waterway shall be replaced or renewed so that, upon completion of the work, the project waterway and waterway works will be in as good condition as they were prior to the work by the State.

ABANDONMENT OF STATE STRUCTURES

14. In the event the State abandons any of its highway works over a project waterway, the State shall, at its sole cost and expense, remove the structure or structures constructed by or for it and restore the project waterway to its condition prior to the construction of such structure or structures by or for the State, or do whatever is required by the United States to leave the project waterway in a condition satisfactory to the United States: Provided, however, That any highway works abandoned by the State and turned over to a county or municipality shall be exempt from the provisions of this article, and the United States will deal directly with the county or municipality with respect to such highway works.

ABANDONMENT OF UNITED STATES STRUCTURES

15. In the event the United States abandons any of its waterway works or transmission lines upon or across any highway, the United

13

Blanket Crossing Agreement With USBR Page 14 of 28

States shall, at its sole cost and expense, remove the structure or structures constructed by or for it and restore the highway to its condition prior to the construction of such structure or structures by or for the United States, or do whatever is required by the State to leave the highway in a condition satisfactory to the State.

TITLE TO AND MAINTENANCE OF CROSSING FACILITIES

- 16. (a) Promptly upon the completion of any facilities constructed under the terms of this contract, the party doing the construction shall give written notice to the other party announcing the completion of the facilities and indicating, according to the nature and purpose thereof, which portion or portions of the facilities, hereinafter referred to as structures, shall be deemed to comprise a part of the highway works and which portion or portions shall be deemed a part of the waterway works or transmission lines. The party receiving the notice shall indicate promptly its acceptance of title as set out in the notice or its objections thereto. Such notices shall be issued and accepted on behalf of the United States by the Regional Director, and on behalf of the State by the Director.
- (b) The United States and the State shall replace their respective structures at their own expense with new structures approved by the other party from time to time as the necessity arises, and make such repairs as may be necessary to protect waterway works, transmission

14

Blanket Crossing Agreement With USBR Page 15 of 28

lines, or highway works from damage or interference from said structures. It shall be the duty of the United States and of the State in this regard to maintain their respective structures in such a manner as to be deemed safe and in repair, consistent with customary management practices.

- (c) All work done by the United States or the State in maintaining or replacing their respective structures shall be done in a good workmanlike manner.
- (d) In the event the United States or the State shall fail, refuse, or neglect to maintain their respective structures as in this article provided, the other party may, after thirty (30) days' written notice, replace, reconstruct, repair, or change any of said structures, forming a part of the waterway works, transmission lines, or highway works, in such manner as it shall determine: Provided, however, That in the event of an emergency, one party may, with the written assent of the owning or responsible party, perform necessary maintenance work at the expense of the party who has the obligation to pay therefor; and the party whose structures have been replaced, reconstructed, repaired, or changed shall reimburse the other party for the entire cost and expense thereof within ninety (90) days after submission of a written statement or statements showing in detail the items of expense included in the cost of the same. The party who has to pay the cost may, at its sole cost and expense, make whatever audits are necessary to verify the correctness of such statement or statements.

15

Blanket Crossing Agreement With USBR Page 16 of 28

UNITED STATES DOES NOT ASSUME LIABILITY

17. The United States does not, by reason of this contract, or by reason of any grants made pursuant to Article 7 of this contract, assume any liability for injury or damage to any person or property incident to or arising during and in consequence of (a) the use, occupancy, and enjoyment by the State, pursuant to this contract, of any project waterway, transmission way, or reserved way; or (b) the operation and maintenance of any highway works across any project waterway, transmission way, or reserved way, pursuant to grant under Article 7 of this contract.

STATE DOES NOT ASSUME LIABILITY

18. The State does not, by reason of this contract, or by reason of any grants made pursuant to Article 8 of this contract, assume any liability for injury or damage to any person or property incident to or arising during and in consequence of (a) the use, occupancy, and enjoyment by the United States, pursuant to this contract, of any highway; or (b) the operation and maintenance of any waterway works or transmission lines across any highway pursuant to grant under Article 8 of this contract.

RIGHT TO ENTER ON OTHER'S RIGHT OF WAY

19. The United States and the State, and their respective officers, agents, contractors and employees, shall at any and all times have the right to enter upon the rights of way of the other, granted

16

Blanket Crossing Agreement With USBR Page 17 of 28

as provided herein, for the purpose of doing anything necessary in connection with the construction, replacing, repairing, operation or maintenance of any portion or part of their respective waterway works, transmission lines, or highway works, including all structures and crossings which may be built in pursuance of the provisions of this contract, except that, as regards the State limited access highways or State highways which may, by proper act of State Legislature or by resolution of the Washington State Highway Commission, become limited access highways, the United States and its respective officers, agents, contractors and employees, shall have the right to enter upon the right of way of the State only in accordance with the plan for ingress and egress designed for such limited access highways, which plan shall include reasonable provisions to meet the needs of the United States and its operating districts in connection with the operation and maintenance of its projects.

REVOCATIONS

- 20. The following agreements with respect to crossings between the State and the United States and all supplements thereto are revoked and superseded by this contract:
 - Contract No. 174r-856, dated November 9, 1948,
 covering highway crossings in the Columbia Basin Project,
 Washington;

17

Blanket Crossing Agreement With USBR Page 18 of 28

- Contract No. 174r-1480, dated March 25, 1950, covering highway crossings in the Roza Division of the Yakima Project, Washington.
- Contract No. 14-06-100-45, dated December 4,
 1952, covering highway surfacing at waterway crossings,
 in the Columbia Basin Project, Washington; and
- 4. Contract No. 14-06-100-355, dated January 2, 1954, covering highway crossings in the Kennewick Division of the Yakima Project, Washington.

Provided, however, That any rights, privileges or grants by and between the parties thereto pursuant to the documents revoked and superseded by this article or pursuant to various franchises or permits issued to or in favor of the United States, and which are effective or in force on the date of this contract shall continue in force and effect on terms and conditions as if made under this contract.

CONDITIONS OF LABOR

21. (a) No laborer or mechanic doing any part of the work contemplated by Subarticle 10(b) of this contract on structures constituting a part of the waterway works or transmission lines of the United States, in the employ of the contractor or any subcontractor contracting for any part of said work contemplated, shall be required or

18

Blanket Crossing Agreement With USBR Page 19 of 28

permitted to work more than eight (8) hours in any one (1) calendar day upon such work at the site thereof, except upon the condition that compensation is paid to such laborer or mechanic in accordance with the provisions of this article. The wages of every laborer and mechanic employed by the contractor or any subcontractor engaged in the performance of this contract shall be computed on a basic day rate of eight (8) hours per day, and work in excess of eight (8) hours per day is permitted only upon the condition that every such laborer or mechanic shall be compensated for all hours worked in excess of eight (8) hours per day at not less than one and one-half $(1\frac{1}{2})$ times the basic rate of pay. For each violation of the requirements of this article, a penalty of five dollars (\$5) shall be imposed upon the contractor for each laborer or mechanic for every calendar day in which such employee is required or permitted to labor more than eight (8) hours upon said work without receiving compensation computed in accordance with this article, and all penalties thus imposed shall be withheld for the use and benefit of the Government: Provided, That this stipulation shall be subject in all respects to the exceptions and provisions of UNITED STATES CODE, Title 40, Sections 321, 324, 325, 325a, and 326, relating to hours of labor and compensation for overtime.

(b) All contracts awarded by the State covering work under Subarticle 10(b) of this contract on structures constituting a part of the waterway works or transmission lines of the United States shall

19

Blanket Crossing Agreement With USBR Page 20 of 28

contain the following provision, to wit: The contractor shall not employ any person undergoing sentence of imprisonment at hard labor.

CONTINGENT ON APPROPRIATIONS

22. The expenditure of any money or the performance of any work by the United States or the State, herein provided for, which may require appropriations of money by Congress or the Legislature or the allotment of Federal funds, shall be contingent on such appropriations or allotments being made. The failure of Congress or the Legislature to appropriate funds, or the failure of any allotment of funds, shall not, however, relieve the State or the United States from any obligation theretofore accrued under this agreement, nor give the State or the United States the right to terminate this agreement as to any of its executory features. No liability shall accrue against the United States or the State in case such funds are not so appropriated or allotted.

DISCRIMINATION AGAINST EMPLOYEES OR APPLICANTS FOR EMPLOYMENT PROHIBITED

- 23. In connection with the performance of work under this contract on structures constituting a part of the waterway works or transmission lines of the United States, the State, referred to hereinafter in this article as the contractor, agrees as follows:
- (a) The contractor will not discriminate against any employee or applicant for employment because of race, creed, color, or national origin. The contractor will take affirmative action to ensure that

20

Blanket Crossing Agreement With USBR Page 21 of 28

applicants are employed, and that employees are treated during employment, without regard to their race, creed, color, or national origin. Such action shall include, but not be limited to, the following: employment, upgrading, demotion or transfer; recruitment or recruitment advertising; layoff or termination; rates of pay or other forms of compensation; and selection for training, including apprenticeship. The contractor agrees to post in conspicuous places, available to employees and applicants for employment, notices to be provided by the contracting officer setting forth the provisions of this nondiscrimination clause.

- (b) The contractor will, in all solicitations or advertisements for employees placed by or on behalf of the contractor, state that all qualified applicants will receive consideration for employment without regard to race, creed, color, or national origin.
- (c) The contractor will send to each labor union or representative of workers with which he has a collective bargaining agreement
 or other contract or understanding, a notice, to be provided by the
 agency contracting officer, advising the said labor union or workers'
 representative of the contractor's commitments under this section,
 and shall post copies of the notice in conspicuous places available to
 employees and applicants for employment.
- (d) The contractor will comply with all provisions of Executive Order No. 10925 of March 6, 1961, and of the rules, regulations, and

21

Blanket Crossing Agreement With USBR Page 22 of 28

relevant orders of the President's Committee on Equal Employment Opportunity created thereby.

- (e) The contractor will furnish all information and reports required by Executive Order No. 10925 of March 6, 1961, and by the rules, regulations, and orders of the said Committee, or pursuant thereto, and will permit access to his books, records, and accounts by the contracting agency and the Committee for purposes of investigation to ascertain compliance with such rules, regulations, and orders.
- (f) In the event of the contractor's noncompliance with the nondiscrimination clause of this contract or with any of the said rules, regulations, or orders, this contract may be cancelled in whole or in part and the contractor may be declared ineligible for further government contracts in accordance with procedures authorized in Executive Order No. 10925 of March 6, 1961, and such other sanctions may be imposed and remedies invoked as provided in the said Executive Order or by rule, regulation, or order of the President's Committee on Equal Employment Opportunity, or as otherwise provided by law.
- (g) The contractor will include the provisions of the foregoing paragraphs (a) through (f) in every subcontract or purchase order unless exempted by rules, regulations, or orders of the President's Committee on Equal Employment Opportunity issued pursuant to Section

22

Blanket Crossing Agreement With USBR Page 23 of 28

303 of Executive Order No. 10925 of March 6, 1961, so that such provisions will be binding upon each subcontractor or vendor. The contractor will take such action with respect to any subcontract or purchase order as the contracting agency may direct as a means of enforcing such provisions, including sanctions for noncompliance: Provided, however, That in the event the contractor becomes involved in, or is threatened with, litigation with a subcontractor or vendor as a result of such direction by the contracting agency, the contractor may request the United States to enter into such litigation to protect the interests of the United States, with the understanding that, in the event of noncompliance with the above provisions, this contract may only be cancelled under (f) thereof insofar as it relates to the State's doing work on structures constituting a part of the waterway works and transmission lines of the United States under this contract.

DOMESTIC PREFERENCES

24. In the performance of the work covered by Subarticle 10(b) of this contract on any facility constituting a part of the waterway works or transmission lines of the United States, the State, subcontractors, material men, or suppliers, shall use only such ummanufactured articles, materials, and supplies as have been mined or produced in the United States, and only such manufactured articles, materials, and supplies as have been manufactured in the United States substantially all from articles, materials, or supplies mined, produced, or manufactured,

23

Blanket Crossing Agreement With USBR Page 24 of 28

as the case may be, in the United States. The foregoing provision shall not apply to such articles, materials, or supplies of the class or kind to be used, or such articles, materials, or supplies from which they are manufactured, as are not mined, produced, or manufactured, as the case may be, in the United States in sufficient and reasonably available commercial quantities and of a satisfactory quality, or to such articles, materials, or supplies as may be excepted by the head of the Department under the proviso of Title III, Section 3, of the Act of March 3, 1933, 47 Stat. 1520 (UNITED STATES CODE, Title 41, Section 10b).

OFFICIALS NOT TO BENEFIT

25. No Member of or Delegate to Congress, or Resident Commissioner shall be admitted to any share or part of this contract or to any benefit that may arise herefrom, but this restriction shall not be construed to extend to this contract if made with a corporation or company for its general benefit.

COVENANT AGAINST CONTINGENT FEES

26. The State warrants that no person or agency has been employed or retained to solicit or secure this instrument upon an agreement or understanding for a commission, percentage, brokerage, or contingent fee, excepting bona fide employees or bona fide established commercial agencies maintained by the State for the purpose of securing business. For breach or violation of this warranty, the

24

Blanket Crossing Agreement With USBR Page 25 of 28

United States shall have the right to annul this instrument without liability or in its discretion to require the State to pay the full amount of such omission, percentage, brokerage, or contingent fee.

IN WITNESS WHEREOF, the parties hereto have signed their names the day and year first above written.

THE UNITED STATES OF AMERICA

By: /s/ M. B. Austin

Acting Regional Director

(Title)

STATE OF WASHINGTON

By: /s/ Albert D. Rosellini
Governor

(SEAL)

/s/ W. A. Bugge
State Director of Highways

/s/ Ernest J. Ketcham
Washington State Highway Commission Chairman

Attest:

/s/ Lorenz Goetz Secretary

APPROVED:

/s/ John C. O'Rourke
State Attorney General

25

Blanket Crossing Agreement With USBR Page 26 of 28

STATE OF IDAHO)	
	ss
County of Ada)	
On this 14th	day of, 1961, personally
official of the United S and foregoing instrument free and voluntary act a	B. Austin , to me known to be the tates of America that executed the within and acknowledged said instrument to be the nd deed of said United States, for the uses tioned, and on oath stated that he was author trument.
	REOF, I have hereunto set my hand and affixed and year first above written.
	/s/ John H. Welch
	Notary Public in and for the
	State of Idaho
	Residing at Boise
(SEAL)	My commission expires: 6-10-63
STATE OF WASHINGTON)	
County of Thurston)	88
•	day of May , 1961, personally
Governor of the State of going instrument and ack voluntary act and deed of	washington that executed the within and fore nowledged said instrument to be the free and f said State of Washington, for the uses and ed, and on oath stated that he was authorized of
	•
	REOF, I have hereunto set my hand and affixed
	REOF, I have hereunto set my hand and affixed and year first above written. /s/ V. B. Otis Notary Public in and for the
	REOF, I have hereunto set my hand and affixed and year first above written. /s/ V. B. Otis Notary Public in and for the State of Washington
	REOF, I have hereunto set my hand and affixed and year first above written. /s/ V. B. Otis Notary Public in and for the

Blanket Crossing Agreement With USBR Page 27 of 28

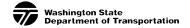
	\bigcirc		
**	STATE OF MASHINGTON)	
	County of Thurston	: ss)	
	On this 24th	day of, 1961, personally	
	appeared before me		
	ways of the State of We within and foregoing in be the free and volunt for the uses and purporthat they were authorize	to me known to be the Chairman e Highway Commission and the Director of High- ashington, respectively, that executed the instrument and acknowledged said instrument to ary act and deed of said State of Washington, ses therein mentioned, and on oath stated zed to execute said instrument. HEREOF, I have hereunto set my hand and affixed	and
		ay and year first above written.	
		/e/ V. B. Otis	
		Notary Public in and for the State of Washington	
		Residing at Olympia	
	(SEAL)	My commission expires: March 9th, 1962	
			4
			T.
c _{max} = 57			

Blanket Crossing Agreement With USBR Page 28 of 28

NOTICE OF COMPLIANCE CATEGORY 4 UTILITY INSTALLATION SAME-SIDE SERVICE CONNECTION

JTILITY			<u>UTILITY'</u>	S CONTRA	CTOR
Compan	ny:		Compan	y:	
Contac	ct:		Contac	ot:	
Phon	e:		Phone	e:	
Се	ell:		Ce	II:	
FA	X:				
OCATIO	ON OF WORK	: State Route	Milep	ost	Right or Left
CONSTR	- RUCTION STA	RT: Date		Time	
	SED CONSTRU				
_	Buried	☐ Aerial			
_	Power	Size:		(15 kv or less	•
П	Telephone	Size:		(25 pair or les	•
	Gas	Size:		(1-1/4" I.D. or	less)
	Gravity Sewer	Size:		(4" I.D. or less	s)
□ F	Forced Sewer	Size:		(2" I.D. or less	s)
□ V	Vater	Size:		(1" I.D. or less	s)
	CATV	Size:		(1/2" O.D. or I	less)
	Fiber Optic Communication	Size:		(Serves 4 or f	ewer residential units)
HIS INST	ALLATION WILL I	NOT INVOLVE OPEN	N-CUTTING THE HIGH	WAY LANES O	R PAVED SHOULDER.
HIS INST	ALLATION WILL (ORIGINATE AT AN A	APPROVED FRANCHIS	ED OR PERMI	TTED FACILITY.
'his instal	lation will confor	n to the requiremen	nts of WAC 468-34-110	and the Utilitie	es Accommodation Policy.
lame			Au	thorized Signa	ature
EXISTIN	G FRANCHISE	E/PERMIT NO.:		Expirati	on Date:
KETCH			 		
	TIOE MAY DE	MAILED OD EA	VED		
THIS NO	THE MAY BE	MAILED OR FA	VED		

Category 4 Notice of Compliance



Utility Permit or Franchise Application

Control Zone Location I and II Variance Request Justification Questionnaire

Permit/Franch		
	ise #:	Date:
SR:	MP Limits:	
Applicant:		
Installation Des	cription:	
in all sections. permit or franch	Unanswered questions or vague, incomplete	nd provide thorough and complete answers e justifications will delay review of your utility es Office must complete Section 4, Regional
SECTION 1 -	REASON FOR VARIANCE REQUEST	(to be completed by applicant)
Check those the	at apply:	
☐ WSDOT ope	erating right of way is not adequate to accor	mmodate utility objects outside Control Zone.
	in or other features, segments of the utility f Zone boundary (include photos, plans, or o	acility do not warrant being located beyond ther information supporting this claim).
SECTION 2 -	VARIANCE JUSTIFICATION (to be con	npleted by applicant)
	ing must be addressed and included with the to be considered:	is Variance Justification Questionnaire for
Reason utili	ity cannot be located as a Location III Object	xt:
2. Is installation impossible?	n outside the Control Zone limits extremely	difficult or Yes No
If yes, expla	ain why:	
If yes, expla	on outside the Control Zone limits unreasona ain why. Provide sufficient information to sup cost comparisons:	<i>,</i> – –
Describe all the current	•	Iternatives considered but rejected in favor of
5. Provide the	following items to substantiate your justifica	ation request:
☐ Photos o	of area of installation.	
☐ Plans ille	ustrating the alternatives considered.	
Roadwa	y cross sections, slope areas, and terrain for way and right of way boundary).	eatures (include dimensioning from the edge o

Control Zone Location I and II Variance Request Justification Questionnaire

Page 1 of 5

61	ECTION 2 CONTROL ZONE CALCIU ATIONS (to be completed by emplicant)
Th W	e utility must complete the following section before the Variance Justification will be considered by SDOT. Complete calculations must be included showing the limits of the Control Zone and the cation of each aboveground utility object within the operating right of way. These calculations must be sed on actual field measurements at each proposed aboveground utility location.
6	The Control Zone Calculations The Control Zone distance varies according to three factors: (1) the posted speed, (2) traffic volumes expressed as Average Daily Traffic (ADT) volumes, and (3) the highway sideslope ratio. Control Zone distance is measured in feet normal or perpendicular to the highway centerline beginning at the edge of the traveled way (fog line) and extending outward from the highway.
á	Introl Zone Criteria The Control Zone distance must be determined using the Control Zone Distance Table (see Figure 1) and/or the following five criteria, depending on conditions in the area of the aboveground utility object. For linear utility installations, the Control Zone distance may vary if any of the three factors (speed, volume, or slope) change. If so, multiple Control Zone distance calculations may be required.
•	Criteria 1: Cut Section With No Ditch or Fill Section The Control Zone Distance is read directly from the Control Zone Distance Table based on the posted speed and ADT. Use the 10H:1V column when no slope is apparent at the aboveground utility object location.
(Criteria 2: Ditch Sections With Foreslopes 4H:1V or Flatter
	 The Control Zone distance is the greater of: The Control Zone distance for a 10H:1V cut section based on speed and ADT. Five feet horizontally beyond the bottom of ditch.
	When a backslope steeper than 3H:1V continues for a horizontal distance of 5 feet beyond the beginning of the backslope, it is not necessary to use the 10H:1V cut slope criteria.
(Criteria 3: Ditch Section With Foreslope 3H:1V or Steeper – Backslope Steeper Than 3H:1V The Control Zone distance is 10 feet horizontally beyond the bottom of ditch.
(Criteria 4: Ditch Sections With Foreslopes 3H:1V or Steeper – Backslopes 3H:1V or Flatter The Control Zone distance is established using the Recovery Area Formula (see Figure 2).
(Criteria 5: Traveled Way
	The Control Zone distance is the distance found in the Control Zone Distance Table (see Figure 1) applied from the edge of the through traffic lane, including passing, truck climbing, weaving, and speed change lanes. Where curb exists, the Control Zone is 10 feet beyond the face of curb for speeds of 35 mph or less. In cities, see the adopted City Control Zone. Also, see the <i>Design Manual</i> for Control Zone determination in restricted urban areas.

Control Zone Location I and II Variance Request Justification Questionnaire Page 2 of 5

Control Zone Distance Table

Posted	Average		Cut S	ection	•	lope)					ection		
Speed (mph)	Daily Traffic			(H						(H			
` ' '		3:1	4:1	5:1	6:1	8:1	10:1	3:1	4:1	5:1	6:1	8:1	10:1
35 mph o	r less – Contro		_	_									
	Under 250	10	10	10	10	10	10	*	13	12	11	11	10
	251-800	11	11	11	11	11	11	*	14	14	13	12	11
40	801-2000	12	12	12	12	12	12	*	16	15	14	13	12
	2001-6000	14	14	14	14	14	14	*	17	17	16	15	14
	Over 6000	15	15	15	15	15	15	*	19	18	17	16	15
	Under 250	11	11	11	11	11	11	*	16	14	13	12	11
	251-800	12	12	13	13	13	13	*	18	16	14	14	13
45	801-2000	13	13	14	14	14	14	*	20	17	16	15	14
	2001-6000	15	15	16	16	16	16	*	22	19	17	17	16
	Over 6000	16	16	17	17	17	17	*	24	21	19	18	17
	Under 250	11	12	13	13	13	13	*	19	16	15	13	13
	251-800	13	14	14	15	15	15	*	22	18	17	15	15
50	801-2000	14	15	16	17	17	17	*	24	20	18	17	17
	2001-6000	16	17	17	18	18	18	*	27	22	20	18	18
	Over 6000	17	18	19	20	20	20	*	29	24	22	20	20
	Under 250	12	14	15	16	16	17	*	25	21	19	17	17
	251-800	14	16	17	18	18	19	*	28	23	21	20	19
55	801-2000	15	17	19	20	20	21	*	31	26	23	22	21
	2001-6000	17	19	21	22	22	23	*	34	29	26	24	23
	Over 6000	18	21	23	24	24	25	*	37	31	28	26	25
	Under 250	13	16	17	18	19	19	*	30	25	23	21	20
	251-800	15	18	20	20	21	22	*	34	28	26	23	23
60	801-2000	17	20	22	22	23	24	*	37	31	28	26	25
	2001-6000	18	22	24	25	26	27	*	41	34	31	29	28
	Over 6000	20	24	26	27	28	29	*	45	37	34	31	30
	Under 250	15	18	19	20	21	21	*	33	27	25	23	22
	251-800	17	20	22	22	24	24	*	38	31	29	26	25
65	801-2000	19	22	24	25	26	27	*	41	34	31	29	28
	2001-6000	20	25	27	27	29	30	*	46	37	35	32	31
	Over 6000	22	27	29	30	31	32	*	50	41	38	34	33
	Under 250	16	19	21	21	23	23	*	36	29	27	25	24
	251-800	18	22	23	24	26	26	*	41	33	31	28	27
70	801-2000	20	24	26	27	28	29	*	45	37	34	31	30
	2001-6000	22	27	29	29	31	32	*	50	40	38	34	33
	Over 6000	24	29	31	32	34	35	*	54	44	41	37	36

*When the fill section slope is steeper than 4H:1V but not steeper than 3H:1V, the Control Zone distance is modified by the Recovery Area Formula and is referred to as the recovery area. The basic philosophy behind the Recovery Area Formula is that a vehicle can traverse these slopes but cannot recover (control steering). Therefore, the horizontal distance of these slopes is added to the Control Zone distance to form the recovery area.

Notes:

- This figure also applies to limited access state highways in cities and median areas on managed access state highways in cities. (See the *Design Manual* for guidance on managed access state highways within incorporated cities.)
- Distances are in feet, from edge of traveled way, which is defined as that portion of the roadway intended
 for the movement of vehicles, exclusive of shoulders and lanes for parking, turning, and storage for
 turning.

Control Zone Distance Table

Control Zone Location I and II Variance Request

Page 3 of 5

Control Zone Location I and II Variance Request Justification Questionnaire Page 3 of 5

Figure 1

Recovery Area Formula

The Recovery Area Formula accounts for variable factors in the area adjacent to the traveled way, including shoulder width, ditch and fill slopes, speed, and traffic volumes. Use the following formula to determine the errant vehicle recovery area as defined in Section 3, Control Zone Calculations.

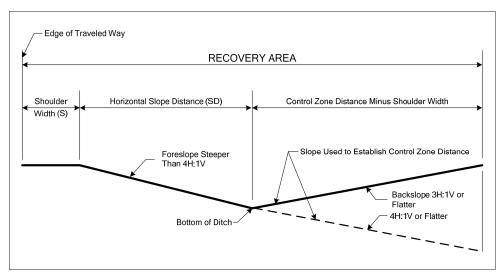
Recovery Area = S+Sd+(CZ-S)

Where:

S = shoulder width

Sd = horizontal slope distance

CZ = Control Zone distance from Control Zone Distance Table (see Figure 1)



Recovery Area Elements
Figure 2

Applicant Certification and Signature

To the best of my knowledge, the information provided herein by me, employees under my supervision, or consultants hired by me is complete and accurate and factually represents all aspects of the proposed utility installation.

Signature	Date
	_
Print name	-
	_
Title	
Control Zone Location I and II Variance Request	Page 4 of 5

Control Zone Location I and II Variance Request Justification Questionnaire Page 4 of 5

	by WSDOT	•
Variance Assessment Were alternative designs or routes considered and presented in	☐ Yes	□ No
the Variance Justification package?		
If no alternatives were included, the Variance Request should be denied. If no alternatives were provided and the request is being considered for approval, clearly document the reasons for not requiring alternative investigations, and maintain documentation in the application file indefinitely.		eation denied eation considered for val
Background		
Is the proposed installation a Franchise Amendment?	☐ Yes	☐ No
If yes, what is the franchise number that authorizes the parent utility?		
Is the parent franchise current (not expired)?	Yes	□ No
If it is not current, has the utility been informed that the franchise will need to be renewed?	☐ Yes	□ No
Administrative Assessment and Coordination		_
Is there a need for a Notice of Filing?	∐ Yes	∐ No
If yes, explain why:		
Will the proposed utility have an adverse effect on the structural integrity, maintenance, appearance, or operation of the highway?	☐ Yes	□ No
Is the proposed installation at a location where WSDOT agrees the proposed embankment materials and installation methods are adequate?	☐ Yes	□ No
Will the utility installation affect design or construction of currently programmed projects?	Yes	□ No
If yes, list the projects and explain the effects of the proposed utility	installation:	
Have appropriate design and construction offices been given an opportunity to review and comment on the proposed installation?	Yes	□ No
If so, what steps will be taken to coordinate the utility installation with	n affected p	rojects:
Region Utility Office Recommendation		
What is the region's recommendation regarding approval of this	Applic	ation Approved
application?		ation Denied
Explain the reason(s) for application approval or denial:		

Control Zone Location I and II Variance Request Justification Questionnaire Page 5 of 5



Utility Permit or Franchise, or General Permit Application

Environmental Impact Checklist

Permit/Franchise #: Date:		
SR: MP Limits:		
Applicant:		
Installation Description:		
INSTRUCTIONS: Please read each question carefully and provide the nall sections. Unanswered questions or vague answers or explanations application. WSDOT staff must complete Section 3, Regional Consideral Information only.) Once all questions are answered, please forward to:	s will delay review	of your
SECTION 1 - CONSTRUCTION IMPACT CHECKLIST (to be com	pleted by applicar	nt)
Will any soil excavation, digging, removal, or disturbance be necess the course of your installation?	ary in	☐ No
Are there any streams or stream crossings, standing bodies of wate storm drainage systems within the work zone?	r, or Yes	□No
Are there any streams or stream crossings, standing bodies of wate storm drainage systems within 200 feet of the work zone?	r, or Yes	☐ No
Are you aware of any wetlands in or near the work zone that may be directly or indirectly impacted by your work?	e 🗌 Yes	☐ No
Is there any removal or clearing of trees, plants, or other vegetative material planned, required, or potentially necessary to complete you proposed work?	☐ Yes	□No
Note: If you answered Yes to ANY of the above questions, a Tempo Control (TESC) Plan, a Stormwater Pollution Prevention Plan (SWP Control Countermeasures (SPCC) Plan may be required before you	P), and/or a Spill I	Prevention
SECTION 2 – DRAINAGE (to be completed by applicant)		
Does the proposed work involve a storm drainage connection, or wo or around a storm drainage system?	ork in Yes	□No
Environmental Impact Checklist		Page 1 of 2

Environmental Impact Checklist Page 1 of 2

Rackground		
Background Is the proposed installation a Franchise Amendment?	☐Yes	□No
If yes, what is the franchise number that authorizes the parent utility?		
Is the parent franchise current (not expired)?	☐ Yes	□ No
If the parent franchise is not current, has the utility been informed that the franchise will need to be renewed?	☐ Yes	□ No
Administrative Assessment and Coordination		
Is there a need for a Notice of Filing?	☐ Yes	□ No
If yes, explain why:		
Will the proposed utility have an adverse effect on the structural integrity, maintenance, appearance, or operation of the highway?	☐ Yes	□ No
Is the proposed installation at a location where WSDOT agrees that the proposed embankment materials and installation methods are adequate?	☐ Yes	□ No
Will the utility installation affect design or construction of currently programmed projects?	Yes	□No
If yes, list the projects and explain the effects of the proposed utility	installation:	
Have appropriate design and construction offices been given an opportunity to review and comment on the proposed installation?	Yes	□ No
If so, what steps will be taken to coordinate the utility installation with	h affected p	projects?
Region Utility Office Recommendation What is the region's recommendation regarding approval of this application?		ation Approved ation Denied
Explain the reason(s) for approval or denial:		

Environmental Impact Checklist Page 2 of 2

Page 1 of 3



Limited Access Encroachment Variance Request

Utility Permit or Franchise Application

Variance Request Justification Questionnaire

		Justinication Questionnaire
Permit/Fr	anchise #:	Date:
SR:	MP Limits:	
Applicant:		
Installatior	n Description:	
III sections ermit or fi Considera	 Unanswered questions or vague, i ranchise application. The WSDOT R tions. (It is attached for your informate 	carefully and provide thorough and complete answers in incomplete justifications will delay review of your utility tegion Utilities Office must complete Section 2, Regional tion only.) AND JUSTIFICATION (to be completed by applicant)
art A –	Conditions, Alternatives, and P	referred Route Selection
		d Access Right of Way ssible to install the proposed utility outside limited access
Identify	ative Routes Considered y all other route and/or installation alt d. Attach a plan or sketch showing a	ternatives considered, and explain why they were all routes considered:
	for Selection of Proposed Route the basis for selection of the chose	te en route and why it is critical to the alignment of the utility:
If cost	Justification is a basis for justification, explain in of tive. Attach a complete, detailed esti	detail what elements make the alternative locations costimate of the costs.

Limited Access Encroachment <u>and Break</u> Justification Questionnaire Page 1 of 3

5.	Utility Maintenance Will utility maintenance be necessary during the life of If yes, explain the nature, frequency, duration, and m including proposed access to the utility, traffic control maintenance operations:	anagement of maintenance operations,
_		
6.	Existing Conditions Provide photographs showing existing conditions at t vegetated areas, slope treatment, guardrail, drainage natural features, and other items that will be impacted.	e facilities, existing utilities, geologic or other
7.	Additional Information Provide additional information in support of this Varia	ince Request:
	ort B – Variance Justification Submittal Require All accommodation applications that include a variance right of way must include:	
-	 This Limited Access Encroachment Variance Rec. Plan showing all alternative routes considered. Engineering plans, profiles, and details for the ch. Roadway cross section of the entire right of way a spacing and at all changes in terrain and topogra travel lanes, turn lanes, shoulders, and widened a proposed utilities. Open trench cross section showing pipe and casi bedding material, backfill material, and existing all depth, and specification. Utility Maintenance Plan (if necessary). Cost estimate (if cost is the reason for rejection of Additional supporting information. 	osen route. at regular intervals (maximum 300-foot phy). Show details relating to width of areas, and location of existing and sing (if applicable), trench width, pipe zone and replacement surfacing material, width, falternatives).
(or consultants hired by me is complete and accurate a utility installation.	
_	Signature	Date
	Print name	
_	Print name Title	
_		Page 2 of 3

Limited Access Encroachment <u>and Break</u> Justification Questionnaire Page 2 of 3

Background			
Is the proposed installation a Franchise Amendment?	☐ Yes	☐ No	
If yes, what is the franchise number that authorizes the parent utility?	_		
Is the parent franchise expired? If yes, process the application using the Franchise Consolidation process.	Yes	☐ No	
Administrative Assessment and Coordination Is there a need for a Notice of Filing?	□Yes	□No	
If yes, explain why:			
Will the proposal have adverse effects on the design, construction, stability, structural integrity, maintenance, appearance, or operation of the limited access facility or its appurtenances due to the proposal?	Yes	□No	
If yes, explain the adverse effects and how their impacts will be miti	igated:		
Will the proposal have negative impacts or potentially adverse effects on traffic and/or pedestrian movements or on the overall operation of the limited access facility that may occur in the future due to the proposed installation?	Yes	□ No	
If yes, explain the negative impacts and how they will be mitigated:			
Will the utility installation affect design or construction of currently programmed projects?	Yes	□ No	
If yes, list the projects and explain the effects of the proposed utility	installation	1:	
Have appropriate design and construction offices been given an opportunity to review and comment on the proposed installation?	Yes	□ No	
If so, what steps will be taken to coordinate utility installation with a	ffected proj	ects?	
Region Utility Office Recommendation			
What is the region's recommendation regarding approval of this application?		ation Approved ation Denied	i
Explain the reason(s) for approval or denial:			

Limited Access Encroachment <u>and Break</u> Justification Questionnaire Page 3 of 3



Utility Permit or Franchise Application

Longitudinal Median Installation Variance Request Justification Questionnaire

Permit/Franchi	se #:	Date:
SR:	MP Limits:	
Applicant:		
Installation Desc	cription:	

INSTRUCTIONS: Please read each question carefully and provide thorough and complete answers in all sections. Unanswered questions or vague, incomplete justifications will delay review of your utility permit or franchise application. The WSDOT Region Utilities Office must complete Section 2, Regional Considerations. (It is attached for your information only.)

SECTION 1 - VARIANCE IDENTIFICATION AND JUSTIFICATION (to be completed by applicant)

Part A - Conditions, Alternatives, and Preferred Route Selection

1. Reason for Installation Within Highway Median

Explain why it is unusually difficult or impossible to install the proposed utility at a location other than within the highway median:

2. Alternative Routes Considered

Identify all other route alternatives considered and explain why they were rejected. Attach a plan or sketch showing all routes considered:

3. Basis for Selection of Proposed Route

Explain the basis for selection of the chosen route and why it is critical to the alignment of the utility:

4. Cost Justification

If cost is a basis for justification, explain in detail what elements make the cost prohibitive and why. Attach a complete, detailed estimate of the costs:

5. Existing Material and Highway Appurtenances

Identify existing embankment material and roadway surfacing material adjacent to the trench and highway facilities (rock-lined ditches, guardrail or barrier, signs, other utilities, and so on) on or near the proposed open cut route:

Longitudinal Median Installation Variance Request

Page 1 of 3

Longitudinal Median Installation Variance Request Justification Questionnaire

Page 1 of 3

v.	Existing Conditions	
	Provide photographs showing existing conditions a potential impacts to vegetated areas, geologic featured adjacent to the open cut route.	
7.	Additional Information Provide additional information in support of this Var	iance Request:
A	art B – Variance Justification Submittal Requi All accommodation applications that include a varian median must include:	
	 Engineering plans, profiles, and details for the cl Roadway cross sections at regular intervals alor Show details relating to width of travel lanes, tur facilities, signing, and location of existing utilities Trench cross section showing pipe and casing (i bedding and material; backfill material; and exist width, depth, and specification. Utility Maintenance Plan (if necessary). 	g the route of the longitudinal installation. n lanes, shoulders, widened areas, drainage . f applicable); trench width; pipe zone
T s	 Cost estimate (if cost is reason for rejection of all Additional supporting information. Additional supporting information. Oplicant Certification and Signature To the best of my knowledge, the information provides supervision, or consultants hired by me is complete as of the proposed utility installation: 	ed herein by me, employees under my
s c	Additional supporting information. pplicant Certification and Signature to the best of my knowledge, the information provides supervision, or consultants hired by me is complete a	ed herein by me, employees under my
S C	 Additional supporting information. Additional supporting information. Applicant Certification and Signature To the best of my knowledge, the information provide supervision, or consultants hired by me is complete as of the proposed utility installation: 	ed herein by me, employees under my and accurate and factually represents all aspects
T S C	Additional supporting information. In policant Certification and Signature To the best of my knowledge, the information provide supervision, or consultants hired by me is complete as of the proposed utility installation: Signature	ed herein by me, employees under my and accurate and factually represents all aspects
T S C	Additional supporting information. In policant Certification and Signature To the best of my knowledge, the information provide supervision, or consultants hired by me is complete as of the proposed utility installation: Signature Print name	ed herein by me, employees under my and accurate and factually represents all aspects

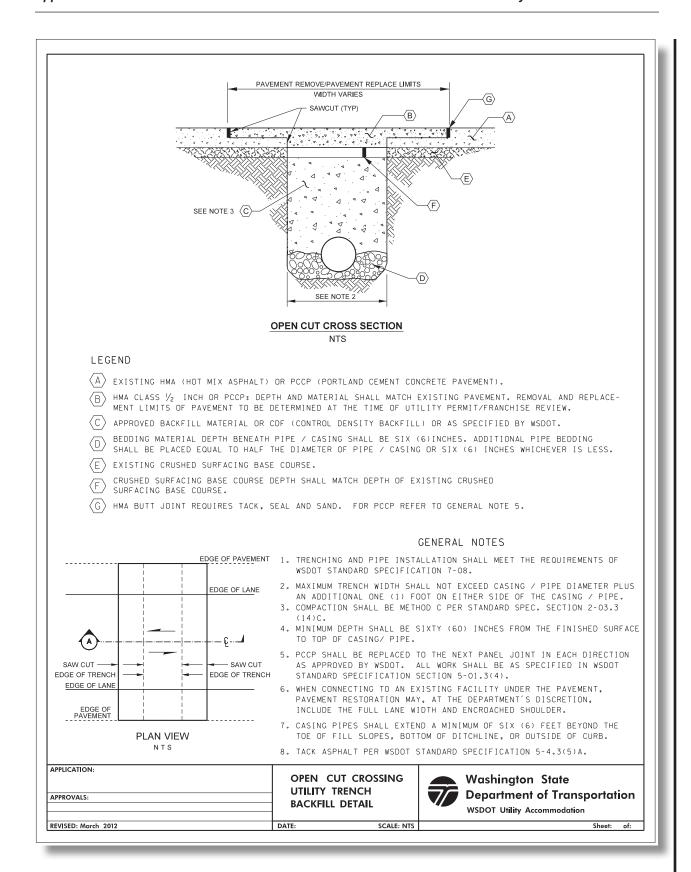
Longitudinal Median Installation Variance Request Justification Questionnaire Page 2 of 3

□Yes	□ No
☐ Yes	□ No
☐ Yes	☐ No
□ V	□ N-
	∐ No
☐ Yes	□ No
e	
y 🗌 Yes	□ No
lity installatior	1:
Yes	□No
	ects?
_	
	ation Approved ation Denied
	Yes Yes Yes Yes Yes Yes Yes Yes

Longitudinal Median Installation Variance Request Justification Questionnaire Page 3 of 3

N	OTICE OF FILING
Franchise Application No	
State Department of Transportation, amendments thereto, an application (short description of facilities) upon a	on, municipality, etc.), has filed with the Washington under the provisions of Chapter 47.44 RCW and for a franchise to construct, operate, and maintain a portion of State Route No, in d) County, Washington, at the following locations:
(Legal description showing be and legal description) thence (easterly, etc.) to a point oppo (ending milepost and legal de	northerly osite approximate
Secretary of Transportation or his/he	is franchise application may be granted by the er designee, with or without hearing, in the absence written inquiries or objections within 14 days after
DATED at (region office location), W	/ashington, this day of (Month), 20
	Regional Administrator

Notice of Filing



Open Cut Crossing Utility Trench Backfill Detail

Date
(applicant's name)
XYZ Telecommunications 1234 W. Utility Lane Seattle, WA 98133-9710
Subject: SR 000 CS 0000 MP xx to MP xy Utility Permit/Franchise Application No Open Cut Pavement Variance Justification Request
Dear (applicant's name):
Thank you for your utility permit/franchise application. Your application to (describe installation) has been determined to be a variance from the Utilities Accommodation Policy, WAC 468-34-190(4). Specifically, you have requested to use a construction method that involves open cutting the existing paved roadway surface.
You must thoroughly justify any request to open cut the existing paved surface by explaining why an open cut construction method is the only reasonable installation alternative available for placement of your utility within the public right of way. Attached for your convenience is an Open Cut Pavement Justification Questionnaire to assist you in complying with this justification requirement.
Please complete the Open Cut Pavement Justification Questionnaire in its entirety. Unanswered questions or vague, incomplete information may cause a delay in the review.
If you need further assistance or have any questions, please call (phone number) or email at (e-mail address).
Sincerely,
Name (upper/lower case) Title
SIGNATORY INITIALS:typist's initials
Enclosure cc: File
Open Cut Pavement Request Letter Page 1 of 1

Open Cut Pavement Request Letter



Utility Permit or Franchise Application

Open Cut Pavement Variance Request Justification Questionnaire

	nit/Franchise	e #:	Date:
SR:		MP Limits:	
Applio	cant:		
Instal	lation Descri	ption:	
in all s permit Consi	sections. Ur t or franchis derations. (nanswered questions or vague, incomple e application. The WSDOT Region Utilit It is attached for your information only.)	and provide thorough and complete answers te justifications will delay review of your utility les Office must complete Section 2, Regional OPOSAL (to be completed by applicant)
Е	xplain why	TOpen Cut Installation it is unusually difficult or impossible to er to install the proposed utility beneath the	nploy subsurface (trenchless) installation pavement structure:
lo	dentify all ot	Routes Considered her route and/or installation alternatives ach a plan or sketch showing all routes c	
Е		telection of Proposed Route hasis for selection of the chosen route an	d why it is critical to the alignment of the
u			

Open Cut Pavement Variance Request Justification Questionnaire Page 1 of 3

Open Cut Pavement Variance Request

Page 1 of 3

5.	Utility Maintenance Will utility maintenance be necessary during the life of this utility? ☐ Yes ☐ No If yes, explain the nature, frequency, duration, and management of maintenance operations, including proposed access to the utility, traffic control methods, and other aspects of maintenance operations:
6.	Existing Surface Material Identify existing surface material of traveled lanes, shoulders and widened areas, embankments, and special construction details (such as rock-lined ditch or slope treatment) at open cut location:
7.	Existing Conditions Provide photographs showing the existing conditions on both sides of highway at location of open cut. Include vegetated areas, geologic features, guardrail, drainage features, or other items that will be impacted by this open cut proposal:
8.	Profile of Proposed Open Cut Installation Provide a roadway cross section showing a profile of the proposed open cut installation across the entire WSDOT right of way at the proposed open cut location. This information should include (1) the location of all existing utilities, (2) the width of traveled lanes, turn lanes, shoulders, and widened areas outside of shoulders, and (3) the angle and depth of the proposed utility installation in relation to the existing roadway surface, ditching and/or embankments. Dimension all information from the centerline of the highway horizontally and depth information from appropriate points vertically.
9.	Proposed Open Cut Trench Cross Section Provide a proposed open cut trench cross section showing pipe and casing ID and OD (if applicable); typical trench construction width; typical pipe zone bedding depth and material; typical trench backfill depth and material; and existing and replacement surfacing depth and material and the width and method of repair of roadway surface.
10.	Additional Information Provide additional information in support of this Variance Request:

Open Cut Pavement Variance Request Justification Questionnaire Page 2 of 3

Background		
Is the proposed installation a Franchise Amendment? If yes, what is the franchise number that authorizes the parent utility?	☐ Yes	□ No
Is the parent franchise expired? If yes, process the application using the Franchise Consolidation process.	Yes	□ No
Administrative Assessment and Coordination Is there a need for a Notice of Filing (WAC 468-34-030)? If yes, explain why:	Yes	□No
Will the proposal have adverse effects on the structural integrity, maintenance, appearance, or operation of the highway? If yes, explain the adverse effects:	Yes	□No
Will the proposal have negative impacts or potentially adverse effects on traffic and/or pedestrian movements or on the overall operation of the limited access facility that may occur in the future due to the proposed installation?	Yes	□No
If yes, explain the adverse effects:		
Will the utility installation affect design or construction of currently programmed projects?	☐ Yes	□No
If yes, list the projects and explain the effects of the utility installation	on:	
	T projects id	entified above and are
What is the schedule of the proposed utility installation and WSDO there potential conflicts?		
	Yes	□ No
there potential conflicts? Have appropriate design and construction offices been given an	_	_
there potential conflicts? Have appropriate design and construction offices been given an opportunity to review and comment on the proposed installation? If so, what steps will be taken to coordinate utility installation with a	_	_
there potential conflicts? Have appropriate design and construction offices been given an opportunity to review and comment on the proposed installation? If so, what steps will be taken to coordinate utility installation with a	— affected proje	ects?
there potential conflicts? Have appropriate design and construction offices been given an opportunity to review and comment on the proposed installation? If so, what steps will be taken to coordinate utility installation with a *Region Utility Office Recommendation* What is the region's recommendation regarding approval of this	— affected proje	ects?
there potential conflicts? Have appropriate design and construction offices been given an opportunity to review and comment on the proposed installation? If so, what steps will be taken to coordinate utility installation with a *Region Utility Office Recommendation* What is the region's recommendation regarding approval of this application?	— affected proje	ects?

Open Cut Pavement Variance Request Justification Questionnaire Page 3 of 3 After recording return document to:

State of Washington Department of Transportation Real Estate Services Office P O Box 47338 Olympia WA 98504-7338

Document Title: Quitclaim Deed
Reference Number of Related Document: { }
Grantor(s): { }
Grantee(s): State of Washington, Department of Transportation
Legal Description: { }
Additional Legal Description is on Page(s) { } of Document.
Assessor's Tax Parcel Number(s): { }

QUITCLAIM DEED

State Route { }

The Grantor, { utility company name }, { type of entity }, for and in consideration of TERMS SET FORTH IN UTILITY AGREEMENT NO. UT _____, hereby conveys and quitclaims to the **State of Washington, Department of Transportation**, the following described real property, and any after acquired interest therein, situated in { } County, State of Washington, under the imminent threat of the Grantee's exercise of its right of Eminent Domain:

For legal description and additional conditions, see Exhibit A attached hereto and made a part hereof.

It is understood and agreed that delivery of this deed is hereby tendered and that the terms and obligations hereof shall not become binding upon the State of Washington

RES-306 Revised 09/05 Page { page } of { numpages } pages Parcel No. { }

Quitclaim Deed Page 1 of 4

After recording return document to:

State of Washington Department of Transportation Real Estate Services Office P O Box 47338 Olympia WA 98504-7338

Document Title: Quitclaim Deed
Reference Number of Related Document: { }
Grantor(s): { }
Grantee(s): State of Washington, Department of Transportation
Legal Description: { }
Additional Legal Description is on Page(s) { } of Document.
Assessor's Tax Parcel Number(s): { }

QUITCLAIM DEED

State Route { }

The Grantor, { utility company name }, { type of entity }, for and in consideration of TERMS SET FORTH IN UTILITY AGREEMENT NO. UT _____, hereby conveys and quitclaims to the **State of Washington, Department of Transportation**, the following described real property, and any after acquired interest therein, situated in { } County, State of Washington, under the imminent threat of the Grantee's exercise of its right of Eminent Domain:

For legal description and additional conditions, see Exhibit A attached hereto and made a part hereof.

It is understood and agreed that delivery of this deed is hereby tendered and that the terms and obligations hereof shall not become binding upon the State of Washington

RES-306 FA No. F-{ }() Project No. { } Page { page } of { numpages } pages Parcel No. { }

Quitclaim Deed Page 2 of 4

	QUITCLAIM DEED				
	QUII OMINITE DIME				
				C XXI - 1 to - 4 - 0	
	unless and until accepted and a Department of Transportation, by	pproved ne v the Direct	or of Real Estate Services.	or washington,	
		•			
	Date:	{vear	}		
	Date,	, (your			
	{ utility company }				
	t unity company f				
	Den				
	By:{ { officer } }		<u>-</u>		
	Its: { name }		_		
	By:				
	By: { officer }		-		
	Its:				
	{ name }		-		
			Accepted and Approved		
i			STATE OF WASHINGTON, Department of Transportation		
			T		
			Ву:		
		è	Gerald L. Gallinger		
			Director, Real Estate Ser	vices	
			Date:	<u></u>	
	RES-306 Page	{ page } of	numpages } pages Parcel	No. { }	

Quitclaim Deed Page 3 of 4

After recording return document to:

State of Washington Department of Transportation Real Estate Services Office P O Box 47338 Olympia WA 98504-7338

Document Title: Quitclaim Deed
Reference Number of Related Document: { }
Grantor(s): { }
Grantee(s): State of Washington, Department of Transportation
Legal Description: { }
Additional Legal Description is on Page(s) { } of Document.
Assessor's Tax Parcel Number(s): { }

QUITCLAIM DEED

State Route { }

The Grantor, { utility company name }, { type of entity }, for and in consideration of TERMS SET FORTH IN UTILITY AGREEMENT NO. UT _____, hereby conveys and quitclaims to the **State of Washington**, **Department of Transportation**, the following described real property, and any after acquired interest therein, situated in { } County, State of Washington, under the imminent threat of the Grantee's exercise of its right of Eminent Domain:

For legal description and additional conditions, see Exhibit A attached hereto and made a part hereof.

It is understood and agreed that delivery of this deed is hereby tendered and that the terms and obligations hereof shall not become binding upon the State of Washington

FA No. F-{ } ()

RES-306

Revised 09/05

Page { page } of { numpages } pages

Parcel No. { }

Quitclaim Deed Page 4 of 4



Utility Permit or Franchise Application

Roadway Prism Open Trench Variance Request Justification Questionnaire

Permit/Franchis	se #:	Date:
SR:	MP Limits:	
Applicant:		
Installation Descri	ription:	

INSTRUCTIONS: Please read each question carefully and provide thorough and complete answers in <u>all sections</u>. Unanswered questions or vague, incomplete justifications will delay review of your utility permit or franchise application. The WSDOT Region Utilities Office must complete Section 2, *Regional Considerations*. (It is attached for your information only.)

SECTION 1 – VARIANCE IDENTIFICATION AND JUSTIFICATION (to be completed by applicant)

Part A – Conditions, Alternatives, and Preferred Route Selection

- Reason for Use of Open Trench Installation Method at or Along the Chosen Route
 Explain why it is unusually difficult or impossible to install the proposed utility using trenchless construction methods in lieu of open trenching the roadway prism outside the pavement structure:
- 2. Alternative Routes Considered

Identify all other route and/or installation alternatives considered, and explain why they were rejected. Attach a plan or sketch showing all routes considered:

3. Basis for Selection of Proposed Route

Explain the basis for selection of the chosen route and why it is critical to the alignment of the utility:

4. Cost Justification

If cost is a basis for justification, explain in detail what elements make the alternative locations cost-prohibitive. Attach a complete, detailed estimate of the costs:

5. Existing Material and Roadside Appurtenances

Identify existing embankment material and roadway surfacing material adjacent to the trench and highway facilities (such as rock-lined ditches, slope treatment, drainage facilities, vehicular barriers, signs, guideposts, mileposts, or other utilities) on or near the proposed open cut route:

Roadway Prism Open Trench Variance Request

Page 1 of 3

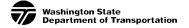
Roadway Prism Open Trench Variance Request Justification Questionnaire Page 1 of 3

6. Existing Conditions	
	g conditions at the location and in the vicinity along the
proposed route. Include anticipated of	or potential impacts to vegetated areas, geologic features, items adjacent to the open cut route:
7. Utility Maintenance	
Will utility maintenance be necessary	,
	duration, and management of maintenance operations, ity, traffic control methods, and other aspects of
Additional Information Provide additional information in supplementary	port of this Variance Request:
Part B – Variance Justification Sub	omittal Requirements clude a variance proposal to use open trench construction
methods within the roadway prism mus	
	n Variance Request Justification Questionnaire.
Plan showing all alternative routes Figure arises and de-	
 Engineering plans, profiles, and de Roadway cross section of the entire 	re right of way if open cut is normal to centerline; or at
regular intervals if a longitudinal or	pen cut. Show details relating to width of travel lanes, turn
	eas, and location of existing and proposed utilities.
	g pipe and casing (if applicable), trench width, pipe zone and existing and replacement material, width, depth, and
specification.	
Utility Maintenance Plan (if necessCost estimate (if cost is reason for	
 Additional supporting information. 	rejection of alternatives).
Applicant Certification and Signatu	
	mation provided herein by me, employees under my e is complete and accurate and factually represents all aspects
Signature	Date
Print name	
Title	

Roadway Prism Open Trench Variance Request Justification Questionnaire Page 2 of 3

Background	
Is the proposed installation a Franchise Amendment?	☐ Yes ☐ No
If yes, what is the franchise number that authorizes the parent utility?	
Is the parent franchise expired? If yes, process the application using the Franchise Consolidation process.	☐ Yes ☐ No
Administrative Assessment and Coordination	
Is there a need for a hearing (WAC 468-34-030)?	☐ Yes ☐ No
If yes, explain why:	
Will the proposed utility have impacts or adverse effects on the	☐ Yes ☐ No
design, construction, safety, stability, structural integrity, maintenance, appearance, or operation of the highway?	
If yes, explain the impacts or adverse effects:	
Is the proposed installation at a location where WSDOT agrees	☐ Yes ☐ No
the proposed embankment materials and installation methods are adequate?	
Will the proposal have negative impacts or potentially adverse	☐ Yes ☐ No
effects on traffic and/or pedestrian movements or on the overall operation of the limited access facility that may occur in the future due to the proposed installation?	е
If yes, explain the negative impacts and how they will be mitigated	d:
Will the utility installation affect design or construction of	☐ Yes ☐ No
currently programmed projects?	
If yes, list the projects and explain the effects of the proposed util	lity installation:
Have appropriate design and construction offices been given an opportunity to review and comment on the proposed installation?	☐ Yes ☐ No
If so, what steps will be taken to coordinate utility installation with	affected projects:
Region Utility Office Recommendation	
What is the region's recommendation regarding approval of this application:	☐ Application Approved ☐ Application Denied
Explain the reason(s) for approval or denial:	

Roadway Prism Open Trench Variance Request Justification Questionnaire Page 3 of 3



Utility Permit or Franchise Application

Scenic Classification Variance Request Justification Questionnaire

	ough and complete answers in all sections. tions will delay review of your utility permit or
ant: ation Description: RUCTIONS: As defined in WAC 468-34-330, a B are considered a variance from WSDOT policitions contrary to this policy require reasonable read each question carefully and provide thorewered questions or vague, incomplete justificates application. Questions requiring further claritached to this questionnaire. The WSDOT Regi	aerial facilities along highways in Scenic Classes cy and must be installed underground. Proposed and acceptable justification for doing so. ough and complete answers in all sections. tions will delay review of your utility permit or
RUCTIONS: As defined in WAC 468-34-330, as B are considered a variance from WSDOT policitions contrary to this policy require reasonable read each question carefully and provide thorewered questions or vague, incomplete justificates application. Questions requiring further claritached to this questionnaire. The WSDOT Regi	aerial facilities along highways in Scenic Classes cy and must be installed underground. Proposed and acceptable justification for doing so. ough and complete answers in all sections. tions will delay review of your utility permit or
RUCTIONS: As defined in WAC 468-34-330, as B are considered a variance from WSDOT policitions contrary to this policy require reasonable read each question carefully and provide thorewered questions or vague, incomplete justificates application. Questions requiring further claricached to this questionnaire. The WSDOT Regi	cy and must be installed underground. Proposed and acceptable justification for doing so. ough and complete answers in all sections. tions will delay review of your utility permit or
B are considered a variance from WSDOT polinations contrary to this policy require reasonable read each question carefully and provide thorowered questions or vague, incomplete justifications application. Questions requiring further claricached to this questionnaire. The WSDOT Regions	cy and must be installed underground. Proposed and acceptable justification for doing so. ough and complete answers in all sections. tions will delay review of your utility permit or
se application. Questions requiring further claritached to this questionnaire. The WSDOT Regi	
ial considerations. (It is attached for your information	ion Utilities Office must complete Section 2,
ION 1 – JUSTIFICATION OF VARIANCE I	PROPOSAL (to be completed by applicant)
riance Request Description ease explain the nature of your Variance Reque	est and why the installation is a variance:
along the location of the proposed installation. I	ons and scenic vistas on both sides of highway at Include any vegetated areas, wetlands, geologic ms that may be considered valuable to the scenic
ecial Exceptions Consideration	
' ' ' ' ' ' ' ' ' ' ' ' ' ' ' ' ' ' ' '	lines in excess of 35 Kv?
e alternative routes or locations available for insity?	stallation of the proposed
o, please explain why no alternative routes are er evidence to support this claim:	e available. Provide aerial photographs, mapping, or
i o e ii o	riance Request Description ase explain the nature of your Variance Request sting Right of Way Conditions vide photographs showing the existing conditions tures, guardrail, drainage features, or other ite lity of this section of highway. Recial Exceptions Consideration Res the proposed utility installation have power as, explain the special design features that will react of the proposed facility (if approved): alternative routes or locations available for installation have power ty? Do, please explain why no alternative routes are

Scenic Classification Variance Request Justification Questionnaire Page 1 of 3

If alternative routes are available, describe for the proposed facility (alternative routes			
Explain why these alternative routes were	not selected:		
Is this facility proposed to be installed upo facilities within Class A or B?	on existing utility poles or other	☐ Yes	□ No
Are the alternative locations visually more	undesirable?	☐Yes	□No
If yes, please explain. Support your explain		e and other	documentation:
Is undergrounding the proposed utility tech	hnically feasible?	Yes	□ No
If no, please explain. Support your claim v your research:	with geotechnical reports or simila	ar evidence	obtained during
Will the cost of undergrounding adversely	affect utility consumer rates?	☐ Yes	□ No
If yes, please explain. Provide detailed ca		your claim:	_
Will the cost of undergrounding have an a economics of the utility?	dverse affect on the long-term	☐ Yes	□ No
If yes, please explain. Provide detailed da	ata supporting your claim:		
A Additional Information			
 Additional Information Provide additional information in support or 	of this Variance Request:		

Scenic Classification Variance Request Justification Questionnaire Page 2 of 3

Packground			
Background Is the utility proposing to use existing utility poles as part of this installation?	☐ Yes	□No	
If yes, who is the owner of the poles?			
Are the existing poles properly franchised or permitted?	Yes	□No	
If yes, what is the permit/franchise number that permits the poles?	,		
If a franchise, has it been renewed at least once?	☐ Yes	□No	
If the franchise has not been renewed, is it expired? If renewed, in what year is the current renewal due to expire?	Yes	□ No	
Has the utility been informed that the franchise will need to be undergrounded at the next renewal? If no, explain why not:	☐ Yes	□No	
Administrative Assessment and Coordination Is there a need for a Notice of Filing? If yes, explain why:	☐ Yes	□No	
Will the proposal have any adverse effects on the structural integrity, maintenance, appearance, or operation of the highway? If yes, explain adverse effects:	Yes	□ No	
Will the utility installation affect design or construction of currently programmed projects?		□ No	
If yes, list the projects and explain the effects of the proposed utili	ty installation	1:	
Have appropriate design and construction offices been given an opportunity to review and comment on the proposed installation?	☐ Yes	□No	
If so, what steps will be taken to coordinate utility installation with	affected proj	ects:	
Region Utility Office Recommendation	☐ A	ation Angressed	
What is the region's recommendation regarding approval of this application?		ation Approved ation Denied	
Explain the reason(s) for approval or denial:			

Scenic Classification Variance Requsest Justification Questionnaire Page 3 of 3



Utility Permit or Franchise Application

Shallow Depth Installation Variance Request Justification Questionnaire

rovide thorough and complete answers in fications will delay review of your utility office must complete Section 2, Regional FIFICATION (to be completed by applicant) the Selection the proposed utility at the minimum dered, and explain why they were dered. The proposed utility at the minimum dered, and explain why they were dered. The proposed utility at the minimum dered, and explain why they were dered. The proposed utility at the minimum dered, and explain why they were dered. The proposed utility at the minimum dered, and explain why they were dered.
fications will delay review of your utility office must complete Section 2, Regional FIFICATION (to be completed by applicant) the Selection the proposed utility at the minimum dered, and explain why they were lered. The serious transfer of the utility: ments make the alternative locations coststs.
fications will delay review of your utility office must complete Section 2, Regional FIFICATION (to be completed by applicant) the Selection the proposed utility at the minimum dered, and explain why they were lered. The serious transfer of the utility: ments make the alternative locations coststs.
fications will delay review of your utility office must complete Section 2, Regional FIFICATION (to be completed by applicant) the Selection the proposed utility at the minimum dered, and explain why they were lered. The serious transfer of the utility: ments make the alternative locations coststs.
idered, and explain why they were lered. y it is critical to the alignment of the utility: ments make the alternative locations coststs.
idered, and explain why they were lered. y it is critical to the alignment of the utility: ments make the alternative locations coststs.
y it is critical to the alignment of the utility: ments make the alternative locations coststs. roadway surfacing material above the has rock-lined ditches, vehicular barriers,
nents make the alternative locations cost- sts. roadway surfacing material above the h as rock-lined ditches, vehicular barriers,
roadway surfacing material above the h as rock-lined ditches, vehicular barriers,
roadway surfacing material above the h as rock-lined ditches, vehicular barriers,
h as rock-lined ditches, vehicular barriers,
h as rock-lined ditches, vehicular barriers,

Shallow Depth Installation Variance Request Justification Questionnaire Page 1 of 3

6. Existing Conditions	
	ng conditions along the proposed route. Include any anticipated eas, geologic features, guardrail, drainage features, or other route.
7. Additional Information Provide additional information in sup	pport of this Variance Request:
Part B – Variance Justification Su	bmittal Requirements include a variance proposal to use open cut construction
methods must include the following:	include a variance proposal to use open cut construction
 This Shallow Depth Installation V Plan showing all alternative route 	ariance Request Justification Questionnaire.
 Engineering plans, profiles, and c 	letails for the chosen route.
	ng protective measures installation and construction. ire right of way where the shallow installation is normal to
centerline, or at regular intervals	if a longitudinal installation. Show details relating to width of
travel lanes, turn lanes, shoulders utilities.	s, and widened areas, and location of existing and proposed
Utility Maintenance Plan (if necesCost estimate (if cost is the reaso	3,
Additional supporting information.	
	•
Annlicant Certification and Signat	
To the best of my knowledge, the info	ture promation provided herein by me, employees under my
To the best of my knowledge, the info supervision, or consultants hired by r	ure
To the best of my knowledge, the info	ture promation provided herein by me, employees under my
To the best of my knowledge, the info supervision, or consultants hired by r of the proposed utility installation.	ture promation provided herein by me, employees under my
To the best of my knowledge, the info supervision, or consultants hired by r	brure commation provided herein by me, employees under my me is complete and accurate and factually represents all aspects
To the best of my knowledge, the info supervision, or consultants hired by r of the proposed utility installation.	brure commation provided herein by me, employees under my me is complete and accurate and factually represents all aspects
To the best of my knowledge, the info supervision, or consultants hired by r of the proposed utility installation.	brure commation provided herein by me, employees under my me is complete and accurate and factually represents all aspects
To the best of my knowledge, the info supervision, or consultants hired by r of the proposed utility installation. Signature Print name	brure commation provided herein by me, employees under my me is complete and accurate and factually represents all aspects
supervision, or consultants hired by r of the proposed utility installation. Signature Print name	brure commation provided herein by me, employees under my me is complete and accurate and factually represents all aspects
To the best of my knowledge, the info supervision, or consultants hired by r of the proposed utility installation. Signature Print name	brure commation provided herein by me, employees under my me is complete and accurate and factually represents all aspects
To the best of my knowledge, the info supervision, or consultants hired by r of the proposed utility installation. Signature Print name	brure commation provided herein by me, employees under my me is complete and accurate and factually represents all aspects
To the best of my knowledge, the info supervision, or consultants hired by r of the proposed utility installation. Signature Print name	brure commation provided herein by me, employees under my me is complete and accurate and factually represents all aspects
To the best of my knowledge, the info supervision, or consultants hired by r of the proposed utility installation. Signature Print name	brure commation provided herein by me, employees under my me is complete and accurate and factually represents all aspects
To the best of my knowledge, the info supervision, or consultants hired by r of the proposed utility installation. Signature Print name	brure commation provided herein by me, employees under my me is complete and accurate and factually represents all aspects
To the best of my knowledge, the info supervision, or consultants hired by r of the proposed utility installation. Signature Print name	brure commation provided herein by me, employees under my me is complete and accurate and factually represents all aspects

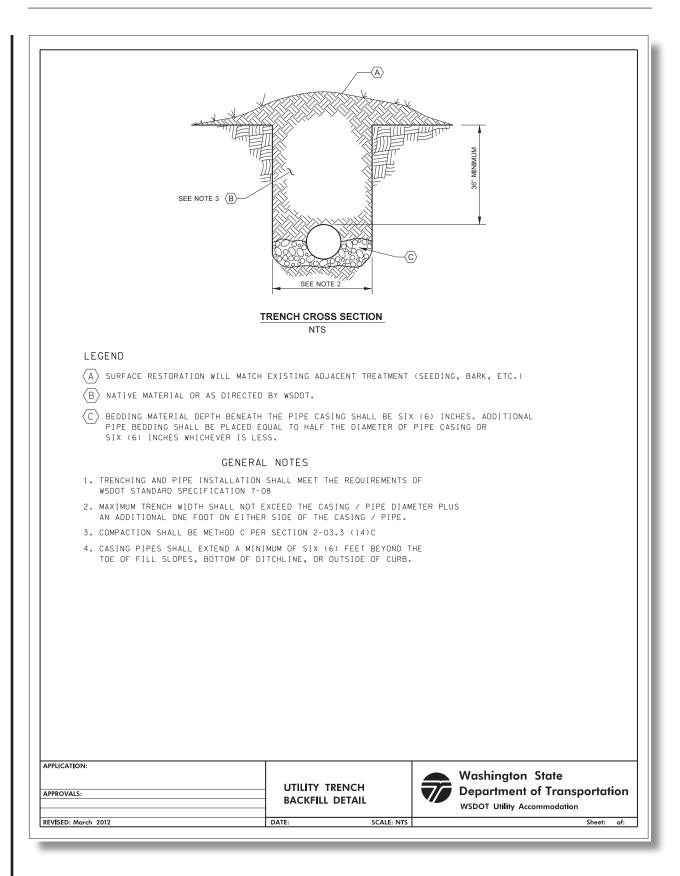
Shallow Depth Installation Variance Request Justification Questionnaire Page 2 of 3

SECTION 2 – REGIONAL CONSIDERATIONS (to be completed	by Weber	. /
Background		
Is the proposed installation a Franchise Amendment?	Yes	∐ No
If yes, what is the franchise number that authorizes the parent utility?		
Is the parent franchise expired?	Yes	☐ No
If yes, process the application using the Franchise Consolidation p	rocess.	
Administrative Assessment and Coordination		
Is there a need for a Notice of Filing?	☐ Yes	☐ No
If yes, explain why:		
Will the proposed utility have an adverse effect on the safety,	☐ Yes	□ No
structural integrity, maintenance, appearance, or operation of the highway?		
Is the proposed installation at a location where WSDOT agrees the proposed embankment materials and installation methods are adequate?	☐ Yes	□ No
Will the utility installation affect design or construction of currently programmed projects?	Yes	□ No
If yes, list the projects and explain the effects of the proposed utility	/ installation	n:
Have appropriate design and construction offices been given an opportunity to review and comment on the proposed installation?	Yes	□ No
If so, what steps will be taken to coordinate utility installation with a	ffected proj	ects?
Region Utility Office Recommendation		
What is the region's recommendation regarding approval of this application?		ation Approved ation Denied
Explain the reason(s) for approval or denial:		

Shallow Depth Installation Variance Request Justification Questionnaire Page 3 of 3

MP			RECTION	LOC II							
MP to MP			T CORF	LOCI	VAR						
SHEET:			PLANNED OBJECT CORRECTION	Alternate	Measure						
	ر cation	lidation	PLANN	Reloc.	UIST.						
E	structior ity Relo	. Conso	SNOI	FOC	=						
structi	Recons t – Util	ewal or	CULAT	CZ ti	Uist.						
ECORD New Utility Construction	Existing Utility Reconstruction WSDOT Project – Utility Relocation	Franchise Renewal or Consolidation	CZ CALCULATIONS	Cond.	O						
UTILITY OBJECT RELOCATION RECORD New Utility	Existinç WSDO	Franch		e Edge	Object						
Z Z				rom Lane	Rdsd.						
SA SA			FIELD MEASUREMENTS	Φ	Shid.						
YELO YELO			MEASUR		ground						
<u>်</u>			IELD N	Fill Slopes	Side Ground						
באם 					Васк						
<u>}</u>				Cut Slopes	Fore						
			ATA	N / W							
			ROADWAY DATA	ADT							
			ROAD	Posted							
			NOI	Owned/							
ECTS:			ORMAT	Type 0							
OBJE		 No	T INF	Lt.							
ABOVEGROUND OBJECTS: Utility Name: Date:		Franchise/Permit No.:	EXISTING OBJECT INFORMATION	Object	Number						
ABOVEGRO Utility Name: Date:	SR: County:	-ranchis	EXISTI	Location	Ī						

Utility Object Relocation Record



Utility Trench Backfill Detail