

NOTES

STEEL PIPE

SIGN POST

- Dimensions for the parts used to assemble the base connections are intentionally not shown. Base connections are patented, manufactured products that are in compliance with NCHRP 350 crash test criteria. The base connection details are only shown on this plan to illustrate how the parts are assembled.
- 2. For Steel Sign Support Foundation, see Standard Plan G-25.10.
- 3. For "H1" refer to the Sign Specification Sheet in the Contract.
- 4. Mounting brackets with steel straps shall be the stainless steel one bolt, flared leg bracket and 3/4" wide, 0.030" thick strap "Band-it" products or an approved equal.



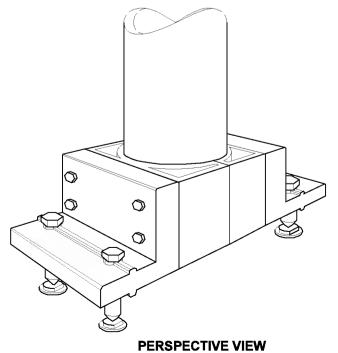
EXPLODED VIEW


BRACKET (TYP.)


COUPLING

ANCHOR

FERRULE (TYP.)







STEEL SIGN SUPPORT TYPE AP INSTALLATION DETAILS STANDARD PLAN G-24.10-00

SHEET 1 OF 1 SHEET



STATE DESIGN ENGINEER

Washington State Department of Transportation

