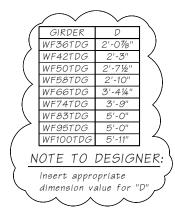
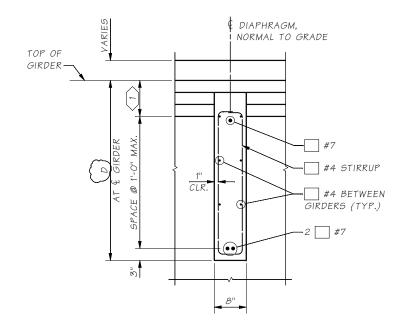


ELEVATION PARTIAL DEPTH INTERMEDIATE DIAPHRAGM

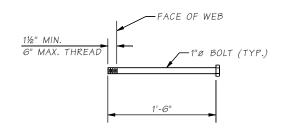
DIMENSIONS ARE ALONG DIAPHRAGM











ANCHOR DETAIL ASTM A-307

NOTE TO DESIGNER:

Full depth intermediate diaphragms are required for:

- 1-5 bridges

- Other bridges crossing over roads of ADT>50,000

DIAPHRAGM NOTES:

- 1. GIRDERS SHALL BE HELD RIGIDLY IN PLACE WHEN DIAPHRAGMS ARE PLACED.
- 2. IT MAY BE NECESSARY TO THREAD REINFORCING BARS THROUGH HOLES IN GIRDERS PRIOR TO PLACING EXTERIOR GIRDERS.
- 3. CUT/RELEASE GIRDER TEMPORARY STRANDS BEFORE CASTING DIAPHRAGM. SEE TEMPORARY STRAND CUTTING SEQUENCE.
- 4. LONGITUDINAL DIMENSIONS ARE NORMAL TO & DIAPHRAGM.
- 5. FOR CONCRETE PLACEMENT PROCEDURE SEE "SUPERSTRUCTURE CONSTRUCTION SEQUENCE" SHEET.

NOTES:

1 9" AT € GIRDER

E	Bridge Design Engr.	M:\STANDARDS\Girders\WFTDG\WFTDG PARTIAL INTERMEDIATE DIAPHRAGM.MAN								
⊒	Supervisor			Π		REGION NO.	STATE	FED. AID PROJ. NO.	SHEET NO.	TOTAL SHEETS
Ξ.	Designed By									
	Checked By					10	WASH.			
SR	Detailed By					TOPA	IUMBER			
	Bridge Projects Engr.					JOBI	IUMBER			
	Prelim. Plan By									
	Architect/Specialist	DATE	REVISION	BY	APP'D					

BRIDGE AND STRUCTURES OFFICE



SHEET NO. **STANDARD** PRESTRESSED CONCRETE GIRDERS WF THIN DECK GIRDER

PARTIAL DEPTH INTERMED. DIAPHRAGM

Fri Jul 10 11:55:06 2020